W MINER ST

2000

(Cont'd)

W MINULA OT 2000 (OOTH U)
BRYAN HARRY E PIEMME & BRYAN INCORPORATED ENGINEERING & SURV
BRYAN, HARRY E PIEMME & BRYAN INCORPORATED
BPOE 1980
ELKS LODGE
FABRIC COUNTRY & NEEDLEWORKS
CHOCOLATES & S MORE
OCCUPANT UNKNOWN,
GEPPERT, DAVE C
ALEX PADILLA BAIL BONDS
COLLECTION SERVICES OF SISIYOU COUNTY
CREDIT BUREAU OF SISKIYOU COUNTY
WILTON, LUCINDA L
YREKA CITY OF POLICE DEPARTMENT
GOOD, E
CUTTING EDGE BEAUTY & TANNING SALON
DEBBIE HUSTON CUTTING EDGE SALON
FIOCK, L M
KRAKER, NATHAN R
NEUFELD, DONNA M
OCCUPANT UNKNOWN,
OCCUPANT UNKNOWN, OCCUPANT UNKNOWN,
·
STEWART, MALCOLM D OCCUPANT UNKNOWN,
·
OCCUPANT UNKNOWN, STOCKHOFF, ROSE
DICK, HARTMAN
OCCUPANT UNKNOWN,
OCCUPANT UNKNOWN,
WHEELER DARYL L DDS DNTST
OCCUPANT UNKNOWN,
BAKER DENTAL LABORATORY
BAKER, ABRAHAM W
OCCUPANT UNKNOWN,
GOINES, PAULA B
MONTGOMERY, JAMES M
TYRER, VERNA B
OCCUPANT UNKNOWN,
MEEK, DONA
JOHNSON, SCOTT
OCCUPANT UNKNOWN,
OCCUPANT UNKNOWN,
JOHNSON, AL
KIMBALL, CRAIG J
SKINNER, EARL H
OCCUPANT UNKNOWN,
MCGEHEE, CHARLES E
VISNOVITS, STEVEN J
OCCUPANT UNKNOWN,
WILSON, ED
·····

W MINER ST 2000 (Cont'd)

662	OCCUPANT UNKNOWN,

NORTH ST 1995

307	MCCOLLOM, SCOTT W	
222	SANTIAGO, K	
322	JOHNSTON, ELMER	
324	KELLOGG, DOROTHY D MOSER, AMBER	
326	•	
328	OCCUPANT UNKNOWNN JOHNSTON, ELMER F	
330 332	MCCONNELL, MIKE	
334	TORPIN, RALPH	
336	OCCUPANT UNKNOWNN	
338	OCCUPANT UNKNOWNN	
340	MCCONNELL, MIKE	
400	MALLOY, MAXINE	
412	KASTER, ROBERT F	
427	HUYNH, MUOI	
429	TAKIKAWA, HARVEY	
500	OCCUPANT UNKNOWNN	
503	HARMS, ANNA	
504	OCCUPANT UNKNOWNN	
507	MEAMBER, FRED J JR	
508	OCCUPANT UNKNOWNN	
605	SALZLER, FRANK	
609	TAYLOR, ROY	
615	CHUCKS TV REPAIR	
	LECLAIR, CHARLES	
618	SORRELS, SELMA E	
619	OCCUPANT UNKNOWNN	
625	OCCUPANT UNKNOWNN	
626	MCNEES, JAMES	
628	UYU, Z	
637	OCCUPANT UNKNOWNN	
638	GRIBKOFF, OLIVE	
639	OCCUPANT UNKNOWNN	
642	WILCOX, ARDITH	
643	GRIFFITH, RONALD E	
650	AKINS, CARL C	
655	NYSTROM, ELEANOR	
657	TEAGUE, N	
659	KENDRIX, DONNA	

Target Street **Cross Street**

Source EDR Digital Archive

W MINER ST 1995

107	IOOF HALL	
113	GOLD CONNECTION	
117	CHAMBER OF COMMERCE	
_	GRANDMAS PARLOR	
202	H & R BLOCK INC	
204	OHLUNDS OFFICE SUPPLY	
208	YREKA FLOWER & GIFT SHOP	
209	CLIFFS TROPHIES	
210	MINGS RESTUARANT & LOUNGE	
215	CHRISTIAN SCIENCE READING ROOM	
216	DANCE N THINGS	
217	RAYS PHOTO CTR	
219	LALOS MEXICAN RESTAURANT	
223	TRANS BOOKS CO	
229	SCAR	
231	PATCH WORKS	
300	COOLEY & POLLARD	
200	LARRY G BACON	
308	PALACE BARBER SHOP	
311	TYRERS HALLMARK	
312	KOZY KORNER HAIR STYLING	
317	GOLD NUGGET PRINTING CO	
319	MINER STREET DELI BLACKS APPLIANCES	
320		
321	DONS SPORTING GOODS	
322 325	YREKA CAFE DEAN, SARAH	
323	JR & CO	
	SISKIYOU VISITORS BUREAU	
327	HANDS DOWN	
321	SISKIYOU JEWELERS	
328	MINER STREET BAKERY	
329	PIEMME & BRYAN INC	
332	BPOE 1980	
333	CRAFTY COLLECTIBLES	
555	OCCUPANT UNKNOWNN	
400	HOSPICE SHOP	
402	OCCUPANT UNKNOWNN	
404	COLLECTION SERVICES SISKIYOU	
	CREDIT BUREAU SISKIYOU COUNTY	
	PRO TAX	
	US INTERNAL REVENUE SVC	
412	OCCUPANT UNKNOWNN	
	YREKA POLICE DEPT	
413	OCCUPANT UNKNOWNN	
422	NEUFELD, DONNA M	
423	MARKES, JAMIE	
424	BERRY, DOVIE	
426	OCCUPANT UNKNOWNN	
428	BLEY, ERIN	
-		

W MINER ST 1995 (Cont'd)

429	TRUJILLO, ANDY	
430	OCCUPANT UNKNOWNN	
431	ROPER, S P	
432	DICK, HARTMAN	
434	OCCUPANT UNKNOWNN	
436	BALDINO, JOSEPH	
438	OCCUPANT UNKNOWNN	
444	DARYL L WHEELER DDS	
	WHEELER, DARYL	
544	BAKER DENTAL LAB	
547	KIVELA, KENNETH	
551	DONAHOO, JAMES	
556	TYRER, VERNA B	
600	KLEAVER, M L	
610	JOHNSON, SCOTT	
624	OCCUPANT UNKNOWNN	
630	OCCUPANT UNKNOWNN	
632	NOVACK, SID	
636	OCCUPANT UNKNOWNN	
640	SKINNER, EARL H	
644	OCCUPANT UNKNOWNN	
648	CULP, ORLYN L	
649	OCCUPANT UNKNOWNN	
650	OCCUPANT UNKNOWNN	
654	OCCUPANT UNKNOWNN	
658	JEFFERSON, ELTON E	
660	WILSON, ED	
662	OCCUPANT UNKNOWNN	

NORTH ST 1992

307	DUTRA, SCOTT J
	ZEDIKER, TREVOR
320	ARTZ, ARDIS K
	ROHRER, BRICE
324	KELLOGG, DOROTHY D
326	HOOD, E K
330	JOHNSTON, ELMER F
332	FRASER, R L
412	KASTER, ROBERT F
427	HUYNH, MUOI
500	HENRY, CHARLES
503	HARMS, ANNA
505	CLARK, DARIN
	GRAVENKAMP, DAVID
507	MEAMBER, FRED J JR
609	TAYLOR, ROY
615	ALCOHOLICS ANONYMS
	CHUCK'S TV REPAIR
	LECLAIR, CHARLES
618	SORRELS, SELMA E
619	PERE, ETIENNE
626	MCNEES, JAMES
628	EAKIN, GARY
	MILLER, E K
	SIMS, MATT
638	GRIBKOFF, OLIVE
642	WILCOX, ARDITH
650	AKINS, CARL C
655	NYSTROM, NORVE
657	THORNHILL, ROBERT
659	OCONNELL, SEAN L

W MINER ST 1992

107	I O O F HALL	
112	PRO-TAX	
113	GOLD CONNECTION THE	
117	CHAMBER OF COMMERCE	
	GRANDMAS PARLOR	
	YREKA CHAMBER COMRC	
202	H & R BLOCK	
	SCANNELL JAMES	
	SCANNELL, JAMES	
204	OHLUNDS OFC SUPPLY	
208	YREKA FLOWER SHOP	
210	MING'S RESTRNT&LNGE	
211	BODY IMAGES	
215	CHRISTIAN SCNCE REA	
216	DANCE-N-THINGS	
217	RAY'S PHOTO CENTER	
219	LALO'S MEXICN RESTR	
221	AMARAL THOMAS M	
	AMARAL, THOMAS M	
	E A P INFORMTN SYSM	
223	BOOK STORE THE	
	TRANS BOOKS COMPANY	
225	BENSON TRVL EMPORUM	
	NEW HORIZON ADVNTRS	
	NORTHERN CALIFORNIA	
	NORTHERN CENTER	
231	NINE STITCHES	
	PATCH-WORKS THE	
300	COOLEY & POLLARD	
306	DIET CENTER	
308	PALACE BARBER SHOP	
311	TYRER' STATIONERY	
312	KOZY KORNER HAIR	
314	FLOWER GALLERY THE	
315	CAL-NOR CABLEVIEW	
316	ALTA'S ANTIQUE BOUT	
317	GOLD NUGGET PRINT	
	YREKA GOLD NGGT CO	
319	MINER STREET DELI	
320	BLACK'S APPLIANCES	
321	DONS SPORTING GOODS	
322	YREKA BAKERY CAFE	
325	WOMENS ECONOMIC INC	
327	SISKIYOU JEWELERS	
328	MINER STREET BAKERY	
329	BRYAN HARRY E	
	PIEMME & BRYAN INC	
	PIEMME OSCAR J	
332	B P O E 1980	
	ELKS LODGE	

W MINER ST 1992 (Cont'd)

333	CRAFTY COLLECTABLES
	FABRIC COUNTRY
400	HOSPICE SHOP THE
404	CREDIT BUREAU SISKI
	SISKIYOU COMPUTER
	US INTERNAL REVENUE
412	CITY POLICE DEPT
418	SISKIYOU HEALTHCARE
419	YREKA COMMUNITY TV
422	NEUFELD, D M
427	KENSLEY, GRACE
	SCHAFER, RICK
428	BLEY, ERIN
430	ROSTON, ROBERT
431	ROPER, S P
544	WHEELER DARYL L DDS
546	BARKLOW, RUTH A
556	TYRER, VERNA
600	KLEAVER, M L
610	JOHNSON, SCOTT
632	NOVACK, SID
636	WATERS, EMILY S
640	SKINNER, EARL H
648	WALLICK, JOHN
658	JEFFERSON, ELTON E
660	WILSON, ED
662	MILLER, SHIRLEY J
667	WARRICK, JIM
704	BARNES, GREGORY
705	NELSON, JOSEPH M
710	BROWN, ADELLE M
725	HUNT, WILLIAM
736	WHIPPLE, KENNETH E
737	LEWIS, BYRON M
738	CROWE, GLEN R SR

Attachment H
Phase II ESA



PREPARED FOR:

SISKIYOU COUNTY ECONOMIC DEVELOPMENT COUNCIL 1512 SOUTH OREGON STREET YREKA, CALIFORNIA 96097

AND

CITY OF YREKA 701 4TH STREET YREKA, CALIFORNIA 96097

PREPARED BY:

GEOCON CONSULTANTS, INC. 3160 GOLD VALLEY DRIVE, SUITE 800 RANCHO CORDOVA, CALIFORNIA 95742







GEOCON PROJECT NO. S1894-07-05A

JUNE 2022



GEOTECHNICAL . ENVIRONMENTAL . MATERIAL



Project No. S1894-07-05A June 7, 2022

Alia Roca-Lezra Program Manager Siskiyou County Economic Development Council 1512 S. Oregon Street Yreka, California 96097

Subject: PHASE II ENVIRONMENTAL SITE ASSESSMENT REPORT

YREKA CARNEGIE LIBRARY 412 WEST MINER STREET YREKA, CALIFORNIA

Ms. Roca-Lezra:

In accordance with our Statement of Work S1894-07-05AP April 8, 2021 and revised October 7, 2021, and Master Services Agreement between Geocon Consultants, Inc. (Geocon) and the Siskiyou County Economic Development Council (SCEDC, the Client) dated January 9, 2020, we have performed a Phase II Environmental Site Assessment (ESA) of the property at 412 West Miner Street (the Site) in Yreka, California. We prepared this Phase II ESA Report for the SCEDC on behalf of the City of Yreka (the City) to further assess recognized environmental conditions and environmental concerns identified by our Phase I ESA of the Site as described in our report dated March 11, 2021.

We performed the work in general accordance with our final *Sampling and Analysis Plan* dated December 4, 2020 and approved by the United States Environmental Protection Agency on (December 3, 2020). The purpose of the Phase II ESA was to assess the potential presence of contaminants of concern in site soil and groundwater (if encountered) associated with an abandoned in place underground storage tank as well as asbestos-containing materials and lead-containing paint (combined "hazardous materials") in the onsite structure, and if present, to determine if they pose a threat to human health or the environment. The enclosed report describes the methods used to assess soil and groundwater at the Site and presents the findings of the Phase II ESA. The hazardous materials survey is included as a separate report appended to this Phase II ESA.

We appreciate the opportunity to assist you with this project. Please contact the undersigned if you have any questions concerning this report or if we may be of further service.

Sincerely,

GEOCON CONSULTANTS, INC.

Nicole Hastings-Bethel

Project Environmental Scientist

John Juhrend, PE, CEG

Senior Engineer

TABLE OF CONTENTS

PHAS	E II ENVIRONMENTAL SITE ASSESSMENT REPORT	PAGE
1.0	INTRODUCTION	1 1
2.0	SITE DESCRIPTION 2.1 Site Location 2.2 Site and Vicinity Description 2.3 Background and Previous Investigations 2.3.1 Background 2.3.2 Previous Investigations and Regulatory Involvement	2 2 2 2
3.0	PRE-FIELD ACTIVITIES 3.1 Sampling and Analysis Plan 3.2 Health and Safety Plan 3.3 Permitting 3.4 Utility Clearance 3.5 Laboratory Subcontractor Procurement	4 4 4
4.0	FIELD METHODS AND PROCEDURES. 4.1 Geophysical Survey. 4.2 Soil Boring Advancement. 4.3 Soil Sample Collection. 4.4 Boring Abandonment and Investigative Derived Waste.	5 5 6
5.0	FIELD OBSERVATIONS, LABORATORY ANALYSIS, AND ANALYSIS R 5.1 Field Observations	
6.0	CONCLUSIONS AND RECOMMENDATIONS	9
7.0	REFERENCES	10

FIGURES

Figure 1, Site Location Map Figure 2, Site Plan

Figure 3, Borings and UST Location

TABLES

- 1. Summary of Soil Analytical Results – Petroleum-Range Organics, VOCs, and PCBs
- Summary of Soil Analytical Results Select Metals 2.

TABLE OF CONTENTS (Continued)

APPENDICES

- A.
- B.
- Hazardous Materials Survey Underground Storage Tank Documentation Siskiyou County Environmental Health Boring Permit C.
- Geophysical Investigation Results D.
- E. Boring Logs
- Asset Laboratories Analytical Report F.

PHASE II ENVIRONMENTAL SITE ASSESSMENT REPORT

1.0 INTRODUCTION

Geocon Consultants, Inc. (Geocon) conducted a Phase II Environmental Site Assessment (ESA) of the Yreka Carnegie Library (the Site) at 412 West Miner Street in Yreka, California (Figure 1). We performed the Phase II ESA for the Siskiyou County Economic Development Council (SCEDC, the Client) on behalf of the City of Yreka (the City) to further assess recognized environmental conditions (REC) and environmental concerns identified by our Phase I ESA of the Site as described in our report dated March 11, 2021. The Phase II ESA was funded by United States Environmental Protection Agency (USEPA) Brownfields community-wide assessment grant BF-99T61601 and we performed the work in general accordance with our final *Sampling and Analysis Plan* (SAP), dated January 21, 2022, and approved by the USEPA on January 24, 2022.

1.1 Purpose and Objectives

The purpose of the Phase II ESA was to assess the potential presence of contaminants of concern (COC) in soil and groundwater (if encountered) associated with an undocumented abandoned in place underground storage tank (UST) as well as asbestos-containing materials and lead-containing paint (combined "hazardous materials") in and on site structures, and if present, to determine if they pose a threat to human health or the environment.

The objective of the Phase II ESA is to collect sufficient number of representative soil and groundwater samples from near the UST and building materials from the site building and have them analyzed for the COCs.

1.2 Responsible Agency

Other than the USEPA's involvement with this project through grant funding and review of the SAP and the Siskiyou County Environmental Health's (SCEH) involvement by issuing boring permits, there is no regulatory agency overseeing the project, reviewing the data generated, or reviewing and commenting on our reports. However, a copy of this Phase II ESA should be provided to the SCEH to support their "no further action" determination for the abandoned in place UST.

1.3 Report Organization

Following this introduction, the report is organized as follows:

- Section 2.0 Site Description describes the Site and adjoining/adjacent properties, provides project background information, and summarizes previous site investigations.
- Section 3.0 Pre-Field Activities describes activities conducted in preparation for fieldwork.
- Section 4.0 Field Methods and Procedures describes the methods used to collect soil samples.

- Section 5.0 Observations, Laboratory Analysis, and Results describes our field observations, the laboratory analysis program, and summarizes laboratory analysis results and quality assurance/quality control measures.
- Section 6.0 Health Risk Screening Evaluation describes screening level criteria and compares COC concentrations to risk-based screening levels.
- Section 7.0 Conclusions provides conclusions based on the COC concentrations and health risk screening evaluation.
- Section 8.0 References lists references cited in the report.

The hazardous materials survey is summarized under a separate report and included as Appendix A.

2.0 SITE DESCRIPTION

2.1 Site Location

The Site is located at 412 West Miner Street in Yreka, Siskiyou County, California. The Site is situated in central Yreka approximately 1/3 mile west of Interstate 5 (Figure 1).

The Siskiyou County assessor's parcel number for the Site is 053-352-160. The Site is situated in the southeast quarter of Section 22 of Township 45 North, Range 7 West, Mount Diablo Base and Meridian. The latitude and longitude for the approximate center of the Site are 41.732703°N and -122.638813°W.

2.2 Site and Vicinity Description

The approximate 0.41-acre Site is developed with the former Yreka Carnegie Library, a historic building. The Site is in the Historic District of Yreka, an area of residential, commercial, and municipal government uses with several preserved historic structures.

2.3 Background and Previous Investigations

2.3.1 Background

The City of Yreka has owned the Site since 1913. The original Yreka Carnegie Library building was constructed on the Site in 1914 and was listed on the National Register of Historic Places in 1992. The Yreka Police Department occupied the facility from 1970 until 2019 when they moved into a new facility, and the Site has been vacant since. The northern portion of the building is an addition constructed in 1980.

During our Phase I ESA we reviewed Sanborn Fire Insurance Maps for several years from 1885 until 1961. The Sanborn Map for 1885 depicts a carpenter shop, a dwelling, and a shed on the Site. Only minor changes to the number and type of residential structures and the use of the carpenter shop are depicted on the maps for years between 1885 and 1901. The 1901 map labels the former carpenter shop as

'vacant,' and the former carpenter shop structure is not depicted on the 1908 map, likely indicting that the structure had been removed. The Carnegie library is depicted on the Sanborn maps for the first time in 1927 and continues to be depicted through 1961.

2.3.2 Previous Investigations and Regulatory Involvement

We performed a Phase I ESA of the Site in March 2021 in general accordance with American Society for Testing and Materials (ASTM) Designation E 1527-13. During the Phase I ESA, we identified an apparently undocumented and abandoned-in-place UST on the Site. After consultation with SCEH, they determined that no further action was required for the UST; however, we consider the abandoned-in-place UST a potential environmental concern because it was apparently abandoned without taking appropriate measures (collection and analysis of soil samples) to determine if a release had occurred. The City provided documentation of the UST abandonment from November 2011 and our correspondence with SCEH regarding the undocumented abandoned-in-place UST in March 2021 is included in Appendix B.

A 1,100-gallon diesel or heating oil UST (it was identified as both in the SCEH provided records) was removed from the Site in 1989 under permit and oversight from SCEH and is an REC for the Site. The UST passed a tightness test, but analytical data from confirmation soil samples, if collected, was not included in SCEH records. The UST was depicted on a hand-drawn map as a 1,100-gallon diesel UST located adjacent to the northeastern corner of the Yreka Police Department (Carnegie) building, approximately where the kerosene AST and abandoned-in-place UST are currently located (Figures 2 and 3). We recommended a Phase II ESA of the Site to assess soil around the closed-in-place UST and soil where the 1,100-gallon UST had been removed to determine if releases from these USTs had occurred.

The presence of structures on the Site dating back to the 1880s, including on the northern portion where structures were present until the 1970s, suggests the possibility for additional undocumented heating oil USTs. We recommended that if undocumented USTs (or other subsurface features), or petroleum-contaminated soil are encountered during any future construction activities, they should be removed in accordance with SCEH requirements. We also stated that a geophysical survey of the Site could be performed to search for indications of existing USTs or other subsurface equipment or features.

Though not part of the ASTM E 1527-13 standard, given the age of the building and observations made by the City, we recommended that a hazardous materials survey be performed prior to any planned building renovation to determine if abatement of those materials was warranted and to inform proper disposal of any renovation demolition debris.

We subsequently prepared a *Statement of Work, Phase II Environmental Site Assessment* dated April 8, 2021 and revised October 7, 2021, describing the purpose and scope of services of the Phase II ESA, which, the SCEDC approved in email correspondence on October 7, 2021.

We identified no other previous investigations or regulatory involvement related to the Site.

3.0 PRE-FIELD ACTIVITIES

3.1 Sampling and Analysis Plan

We prepared a SAP describing the scope of work for the Phase II ESA for review and approval by the USEPA. The USEPA approved our SAP on January 20, 2022 and we issued the final version on January 21, 2022.

3.2 Health and Safety Plan

We prepared a *Health and Safety Plan* for the planned field activities describing the physical and chemical hazards at the Site and providing guidance for Geocon field personnel. Based on our experience with similar projects, we considered the risk of significant exposure to COCs while sampling to be minimal. Work practices were employed to reduce the potential for significant exposure to contaminants (if any). On that basis, we used Level D personal protective equipment during field work.

3.3 Permitting

We obtained a boring permit (Appendix C) from SCEH and coordinated with them for observation/inspection of boring abandonment. Ms. Alexa Roche, Environmental Health Specialist with SCEH, provided oversight for the abandonment of the soil borings.

3.4 Utility Clearance

We marked the boring locations with white paint then contacted Underground Service Alert (USA) at least 3 working days prior to initiating field work so that USA could notify subscribing local utility companies to locate underground utilities in the vicinity of the onsite investigation areas. The USA ticket numbers for this project were X203901477 and X204001986.

Advanced Geological Services (AGS) of Moraga, California, a California-licensed geophysical subcontractor, additionally marked subsurface utilities identified during the geophysical survey with spray paint. AGS identified a high voltage electrical and propane line extending adjacent to and over the UST. The subsurface utility lines impacted how close to the UST we could advance borings.

3.5 Laboratory Subcontractor Procurement

We retained PeneCore Drilling (PeneCore) of Woodland, California, a California C-57 well drilling contractor (license number 906899) to advance the soil borings to depths between 23 and 24.5 feet. PeneCore is certified as a Small Business and Minority Business Enterprise.

We also retained Asset Laboratories (Asset) of Las Vegas, Nevada, for chemical analysis of soil samples. Asset is accredited by the State Water Resources Control Board's (SWRCB) Environmental Laboratory Accreditation Program and the National Environmental Laboratory Accreditation Program. Asset is certified as a Small and Disadvantaged Business Enterprise.

4.0 FIELD METHODS AND PROCEDURES

This section summarizes the field methods and procedures for the geophysical survey and soil sample collection and handling. This section also summarizes the field equipment used, field screening, sampling methods, and decontamination procedures for sampling equipment.

4.1 Geophysical Survey

AGS performed a geophysical survey of the Site on October 20, 2021. Apart from the abandoned-in-place UST, the survey did not identify any significant geophysical anomalies exhibiting the characteristics of a UST. The abandoned in place UST extends under the curb towards the site building and is situated beneath two air conditioning units and part of an old kerosene aboveground storage tank (AST) that is no longer in use. Additionally, an underground high-voltage electrical line extends over the UST (Figure 3).

AGS prepared a geophysical investigation report dated December 6, 2021 (Appendix D), which includes maps of the interpreted buried features. Since no indications of a UST were identified, we did not recommend any specific exploratory activities (i.e., excavation of exploratory test pits) to assess the areas that produced geophysical anomalies.

4.2 Soil Boring Advancement

On February 16, 2022, Penecore advanced borings B1, B2, and B3 to refusal using a track-mounted Geoprobe 6610DT direct-push rig on the east side of the Carnegie building (Figure 3) where an abandoned-in-place UST is located and near where the UST was removed in 1989. In each direct-push boring we collected a soil core by pushing clean, stainless-steel, hollow rods fitted with 4-foot-long clear acetate liners. As the push rods were driven downward, the acetate liners filled with soil (the soil core). We then removed the soil cores from the rods and observed soil in the cores for soil type, evidence of impacts (i.e., staining and odors), and screen soil for volatile organic compounds (VOC) with a photoionization detector (PID). Our field geologist, working under the direction of a California Professional Geologist, logged the soil in each core in accordance with the Unified Soil Classification System and recorded the soil type and apparent contamination in the soil (visual or olfactory and PID readings) on boring logs (Attachment E).

We attempted to advance each 1.75-inch-diameter boring to groundwater anticipated at a depth of approximately 20 feet; however, the drill rods encountered refusal between 23 and 24.5 feet in each of the borings and groundwater was not encountered. Penecore inserted a temporary 1-inch PVC casing with a slotted screen section in each of the boreholes and left them open for up to five hours (because of a delay in the grouting inspection), but groundwater did not flow into the borings.

4.3 Soil Sample Collection

We collected soil samples from the soil cores by cutting 6-inch-long sections from the planned sample depth intervals in the cores and capped them with Teflon® sheets and polyethylene end caps. Each sample was labeled with a unique sample ID, date and time of collection, sampler's initials, and the project name and number and was placed in a chilled cooler for transport to Asset.

4.4 Boring Abandonment and Investigative Derived Waste

Alexa Roche, Environmental Health Specialist with SCEH gave us permission over the phone to abandon the borings without her direct observation. PeneCore removed the 1-inch PVC with slotted screen from the borehole and backfilled each boring with neat cement through a tremie pipe to 3 inches below the surface, per SCEH requirements, and capped each boring with concrete to match the surrounding surface.

Investigative-derived wastes generated during soil boring advancement were contained in a labeled 55-gallon drum kept at the Geocon warehouse, pending waste acceptance and disposal.

5.0 FIELD OBSERVATIONS, LABORATORY ANALYSIS, AND ANALYSIS RESULTS

This section summarizes our observations of soil at the Site, laboratory analysis of soil samples, and the results of laboratory analysis.

5.1 Field Observations

The concrete slab adjacent to the east of the Carnegie building and partially over the UST is approximately 4 inches. Fill, consisting of gravel and silty/clayey sand with brick fragments was observed to a depth of approximately 4 feet. Alluvium generally consisting of dark yellowish brown clayey silt was observed to approximately 10 feet where it transitioned to a coarse sandy silt with gravel. Refusal was encountered at 23 to 24.5 feet and groundwater was not encountered. We observed no indications of contamination (i.e., staining or chemical odors) in any site soil. We did not observe backfill material from a UST excavation in any of our borings, but based on the hand-drawn map included with the UST removal records from 1989, our borings were in the general vicinity of the removed UST.

5.2 Laboratory Analysis

Asset analyzed the soil samples for the following:

- Gasoline-, diesel- and oil-range organics (GRO, DRO, and ORO), and kerosene by USEPA Method 8015B;
- Metals (cadmium, chromium, nickel, zinc, and lead) by USEPA Method 6010B;
- Polychlorinated biphenyls (PCBs) by USEPA Method 8082; and
- VOCs by USEPA Method 8260B.

Kerosene was reported as the hydrocarbon range C9 to C18.

5.3 Laboratory Analysis Results - Soil

As summarized on Tables 1 and 2, GRO, DRO, ORO, kerosene, VOCs, PCBs, and cadmium were not detected in soil samples from B1, B2, or B3. The following table summarizes the concentration ranges for the metals chromium, lead, nickel and zinc and a comparison to the associated residential and commercial Department of Toxic Substances Control (DTSC) Human Health Risk Assessment screening levels (DTSC-SL) or the USEPA Regional Screening Levels (RSL), whichever is more conservative.

Metal	Number of Samples Detected In	Concentration Range (mg/kg)	Residential/Commercial DTSC-SL/RSL (mg/kg)
Chromium	11	120 (B2-4.5) to 300 (B2-32)	120,000/1,800,000
Lead	8	1.1 (B1-7.0) to 2.9 (B2-4.5)	80/320
Nickel	11	120 (B2-4.5) to 750 (B2-32)	820/11,000
Zinc	11	31 (B2-32) to 71 (B3-6.0)	23,000/350,000

Chromium, lead, nickel, and zinc were not detected in soil samples at concentrations exceeding their respective residential screening levels. These concentrations are also consistent with naturally occurring background concentrations. Soil at the Site is alluvium that is derived from igneous rock, which tend to be naturally higher in chromium and nickel than soil derived from other parent materials. The laboratory analytical report is in Appendix F.

5.4 Quality Assurance/Quality Control

5.4.1 Field QA/QC

We implemented field quality assurance and quality control (QA/QC), which included collecting a duplicate soil sample for analysis.

Soil sample B2-32 was a duplicate of sample B2-22. Both samples were non-detect for GRO, DRO, ORO, kerosene, VOCs, PCBs, and cadmium. The relative percent differences (RPD) for chromium, nickel and zinc was 18% to 20%, indicating good repeatability and data quality. The RPD for lead was 40%; however, this was due to low contaminant concentrations (non-detect and 1.5 mg/kg) and do not necessarily indicate poor data quality (EPA, 2014).

5.4.2 Laboratory QA/QC

We reviewed the analytical laboratory quality assurance and quality control (QA/QC) provided with Asset's report. The data show acceptable surrogate recoveries and non-detect results for the lab blanks and acceptable recoveries and RPDs for most of the laboratory control samples (LCS). The LCS was biased high for some VOC analytes; however, the sample results were non-detect for these analytes and reanalysis of the samples was not necessary. The matrix spike (MS) and matrix spike duplicate (MSD) for metals was outside recovery criteria possibly due to matrix interference since the LCS recovery was acceptable. The MS/MSD suggest the metals analytical results may be biased high.

Based on the field and laboratory QA/QC data, the data are of sufficient quality for the purposes of this report.

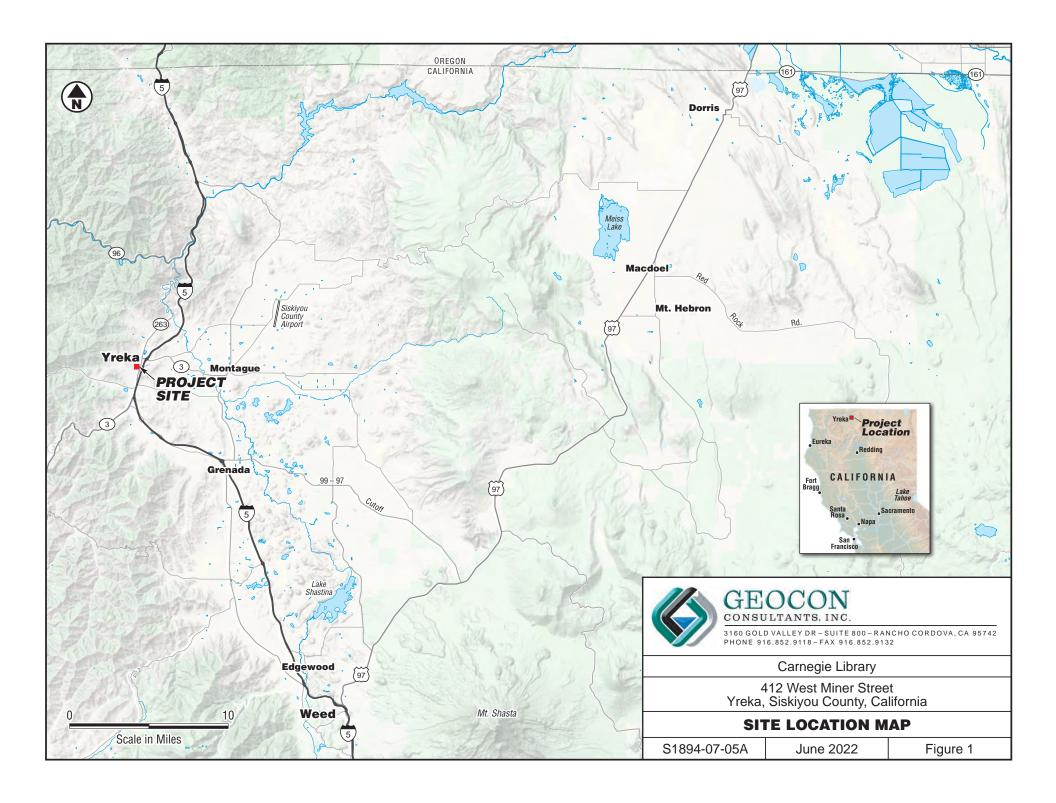
6.0 CONCLUSIONS AND RECOMMENDATIONS

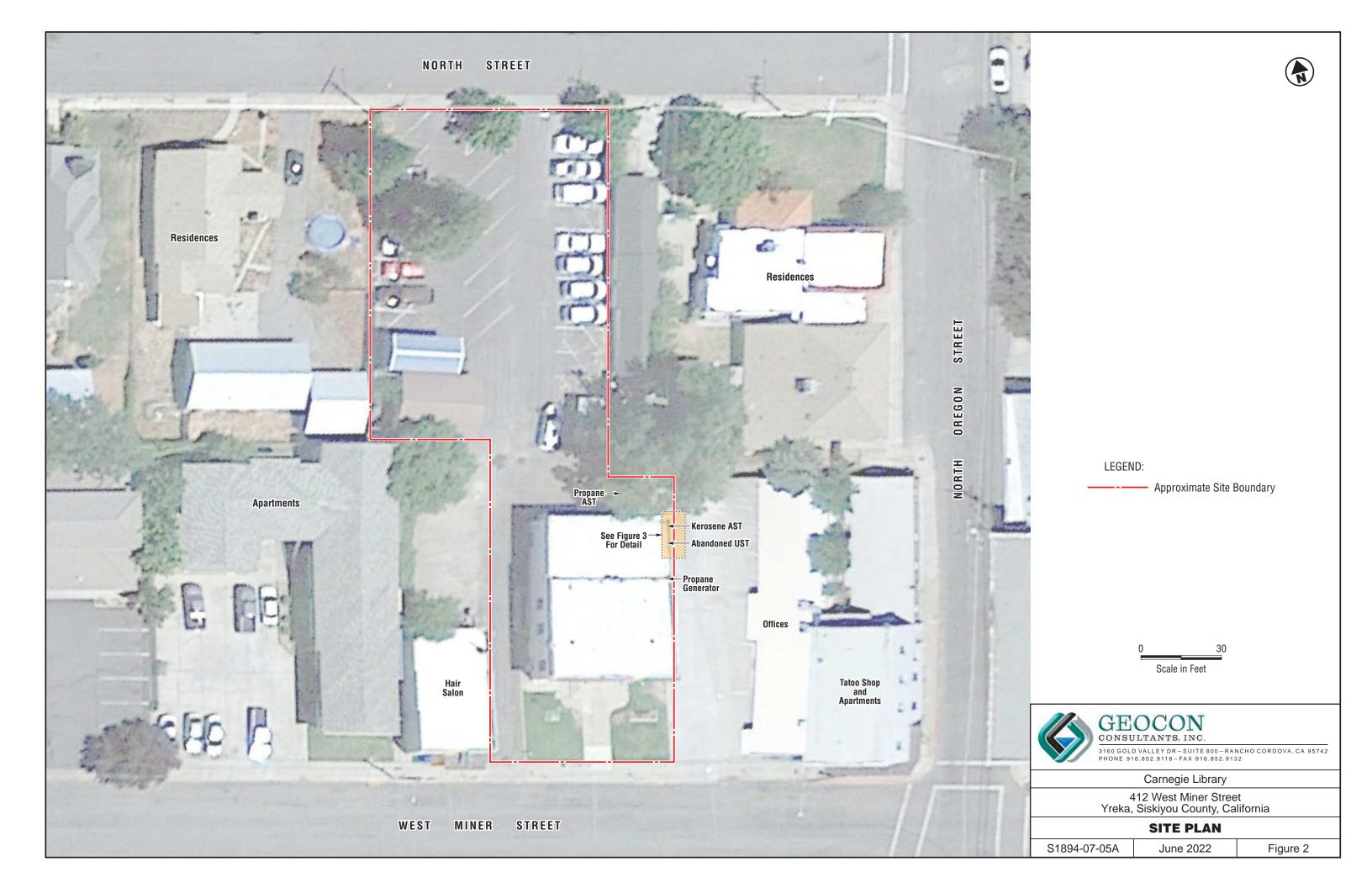
Petroleum related contaminants of concern including DRO, ORO, kerosene, VOCs, and PCBs (associated with waste oil) were not detected in soil on the north, east, our south side of the undocumented abandoned-in-place UST, indicating that there has not been a significant release from the UST. Because of the location of the UST against a building and under an electrical line, we could not access the west side of the UST or advance an angled boring beneath the UST. However, if a release from the UST has occurred, it was likely minimal. Additionally, groundwater is greater than a depth of 24 feet at the Site indicating that if a release had occurred, groundwater is unlikely to have been impacted.

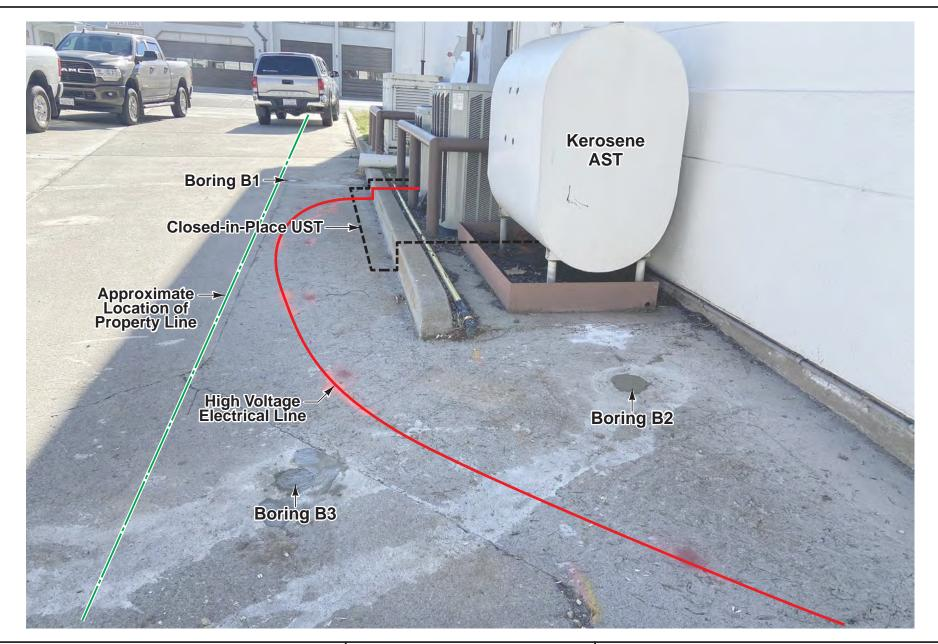
No further assessment for the previously removed or abandoned-in-place UST appears to be warranted. This Phase II ESA should also be provided to the SCEH.

7.0 REFERENCES

- California Department of Toxic Substances Control, Office of Human and Ecological Risk, *Human Health Risk Assessment Note 3, DTSC-Modified Screening Levels*, June 2020, revised May 2022.
- Geocon Consultants, Inc. *Phase I Environmental Site Assessment, Carnegie Library*, dated March 11, 2021, Geocon Project No. S1894-03-05.
- Harden, D.R., 2003, California Geology: 2nd edition.
- San Francisco Bay Regional Water Quality Control Board, Environmental Screening Levels, Rev.2, July 2019.
- United States Environmental Protection Agency, Laboratory Data Review for the Non-Chemist, October 2014.
- United States Environmental Protection Agency, *Regional Screening Levels for Chemical Contaminants at Superfund Sites*, website: https://www.epa.gov/risk/regional-screening-levels-rsls-generic-tables, May 2022.
- United States Geological Survey (USGS), *Yreka Quadrangle, California*, 7.5-minute Topographic Map, Scale 1:24,000; 2018.









BORINGS AND UST LOCATION

	Carnegie Library				
	412 West Miner Street Yreka, Siskiyou County, California				
ſ	S1894-07-05A June 2022 Figure 3				

TABLE 1

SUMMARY OF SOIL ANALYTICAL RESULTS PETROLEUM-RANGE ORGANICS, VOCs, AND PCBs

YREKA CARNEGIE LIBRARY

412 W. MAIN STREET YREKA, CALIFORNIA

SAMPLE ID	SAMPLE DATE	GRO (mg/kg)	DRO (mg/kg)	ORO (mg/kg)	Kerosene (mg/kg)	VOCs (µg/kg)	PCBs (µg/kg)
B1-4.5	2/16/2022	<1.0	<10	<10	<10	ND	ND
B1-7	2/16/2022	<1.0	<10	<10	<10	ND	ND
B1-19.5	2/16/2022	<1.0	<9.9	<9.9	<9.9	ND	ND
B2-4.5	2/16/2022	<1.0	<9.9	<9.9	<9.9	ND	ND
B2.5.5	2/16/2022	<1.0	<10	<10	<10	ND	ND
B2.9.5	2/16/2022	<1.0	<9.9	<9.9	<9.9	ND	ND
B2-22.5	2/16/2022	<1.0	<10	<10	<10	ND	ND
B3-4.5	2/16/2022	<1.0	<10	<10	<10	ND	ND
B3-6.0	2/16/2022	<1.0	<9.9	<9.9	<9.9	ND	ND
B3-22.5	2/16/2022	<1.0	<9.9	<9.9	<9.9	ND	ND
Residential ESLs		430	260	12,000		various	various
Commercial ESLs		2,000	1,200	180,000		various	various

Notes:

GRO = gasoline-range organics

DRO = diesel-range organics

ORO = oil-range organics

VOCs = volatile organic compounds

PCBs = polychlorinated biphenyls

mg/kg = milligrams per kilogram

 $\mu g/kg = micrograms \; per \; kilogram$

<, ND = not detected at concentration equal to or greater than laboratory reporting limit

--- = not applicable

ESLs = San Francisco Bay Regional Water Quality Control Board Environmental Screening Levels - Residential, 2019, Rev. 2

TABLE 2

SUMMARY OF SOIL ANALYTICAL RESULTS - SELECT METALS YREKA CARNEGIE LIBRARY 412 WEST MINER STREET

YREKA, CALIFORNIA

ANALYTE	Cadmium	Chromium	Lead	Nickel	Zinc		
SAMPLE ID	milligrams per kilogram						
B1-4.5	<1.0	130	2.5	130	54		
B1-7	<1.0	130	1.1	160	67		
B1-19.5	<1.0	160	1.7	400	34		
B2-4.5	<1.0	120	2.9	120	56		
B2.5.5	<1.0	170	1.8	180	55		
B2.9.5	<1.0	230	<1.0	220	63		
B2-22.5	<1.0	250	<1.0	750	38		
B3-4.5	<1.0	130	2.7	140	53		
B3-6.0	<1.0	140	1.8	180	71		
B3-22.5	<1.0	220	<1.0	440	43		
Residential DTSC-SL/RSL	7.1	120,000*	80	820	23,000		
Commercial DTSC-SL/RSL	79	1,800,000*	320	11,000	350,000		

Notes:

< = less than laboratory reporting limits

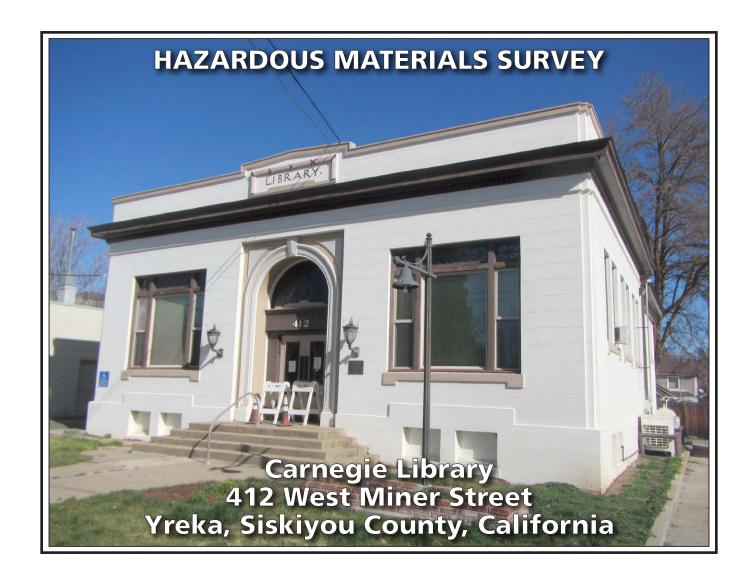
 $DTSC-SL=Department\ of\ Toxic\ Substances\ Control\ Screening\ Level\ -\ Human\ Health\ Risk\ Assessment\ Note\ 3,\ June\ 2020,\ revised\ May\ 2022$

 $\mbox{RSL}=\mbox{Regional Screening Level}$ - United States Environmental Protection Agency, May 2022

Italics = DTSC-SL

^{*} No established limit for total chromium, limits shown are for chromium III

APPENDIX A



PREPARED FOR:

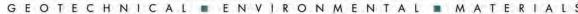
SISKIYOU COUNTY ECONOMIC DEVELOPMENT COUNCIL 1512 SOUTH OREGON STREET YREKA, CALIFORNIA 96097

PREPARED BY:

GEOCON CONSULTANTS, INC. 3160 GOLD VALLEY DRIVE, SUITE 800 RANCHO CORDOVA, CALIFORNIA 95742









Project No. S1894-07-05A June 7, 2022

Alia Roca-Lezra, Program Manager Siskiyou County Economic Development Council 1512 S. Oregon Street Yreka, California 96097

Subject: HAZARDOUS MATERIALS SURVEY REPORT

YREKA CARNEGIE LIBRARY 412 WEST MINER STREET YREKA, CALIFORNIA

Ms. Roca-Lezra:

In accordance with our Statement of Work S1894-07-05AP April 8, 2021 and the revised October 7, 2021, Master Services Agreement between Geocon Consultants, Inc. and the Siskiyou County Economic Development Council (SCEDC) dated January 9, 2020, we have performed a Hazardous Materials Survey of the building improvements at 412 West Miner Street in Yreka, California. We prepared this Hazardous Materials Survey report for the SCEDC on behalf of the City of Yreka to provide information regarding the potential for asbestos, deteriorated lead-containing paint (LCP), Universal Waste, and other hazardous building materials at the Site prior to planned renovation operations.

Our scope of services included surveying the onsite structure for suspect asbestos-containing materials, deteriorated LCP, Universal Waste and other suspect hazardous building materials, collecting bulk samples, and submitting the samples to laboratories for analyses. The accompanying report summarizes the services performed and the results of laboratory analyses.

We appreciate the opportunity to assist you with this project. Please contact the undersigned if you have any questions concerning this report or if we may be of further service.

Respectfully Submitted,

GEOCON CONSULTANTS, INC.

Chris Giuntoli, CAC (No. 02-3163) Senior Environmental Scientist

(1 Electronic)

Addressee

TABLE OF CONTENTS

HAZAI	RDOUS	MATERIA	LS SURVEY REPORT	PAGE			
1.0	INTRO 1.1 1.2 1.3	Site Descri Purpose an	iption and Locationd Objectivesurvey Reports and Architectural Plans	1 1			
2.0	REGUI 2.1 2.2	LATORY BACKGROUND 2 Asbestos 2 Lead Paint 3					
3.0	SCOPE 3.1 3.2	E OF SERVICES 4 Asbestos 4 Lead Paint 4					
4.0	INVES 4.1 4.2 4.3	Asbestos Paint Anal	RESULTS ytical Results Waste and Other Suspect Hazardous Building Materials	5 6			
5.0	CONCI 5.1 5.2 5.3	Asbestos Lead Paint Universal Y 5.3.1 F 5.3.2 F 5.3.3 R 5.3.4 R 5.3.5 S 5.3.6 K 5.3.7 A	Waste and Suspect Hazardous Building Materials luorescent Lights luorescent Light Ballasts echargeable Batteries efrigerants moke Detectors. erosene AST uxiliary Generator				
6.0	REPOR	T LIMITA	TIONS	12			
FIGUR 1. 2. 3. 4.	Site Lo Site Pla Site Pla	cation Map n – First Fl n – Second n – Roof	oor Floor and Basement				

SITE PHOTOGRAPHS (1 through 41)

TABLES

- 1. Summary of Laboratory Analysis Results Asbestos
- 2. Summary of Laboratory Analysis Results Paint
- 3. Inventory of Observed Universal Waste and Suspect Hazardous Building Materials

APPENDICES

- A. Cal/OSHA and CDPH Certifications
- B. Laboratory Reports and Chain-of-custody Documentation

HAZARDOUS MATERIALS SURVEY REPORT

1.0 INTRODUCTION

Geocon Consultants, Inc. (Geocon) performed a Hazardous Materials (HAZMAT) Survey at the vacant two-story, commercial building (the Site, former Carnegie Library) located at 412 West Miner Street in Yreka, California. Our work was performed for the Siskiyou County Economic Development Council (SCEDC) on behalf of the City of Yreka. This report describes the methodology, procedures, and results of the survey.

1.1 Site Description and Location

The Site consists of an approximate 2,800-square-foot, two-story (with basement) commercial building. The approximate site location is depicted on the Site Location Map, Figure 1. The Site is depicted on the Site Plans (Figures 2 through 4) and shown in the attached photographs.

1.2 Purpose and Objectives

The purpose of the HAZMAT survey at the Site prior to renovation operations was to: 1) assess the potential presence and quantity of asbestos and deteriorated lead-containing paint (LCP), 2) conduct destructive sampling to identify and quantify asbestos-containing materials (ACM) and deteriorated LCP, and 3) inventory observed materials representing Universal Waste and other suspect hazardous building materials.

The objectives of the HAZMAT survey were to: 1) collect representative samples of building materials at the Site to determine their asbestos and lead content so these materials may be managed and disposed of appropriately, 2) conduct an inventory of observed Universal and Waste and other suspect hazardous building materials so these materials may be managed and/or recycled or disposed of appropriately, and 3) minimize impacts to the health of construction workers and the public during demolition operations involving these materials.

The information obtained from this investigation will be used by the SCEDC and the City of Yreka, for waste profiling, determining California Occupational Safety and Health Administration (Cal/OSHA) applicability, coordinating asbestos and LCP disturbance activities, and removal and recycling of Universal Wastes and other suspect hazardous building materials.

It was <u>not</u> Geocon's intent during this inspection to conduct an evaluation of lead-based paint hazards in accordance with United States Department of Housing and Urban Development (HUD) guidelines.

1.3 Previous Survey Reports and Architectural Plans

Previous survey reports for the site structure and detailed architecture plans were not available for our review.

- 1 -

2.0 REGULATORY BACKGROUND

This section describes asbestos and LCP as they are defined by Federal and State law.

2.1 Asbestos

The Code of Federal Regulations (CFR), 40 CFR 61, Subpart M, National Emissions Standards for Hazardous Air Pollutants (NESHAP) and Federal Occupational Safety and Health Administration (FED OSHA) classify asbestos-containing material (ACM) as any material or product that contains *more than* 1% asbestos. Nonfriable ACM is classified by NESHAP and the San Diego County Air Pollution Control District (SDCAPCD) as either Category I or Category II material defined as follows:

- Category I asbestos-containing packings, gaskets, resilient floor coverings, and asphalt roofing products.
- Category II all remaining types of nonfriable ACM not included in Category I that when dry, cannot be crumbled, pulverized, or reduced to powder by hand pressure.

Regulated asbestos-containing material (RACM), a California hazardous waste when friable, is classified as any manufactured material that contains *greater than* 1% asbestos by dry weight *and* is:

- Friable; or
- Category I material that has become friable; or
- Category I material that has been subjected to sanding, grinding, cutting or abrading; or
- Category II nonfriable material that has a high probability of becoming crumbled, pulverized, or reduced to a powder during demolition or renovation.

Activities that disturb materials containing *any* amount of asbestos are subject to certain requirements of the Cal/OSHA asbestos standard in Title 8, California Code of Regulations (CCR) §1529. Typically, removal or disturbance of more than 100 square feet of material containing more than 0.1% asbestos must be performed by a registered asbestos abatement contractor, but associated waste labeling is not required if the material contains 1% or less asbestos. When the asbestos content of a material exceeds 1%, virtually all requirements of the standard become effective.

Materials containing more than 1% asbestos are also subject to NESHAP regulations (40 CFR Part 61, Subpart M). RACM (friable ACM and nonfriable ACM that will become friable during demolition or renovation operations) must be removed from buildings prior to demolition or renovation. Contractors are responsible for segregating and characterizing waste streams prior to disposal.

With respect to potential worker exposure, notification, and registration requirements, Cal/OSHA defines asbestos-containing construction material (ACCM) as construction material that contains more than 0.1% asbestos (Title 8, CCR 341.6).

2.2 Lead Paint

Construction activities (including demolition) that disturb materials or paints containing *any* amount of lead are subject to certain requirements of the Cal/OSHA lead standard in Title 8, CCR, §1532.1. Deteriorated paint is defined by Title 17, CCR, Division 1, Chapter 8, §35022 as a surface coating that is cracking, chalking, chipping, peeling, non-intact, failed, or otherwise separating from a component. Demolition of a deteriorated LCP component would require waste characterization and appropriate disposal. Intact LCP on a component is currently accepted by most landfills and recycling facilities; however, contractors are responsible for segregating and characterizing waste streams prior to disposal.

For a solid waste containing lead, the waste is classified as California hazardous when: 1) the representative total lead content equals or exceeds the respective Total Threshold Limit Concentration (TTLC) of 1,000 milligrams per kilogram (mg/kg); or 2) the representative soluble lead content equals or exceeds the respective Soluble Threshold Limit Concentration (STLC) of 5 milligrams per liter (mg/l) based on the standard Waste Extraction Test (WET). The soluble lead concentration of a waste has the potential to exceed the lead STLC when the waste's representative total lead concentration is greater than or equal to 10 times the respective STLC value since the WET uses a 1:10 dilution ratio. Hence, when total lead is detected at a concentration greater than or equal to 50 mg/kg, and assuming that 100 percent of the total lead is soluble, soluble lead analysis is warranted. Lead-containing waste is classified as "Resource, Conservation, and Recovery Act" (RCRA) hazardous, or Federal hazardous, when its soluble lead concentration equals or exceeds the Federal regulatory level of 5 mg/l based on the Toxicity Characteristic Leaching Procedure (TCLP).

The above regulatory criteria are based on chemical concentrations. Wastes may also be classified as hazardous based on other criteria such as ignitability; however, for the purposes of this investigation, toxicity (i.e., lead concentrations) is the primary factor considered for waste classification since waste generated during the construction activities would not likely warrant testing for ignitability or other criteria. Waste that is classified as either California hazardous or RCRA hazardous requires management as a hazardous waste.

Potential hazards exist to workers who remove or cut through LCP coatings during demolition. Dust containing hazardous concentrations of lead may be generated during scraping or cutting materials coated with lead-containing paint. Torching of these materials may produce lead oxide fumes. Therefore, air monitoring and/or respiratory protection may be required during the demolition of materials coated with LCP. Guidelines regarding regulatory provisions for construction work where workers may be exposed to lead are in the Title 8, CCR, §1532.1.

3.0 SCOPE OF SERVICES

Chris Giuntoli performed the HAZMAT survey at the Site on March 16 and 17, 2022. Mr. Giuntoli is a California-Certified Asbestos Consultant (CAC), Certification Number 02-3163 (expiration June 19, 2023), and California Department of Public Health (CDPH) Certified Lead Paint Inspector/Assessor and Project Monitor, Certification Numbers LRC-304 and LRC-303 (expiration June 14, 2023). Copies of Mr. Giuntoli's Cal/OSHA CAC and CDPH certification cards are in Appendix A.

The site structure was vacant at the time of our survey.

3.1 Asbestos

We grouped suspect ACM into homogeneous areas at the site structure with representative samples randomly collected from each area. In addition, we evaluated each potential ACM for quantity and friability. We collected 121 bulk samples representing 47 material types at the Site.

Our procedures for inspection and sampling included:

- Collecting bulk asbestos samples after first wetting friable material with a mist of water. We then cut the samples from the substrate and transferred them to labeled containers. Note that when we collected multiple samples, we distributed the sample locations throughout the homogeneous area (spaces where the material was observed).
- Relinquishing bulk asbestos samples under chain-of-custody (COC) to EMSL Analytical, Inc. (EMSL) in San Leandro, a California-licensed laboratory, for asbestos analysis in accordance with United States Environmental Protection Agency (USEPA) Test Method 600/R-93/116 using polarized light microscopy (PLM) procedures. EMSL is accredited by the National Institute of Standards and Technology National Voluntary Laboratory Accreditation Program (NIST-NVLAP; NVLAP Lab Code: 101048-3) for bulk asbestos fiber analysis. We requested the laboratory analyses on a 10-day turnaround time.

Sample locations are depicted on Figures 2 through 4. Geocon sample group identification numbers, material descriptions, locations, approximate quantities, friability assessments, and photo references are summarized in Table 1. Asbestos-containing materials represented by the samples collected are shown in the attached photographs.

3.2 Lead Paint

We collected ten bulk paint samples from the Site. Mr. Giuntoli field composited eight of the paint samples into four two-part composite samples of similar paint schemes. Our sampling procedures included:

 Collecting representative bulk samples of suspect LCP using techniques presented in the HUD guidelines. In addition, we evaluated each painted area for evidence of deterioration such as flaking or cracking. Relinquishing LCP samples under COC to Asset Laboratories (Asset) of Las Vegas, Nevada, a
California-licensed laboratory, for lead analyses in accordance with USEPA Test Method 6020.
Asset is accredited by the California State Water Resources Control Board Environmental Lead
Laboratory Accreditation Program for lead analysis. We requested the laboratory analyses on a
5-day turnaround time.

Sample locations are depicted on Figures 2 and 3. Geocon paint sample identification numbers, paint descriptions, locations, approximate peeling/flaking quantities, and photo references are summarized in Table 2. Materials represented by the samples collected are shown in the attached photographs.

4.0 INVESTIGATIVE RESULTS

This section presents a summary of the results of laboratory analysis of samples for asbestos and lead content and a summary of observed readily-accessible materials representing Universal Waste and suspect hazardous building materials. Reproductions of the laboratory reports and chain-of-custody documentation for asbestos and lead are in Appendix B.

4.1 Asbestos

Laboratory analytical results and field observations for materials testing positive for asbestos are summarized below. Complete laboratory analysis results for asbestos are presented in Table 1.

	412 West Miner Street Yreka, California Summary of Positive Asbestos Analysis Results Polarized Light Microscopy (PLM) - USEPA Test Method 600/R-93/116							
Sample Group No.	Description of Material	Approximate Quantity 1	Friable	Asbestos Content ²	USEPA Category			
412-2	Brown resilient sheet flooring with yellow mastic	400 square feet	Yes (backing)	20 and 25% - Sheet flooring ND - Mastic	RACM			
412-6	Gray stair tread with brown mastic	150 square feet	No	ND – Stair tread 2% - Brown mastic	Category II Nonfriable			
412-10	Dark brown carpet mastic	550 square feet	No	3%	Category II Nonfriable			
412-19	Multi-colored 9"x9" floor tile with black mastic	10 square feet	No	3% – Floor tile 4% - Black mastic	Category I/II Nonfriable			
412-21	Roof Core (main roof field) with silver paint	2,800 square feet	No	ND – Asphalt roofing layers <1% - Silver paint ³	Category II Nonfriable			
412-22	Roof parapet with silver paint	500 square feet	No	ND – Asphalt roof parapet layers <1% - Silver paint ³	Category II Nonfriable			

412 West Miner Street Yreka, California Summary of Positive Asbestos Analysis Results

	Polarized Light Microscopy (PLM) - USEPA Test Method 600/R-93/116								
Sample Group No.	Description of Material	Approximate Quantity ¹	Friable	Asbestos Content ²	USEPA Category				
412-23	Roof penetration mastic with silver paint	25 square feet	No	8% – Roof mastic 2% - Silver paint	Category I/II Nonfriable				
412-24	Roof parapet cap with silver paint	250 square feet	No	8% – Roof mastic 3% - Silver paint	Category I/II Nonfriable				
412-25	Roof parapet with silver paint	300 square feet	No	ND – Asphalt roofing layers 2% - Silver paint	Category II Nonfriable				
412-26	Roof penetration mastic with silver paint	20 square feet	No	6% – Roof mastic 2% - Silver paint	Category I/II Nonfriable				
412-36	Gypsum board with joint compound (wall system)	3,600 square feet	NA	<0.25 – 0.50% - Joint compound*	NA				
412-37	Wall texture on gypsum board wall system	3,200 square feet	NA	<0.25 - 0.50%*	NA				
412-45	18-inch-diameter Thermal System Insulation (crawlspace HVAC ducts)	35 linear feet	Yes	60%	RACM				
Not Sampled	Fire door	25 square feet	Yes (Assumed)	Assumed ACM	RACM (if removed)				

USEPA - United States Environmental Protection Agency

RACM – Regulated Asbestos-Containing Material

4.2 Paint Analytical Results

Total lead was detected in five of six interior and exterior paints sampled at the Site at concentrations ranging from 24 to 4,800 mg/kg. Field observations and laboratory analysis results for paint with detectable concentrations of lead at the Site are summarized in the table below. Complete laboratory analysis results for paint are presented in Table 2.

^{1 -} Quantities of ACM listed are approximate. Contractors are responsible for field verifying field site conditions and actual ACM quantities prior to abatement

^{2 -} Identified asbestos is the chrysotile variety

³ - Asbestos-containing silver paint layer was not point counted. Assume Asbestos-Containing Material at greater than 1% ND – not detected

NA – not applicable

^{* -} analyzed using PLM point count methodology (400 points)

412 West Miner Street Yreka. California **Summary of Positive Lead Laboratory Analysis Results – Paint Total and Soluble Lead** Approximate WET TCLP **Total Lead** Sample No. **Material Description** Quantity Lead Lead (mg/kg) Peeling/Flaking (mg/l)(mg/l) White paint 412-P1 10 square feet 41 (northern exterior walls) White paint Intact 412-P2 4,800 0.81 (southern exterior walls) White paint 412-P3 (southern interior perimeter Intact 1,000 1.5 plaster walls) White paint 412-P4 (southern interior gypsum 180 1.7

Intact

25 square feet

24

mg/kg - milligrams per kilogram

mg/l – milligrams per liter

WET - Waste Extraction Test

TCLP - Toxicity Characteristic Leaching Procedure

board walls) White paint (southern interior plaster

basement walls)

412-P5

4.3 Universal Waste and Other Suspect Hazardous Building Materials

Universal wastes and suspect hazardous building materials observed at the site building consist of the following:

- fluorescent light tubes and compact fluorescent light bulbs (possible mercury-containing components);
- fluorescent light ballasts (potential PCBs);
- emergency lights with rechargeable batteries (potential metals and lead);
- pad-mounted heating, ventilation and air conditioning (HVAC) units, pad- and wall-mounted air conditioners, refrigerator (potentially contains CFCs);
- smoke detectors (potential americium);
- unused kerosene aboveground storage tank (AST);
- natural gas-powered auxiliary generator; and
- miscellaneous paints.

An inventory of observed universal waste and suspect hazardous building materials is presented in Table 3.

^{--- -} not analyzed

< - not detected at concentrations equal to or exceeding the analytical method practical quantitation limit

5.0 CONCLUSIONS AND RECOMMENDATIONS

5.1 Asbestos

Asbestos was detected in representative samples or assumed present at concentrations exceeding 1% in the following materials:

- Brown pebble-pattern resilient sheet flooring (paper backing) (RACM);
- Stair tread mastic (Category II Nonfriable material);
- Carpet mastic (Category II Nonfriable material);
- Multi-colored 9"x9" resilient floor tile and associated mastic (Category I/II Nonfriable material);
- Silver paint applied to underlying asphalt built-up roofing materials (Category II Nonfriable material);
- Roof mastics (Category I Nonfriable materials);
- Thermal system insulation (paper duct wrap) (RACM); and
- Fire door (assumed ACM) (RACM).

Asbestos was detected at concentrations less than 1% in samples representing joint compound and wall texture applied to the gypsum board wall system.

NESHAP regulations require that the resilient sheet flooring, thermal system insulation, and fire door (materials that represent RACM) identified during our HAZMAT survey be removed prior to renovation or demolition activities that would disturb these materials. The removal of these materials must be performed by a licensed asbestos abatement contractor registered with Cal/OSHA.

NESHAP regulations also require that the flooring/carpet mastics (Category II nonfriable/nonhazardous materials) identified during our asbestos survey be removed prior to renovation or demolition activities that would disturb these materials. Flooring/carpet mastics may represent RACM if made friable during renovation or demolition. We recommend that these asbestos-containing materials also be removed by a licensed asbestos abatement contractor registered with Cal/OSHA.

NESHAP regulations do not require that the 12"x12" floor tiles or roofing mastics (Category I nonfriable/nonhazardous materials) identified during our asbestos survey be removed prior to renovation or demolition activities that would disturb these materials or treated as hazardous waste. However, we also recommend that these asbestos-containing materials be removed by a licensed asbestos abatement contractor registered with Cal/OSHA prior to renovation or demolition of the structure.

NESHAP regulations do not require that materials containing 1% or less asbestos (i.e., interior gypsum board wall system with wall texture) identified during our asbestos survey be removed prior to disturbance activities associated with renovation or demolition. However, the disturbance of these materials is still

covered by the Cal/OSHA asbestos standard (Title 8, CCR §1529). We recommend that a licensed contractor registered with Cal/OSHA for asbestos-related work perform disturbance activities of these materials associated with renovation or demolition.

Contractors are responsible for informing the landfill of the contractor's intent to dispose of asbestos waste. Some landfills may require additional waste characterization. Contractors are responsible for segregating and characterizing waste streams prior to disposal.

We recommend notifying the contractors that will be conducting demolition, renovation, or related activities of the presence of asbestos in their work areas. The notification would include providing contractors with a copy of this report and a list of asbestos removed during subsequent abatement activities. Contractors should be instructed not to disturb asbestos during their work.

Written notification to USEPA Region 9 is required 10 working days prior to commencement of *any* demolition activity (whether asbestos is present or not) and for renovation activities involving specific quantities of RACM.

In accordance with Title 8, CCR 341.9, written notification to the nearest Cal/OSHA district office is required at least 24 hours prior to certain asbestos-related work.

5.2 Lead Paint

Total lead was detected in five of six representative samples of interior and exterior paints sampled at the Site at concentrations ranging from 24 to 4,800 mg/kg.

Intact white exterior paint (southern offices, Sample 412-P2A/B) and white interior paint (perimeter walls, southern offices, Sample 412-P3A/B) would be considered a California hazardous waste based on the total lead concentrations if the paints were stripped, blasted, or otherwise separated from the substrates.

Deteriorated white exterior paint (northern offices, Sample 412-P1) and interior wall paint (basement, southern offices, Sample 412-P5) would not be considered a California or Federal (RCRA) hazardous waste based on total lead concentrations if the paints were stripped, blasted, or otherwise separated from the substrates.

Intact white interior paint (partition walls, southern offices and interior walls, northern offices, Samples 412-P4A/B and 412-P6A/B) would not be considered a California or Federal (RCRA) hazardous waste based on total lead concentrations if the paints were stripped, blasted, or otherwise separated from the substrates.

We recommend that all paints on the site structure be treated as lead-containing for purposes of determining the applicability of the Cal/OSHA lead standard during maintenance, renovation, or demolition activities. This recommendation is based on the paint sample analyses and the fact that lead was a common ingredient of paints manufactured before 1978 and is still an ingredient of some paints. Compliance and training requirements regarding construction activities where workers may be exposed to lead are presented in Title 8, CCR, §1532.1, subsections (e) and (l), respectively. In accordance with Title 8, CCR, §1532.1(p), written notification to the nearest Cal/OSHA district office is required at least 24 hours prior to certain lead-related work.

5.3 Universal Waste and Suspect Hazardous Building Materials

5.3.1 Fluorescent Lights

Fluorescent light tubes, and compact fluorescent bulbs should be removed from the light fixtures and managed for recycling.

5.3.2 Fluorescent Light Ballasts

Fluorescent ballasts should be inspected for PCB status (labeling) prior to renovation or demolition work. Fluorescent light ballasts that are unlabeled or lack a "No PCBs" designation should be treated as PCB-containing components and managed as a hazardous waste.

5.3.3 Rechargeable Batteries

Rechargeable batteries present in emergency lighting should be removed from the equipment and managed for recycling prior to disposing of the equipment.

5.3.4 Refrigerants

The pad-mounted HVAC units, pad- and wall-mounted air conditioners, and refrigerator, should be removed for re-use or have the refrigerant in the equipment reclaimed for recycling prior to managing the equipment for recycling or disposal.

5.3.5 Smoke Detectors

The smoke detectors should be inspected for labeling indicating a radioactive ionization source (i.e., americium). If labeling indicates the use of a radioactive ionization source in the unit, the smoke detector should be returned to the manufacturer for proper disposal.

5.3.6 Kerosene AST

The kerosene should be drained from the unused AST and associated piping and managed for recycling or disposal. The AST and associated piping should be flushed and rinsed prior to removal for disposal or recycling.

5.3.7 Auxiliary Generator

The natural gas supply to the auxiliary generator should be closed and disconnected from the generator prior to relocation of the generator for offsite reuse or disposal/recycling.

5.3.8 Paint

The miscellaneous paints should be managed for recycling.

Removal of universal waste or suspect hazardous building materials from the Site for recycling or disposal should be conducted by contractors licensed to handle, transport, and/or dispose of universal waste and hazardous wastes.

6.0 REPORT LIMITATIONS


This report has been prepared exclusively for the SCEDC and the City of Yreka. The information contained herein is only valid as of the date of the report and will require an update to reflect additional information obtained.

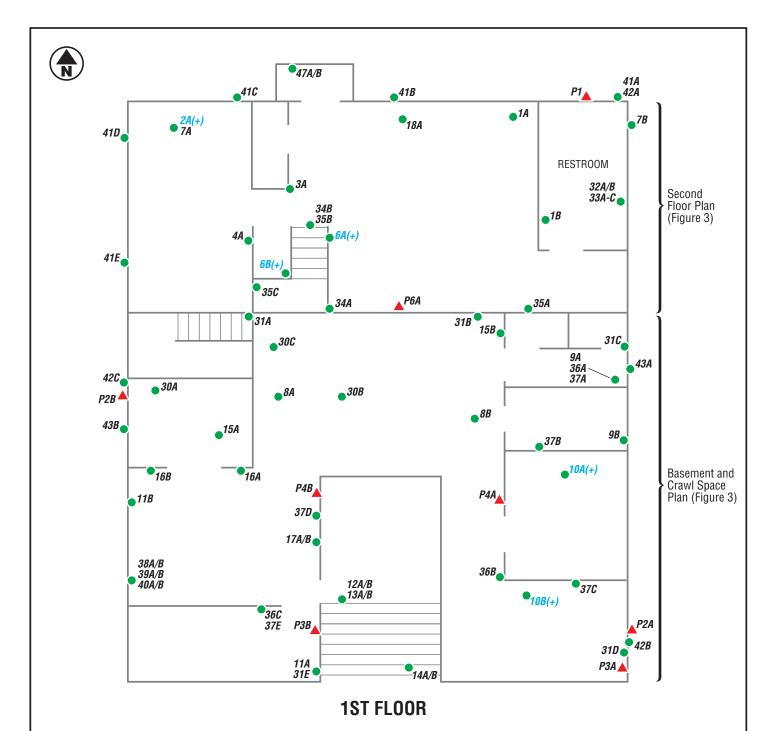
The HAZMAT survey was conducted in conformance with generally accepted standards of practice for identifying and evaluating asbestos and LCP in structures. The survey addressed only the site structure identified in Section 1.1. Due to the nature of structure surveys, asbestos and LCP use, and laboratory analytical limitations, some asbestos and deteriorated LCP in the structure may not have been identified. Spaces, such as cavities, crawlspaces, voids, and pipe chases, may have been concealed to our investigator. Previous retrofit/rehabilitation work may have concealed or covered spaces or materials, or may have partially demolished materials and left debris in inaccessible areas. Additionally, retrofit/rehabilitation activities may have partially replaced asbestos with indistinguishable non-asbestos. Asbestos and LCP may exist in areas not accessible or sampled in conjunction with our scope of services.

During demolition operations, suspect materials may be uncovered which are different from those accessible for sampling during this assessment. Personnel in charge of demolition should be alerted to note materials uncovered during such activities that differ substantially from those included in this or previous assessment reports. If additional suspect materials are found, they should be treated as hazardous until/unless sampling and analysis indicate otherwise.

This report is not a comprehensive site characterization and should not be construed as such. The findings as presented in this report are predicated on the results of the limited sampling and laboratory testing performed. In addition, the information obtained is not intended to address potential impacts related to sources other than those specified herein. Therefore, the report should be deemed conclusive with respect to only the information obtained. We make no warranty with respect to the content of this report or subsequent reports, correspondence, or consultation. Geocon strove to perform the services summarized herein in accordance with the local standard of care in the geographic region at the time the services were rendered.

The contents of this report reflect the views of the author who is responsible for the facts and accuracy of the data presented herein. This report does not constitute a standard, specification, or regulation.





WEST MINER STREET

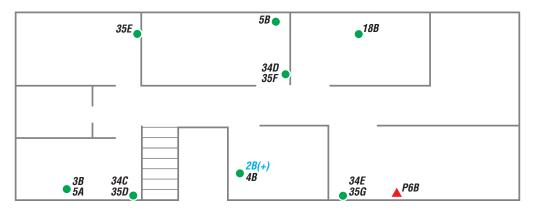
LEGEND:

- Approximate Asbestos Sample Location
- (+) Positive Asbestos Analysis Result (> 1%)
- ▲ Approximate Paint Sample Location

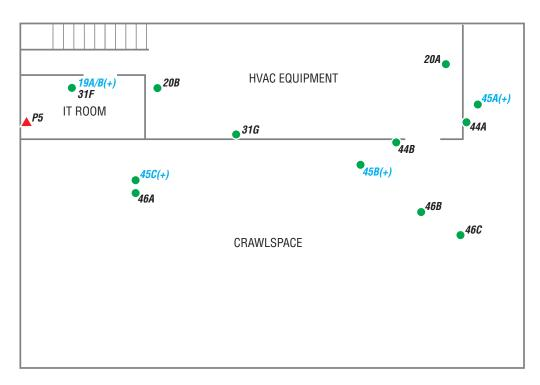
Note: Sample prefix "412" applies to sample IDs







NORTHERN 2ND FLOOR



SOUTHERN BASEMENT

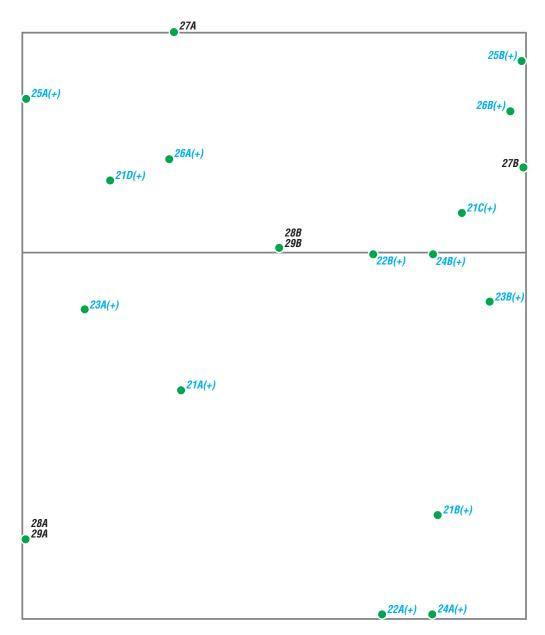
LEGEND:

- Approximate Asbestos Sample Location
- (+) Positive Asbestos Analysis Result (> 1%)
- Approximate Paint Sample Location

Note: Sample prefix "412" applies to sample IDs







ROOF

LEGEND:

- Approximate Asbestos Sample Location
- (+) Positive Asbestos Analysis Result (> 1%)Note: Sample prefix "412" applies to sample IDs





Photo 1 – Yreka Library building (southern exterior), 412 West Miner Street, Yreka, Siskiyou County, California



Photo 2 – Eastern exterior of the site building



Photo 3 – Western exterior of the site building



PHOTOGRAPHS 1, 2, & 3

Carnegie Library
412 West Miner Street
Yreka, Siskiyou County, California



Photo 4 – Northern exterior of the site building



Photo 5 – Gray 12"x12" resilient floor tile with brown mastic, 1st floor, northern offices



Photo 6 – Asbestos-containing brown resilient sheet flooring, 1st floor, northern offices, northwestern office



PHOTOGRAPHS 4, 5, & 6

Carnegie Library 412 West Miner Street Yreka, Siskiyou County, California



Photo 7 – Asbestos-containing brown resilient sheet flooring, $2^{\rm nd}$ floor, northern offices



Photo 8 – Gray stair tread with asbestos-containing brown mastic, 1st-2nd floor, northern offices



Photo 9 – Tan pebble-pattern resilient sheet flooring (beneath wood floor), 1^{st} floor, common area, southern offices



PHOTOGRAPHS 7, 8, & 9

Carnegie Library 412 West Miner Street Yreka, Siskiyou County, California



Photo 10 – Tan pebble-pattern resilient sheet flooring, 1st floor, restrooms, southern offices



 $Photo \ 11-As bestos-containing \ gray \ carpet \ mastic, \ 1^{st} \ floor, southeastern \ and \ southwestern \ rooms, northern \\ offices$



Photo 12 - Gray resilient sheet flooring and brown stair tread, 1st floor entrance, southern offices



PHOTOGRAPHS 10, 11, & 12

Carnegie Library 412 West Miner Street Yreka, Siskiyou County, California



Photo 13 – White 12"x12" acoustical wall tiles, 1st floor, reading nook, southern offices



Photo 14 – Typical 12"x12" acoustical ceiling tiles, 2nd floor, northern offices



Photo 15 – Asbestos-containing multi-colored 9"x9" resilient floor tiles with black mastic, former IT room, basement, southern offices



PHOTOGRAPHS 13, 14, & 15

Carnegie Library 412 West Miner Street Yreka, Siskiyou County, California



 $Photo \ 16-Typical \ roof \ main \ field \ with \ underlying \ as bestos-containing \ silver \ paint \ and \ roof \ penetration \ mastic, \\ southern \ of fices$



Photo 17 - Roof parapet with asbestos-containing mastic (cap) and underlying silver paint, southern offices



Photo 18 – Typical roof main field with underlying asbestos-containing silver paint and roof penetration mastic, northern offices



PHOTOGRAPHS 16, 17, & 18

Carnegie Library 412 West Miner Street Yreka, Siskiyou County, California



Photo 19 – Gray flock insulation, 1st floor ceiling cavity, southern offices



Photo 20 – Typical plaster perimeter wall, southern offices



Photo $21 - 1^{st}$ floor restroom, northern offices



PHOTOGRAPHS 19, 20, & 21

Carnegie Library
412 West Miner Street
Yreka, Siskiyou County, California



Photo 22 – Typical asbestos-containing gypsum board wall system, 1st floor, southern offices



Photo 23 - Black vapor barrier, concrete foundation walls, crawlspace, southern offices



Photo 24 – Asbestos-containing paper duct wrap, crawlspace, southern offices



PHOTOGRAPHS 22, 23, & 24

Carnegie Library 412 West Miner Street Yreka, Siskiyou County, California



Photo 25 – Asbestos-containing paper duct wrap, crawlspace, southern offices



Photo 26 - Orange mineral wool duct, crawlspace, southern offices



Photo 27 – Asphalt built-up roofing, portico roof, northern office entrance



PHOTOGRAPHS 25, 26, & 27

Carnegie Library 412 West Miner Street Yreka, Siskiyou County, California



Photo 28 – Assumed asbestos-containing fire door, northern entrance, northern offices



Photo 29 – Yellow fiberglass flex-duct and pink fiberglass batting insulation, ceiling cavity, northern offices



Photo 30 – Typical fluorescent light fixtures



PHOTOGRAPHS 28, 29, & 30

Carnegie Library
412 West Miner Street
Yreka, Siskiyou County, California



Photo 31 – Typical emergency light fixture with rechargeable batteries



Photo 32 - Pad-mounted air conditioners, eastern exterior



Photo 33 - Pad-mounted air conditioner, western exterior



PHOTOGRAPHS 31, 32, & 33

Carnegie Library
412 West Miner Street
Yreka, Siskiyou County, California



Photo 34 – Wall-mounted air conditioner, southeastern room, southern offices



Photo 35 – Wall-mounted air conditioner, former IT room, basement, southern offices



Photo 36 – HVAC units, basement, southern offices



PHOTOGRAPHS 34, 35, & 36

Carnegie Library 412 West Miner Street Yreka, Siskiyou County, California



Photo 37 – Refrigerator, 1st floor, northern offices




Photo 38 – Smoke detector, northern offices



Photo 39 – Unused kerosene aboveground storage tank, eastern exterior



PHOTOGRAPHS 37, 38, & 39

Carnegie Library 412 West Miner Street Yreka, Siskiyou County, California



Photo 40 – Natural gas-powered auxiliary generator, eastern exterior



Photo 41 – Miscellaneous paint containers, basement, southern offices



PHOTOGRAPHS 40 & 41

Carnegie Library 412 West Miner Street Yreka, Siskiyou County, California

APPENDIX A

DEPARTMENT OF INDUSTRIAL RELATIONS

Division of Occupational Safety and Health

Asbestos Certification & Training Unit

1750 Howe Avenue, Suite 460

Sacramento, CA 95825

(916) 574-2993 Office http://www.dir.ca.gov/dosh/asbestos.html

actu@dir.ca.gov



206063163C

239

April 27, 2022

Chris G Giuntoli 2554 Key West Way Sacramento CA 95826

Dear Certified Asbestos Consultant or Technician:

Enclosed is your certification card. To maintain your certification, you must abide by the rules printed on the back of the certification card.

Your certification is valid for a period of one year. If you wish to renew your certification, you must apply for renewal at least 60 days <u>before</u> the expiration date shown on your card. [8 CCR 341.15(h)(1)].

Please hold and do not send copies of your required AHERA refresher renewal certificates to our office until you apply for renewal of your certification.

Certificates must be kept current if you are actively working as a CAC or CSST. The grace period is only for those who are not actively working as an asbestos consultant or site surveillance technician.

Please notify our office via U.S. Postal Service or other carrier of any changes in your mailing or work address within 15 days of the change.

Sincerely,

Jeff Ferrell

Senior Safety Engineer

Attachment: Certification Card

cc: File





STATE OF CALIFORNIA DEPARTMENT OF PUBLIC HEALTH



LEAD-RELATED CONSTRUCTION CERTIFICATE

INDIVIDUAL:

CERTIFICATE TYPE:

NUMBER:

EXPIRATION DATE:

Lead Inspector/Assessor

LRC-00000304

6/14/2023

Lead Project Monitor

LRC-00000303

6/14/2023

Chris Giuntoli

Disclaimer: This document alone should not be relied upon to confirm certification status. Compare the individual's photo and name to another valid form of government issued photo identification. Verify the individual's certification status by searching for Lead-Related Construction Professionals at www.cdph.ca.gov/programs/clppb or calling (800) 597-LEAD

APPENDIX B



Geocon Consultants, Inc.

Rancho Cordova, CA 95742

3160 Gold Valley Drive

Attention: Chris Giuntoli

Suite 800

 EMSL Order:
 092206378

 Customer ID:
 GECN80

 Customer PO:
 \$1894-03-05

Project ID: SX-**-**

Phone: (775) 685-6116

Fax: (916) 852-9132

Received Date: 03/21/2022 9:00 AM **Analysis Date:** 04/02/2022 - 04/05/2022

Collected Date: 03/16/2022 - 03/17/2022

Project: YREKA - CARNEGIE / S1894-03-05 (SX-**-**)

Test Report: Asbestos Analysis of Bulk Materials via EPA 600/R-93/116 Method using Polarized Light Microscopy

			Non-Asbes	stos .	<u>Asbestos</u>
Sample	Description	Appearance	% Fibrous	% Non-Fibrous	% Type
412-1A-Floor Tile	GRAY 12 X 12 FLOOR TILE W/	Gray Non-Fibrous		30% Ca Carbonate 50% Matrix	None Detected
092206378-0001	MASTIC	Homogeneous		20% Non-fibrous (Other)	
412-1A-Mastic	GRAY 12 X 12 FLOOR TILE W/ MASTIC	Yellow Non-Fibrous Homogeneous		80% Matrix 20% Non-fibrous (Other)	None Detected
412-1A-Leveler	GRAY 12 X 12 FLOOR TILE W/	Gray Non-Fibrous		40% Ca Carbonate 50% Matrix	None Detected
092206378-0001B	MASTIC	Homogeneous		10% Non-fibrous (Other)	
412-1B-Floor Tile	GRAY 12 X 12 FLOOR TILE W/ MASTIC	Gray Non-Fibrous		30% Ca Carbonate 50% Matrix 20% Non-fibrous (Other)	None Detected
	GRAY 12 X 12	Homogeneous Yellow		5% Ca Carbonate	None Detected
412-1B-Mastic	FLOOR TILE W/ MASTIC	Non-Fibrous Homogeneous		80% Matrix 15% Non-fibrous (Other)	None Detected
412-2A-Sheet Flooring	BROWN SHEET FLOORING W/	Brown/Gray Fibrous		20% Ca Carbonate 50% Matrix	25% Chrysotile
092206378-0003 This is a composite result of b	MASTIC	Homogeneous		5% Non-fibrous (Other)	
412-2A-Mastic	BROWN SHEET FLOORING W/	Yellow Non-Fibrous		80% Matrix 20% Non-fibrous (Other)	None Detected
092206378-0003A	MASTIC	Homogeneous		•	
Result includes a small amou	nt of inseparable attached ma	terial			
412-2A-Compound	BROWN SHEET FLOORING W/	White Non-Fibrous		80% Ca Carbonate 20% Non-fibrous (Other)	None Detected
092206378-0003B	MASTIC	Homogeneous			
412-2B-Sheet Flooring	BROWN SHEET FLOORING W/ MASTIC	Brown/White Fibrous Homogeneous	10% Cellulose	15% Ca Carbonate 40% Matrix 15% Non-fibrous (Other)	20% Chrysotile
412-2B-Mastic	BROWN SHEET	Yellow		80% Matrix	None Detected
992206378-0004A	FLOORING W/ MASTIC	Non-Fibrous Homogeneous		20% Non-fibrous (Other)	None Delected
412-2B-Compound	BROWN SHEET FLOORING W/	White Non-Fibrous		70% Ca Carbonate 30% Non-fibrous (Other)	None Detected
092206378-0004B	MASTIC	Homogeneous		0070110111111110110 (011101)	
412-3A-Baseboard	GRAY BASEBOARD W/ MASTIC	Gray Non-Fibrous		20% Ca Carbonate 60% Matrix	None Detected
092206378-0005		Homogeneous		20% Non-fibrous (Other)	
412-3A-Mastic	GRAY BASEBOARD W/ MASTIC	Beige Non-Fibrous		80% Matrix 20% Non-fibrous (Other)	None Detected
092206378-0005A		Homogeneous			
412-3A-Compound	GRAY BASEBOARD W/ MASTIC	White Non-Fibrous		70% Ca Carbonate 30% Non-fibrous (Other)	None Detected
092206378-0005B		Homogeneous			
412-3B-Baseboard	GRAY BASEBOARD W/ MASTIC	Gray Non-Fibrous		20% Ca Carbonate 60% Matrix	None Detected
092206378-0006		Homogeneous		20% Non-fibrous (Other)	

 EMSL Order:
 092206378

 Customer ID:
 GECN80

 Customer PO:
 \$1894-03-05

Project ID: SX-**-**

Test Report: Asbestos Analysis of Bulk Materials via EPA 600/R-93/116 Method using Polarized Light Microscopy

		Non-Asbestos			<u>Asbestos</u>	
Sample	Description	Appearance	% Fibrous % Non-Fibrous		% Type	
412-3B-Mastic	GRAY BASEBOARD W/ MASTIC	Tan/Yellow Non-Fibrous		80% Matrix 20% Non-fibrous (Other)	None Detected	
092206378-0006A		Homogeneous				
412-4A-Baseboard	BROWN BASEBOARD W/ MASTIC	Brown Non-Fibrous Homogeneous		20% Ca Carbonate 60% Matrix 20% Non-fibrous (Other)	None Detected	
		-			Nana Datastad	
412-4A-Mastic 092206378-0007A	BROWN BASEBOARD W/ MASTIC	Beige Non-Fibrous		80% Matrix 20% Non-fibrous (Other)	None Detected	
		Homogeneous				
412-4A-Compound	BROWN BASEBOARD W/	White Non-Fibrous		70% Ca Carbonate 30% Non-fibrous (Other)	None Detected	
092206378-0007B	MASTIC	Homogeneous				
412-4B-Baseboard	BROWN BASEBOARD W/	Brown Non-Fibrous		20% Ca Carbonate 60% Matrix	None Detected	
092206378-0008	MASTIC	Homogeneous		20% Non-fibrous (Other)		
412-4B-Mastic	BROWN BASEBOARD W/	Beige Non-Fibrous		80% Matrix 20% Non-fibrous (Other)	None Detected	
092206378-0008A	MASTIC	Homogeneous		000/ 0 - 0 - 1	Non-But 1.1	
412-4B-Compound 092206378-0008B	BROWN BASEBOARD W/ MASTIC	White Non-Fibrous		80% Ca Carbonate 20% Non-fibrous (Other)	None Detected	
		Homogeneous		000/ M-A	Name Date dad	
412-5A	BROWN CARPET MASTIC	Tan Non-Fibrous		80% Matrix 20% Non-fibrous (Other)	None Detected	
092206378-0009		Homogeneous -				
412-5B	BROWN CARPET MASTIC	Tan Non-Fibrous		80% Matrix 20% Non-fibrous (Other)	None Detected	
092206378-0010		Homogeneous				
412-6A-Stair Tread	GRAY STAIR TREAD W/ MASTIC	Gray Non-Fibrous		70% Matrix 30% Non-fibrous (Other)	None Detected	
		Homogeneous		000/ 14 / :		
412-6A-Mastic 1	GRAY STAIR TREAD W/ MASTIC	Yellow Non-Fibrous		80% Matrix 20% Non-fibrous (Other)	None Detected	
		Homogeneous		OOM Marking	New Detected	
412-6A-Mastic 2	GRAY STAIR TREAD W/ MASTIC	Brown Non-Fibrous Homogeneous		80% Matrix 20% Non-fibrous (Other)	None Detected	
	GRAY STAIR TREAD	White		80% Ca Carbonate	None Detected	
412-6A-Compound	W/ MASTIC	Non-Fibrous Homogeneous		20% Non-fibrous (Other)	None Detected	
412-6B-Stair Tread	GRAY STAIR TREAD	Gray		70% Matrix	None Detected	
992206378-0012	W/ MASTIC	Non-Fibrous Homogeneous		30% Non-fibrous (Other)	None Detected	
412-6B-Mastic 1	GRAY STAIR TREAD	Yellow/Beige		20% Ca Carbonate	None Detected	
092206378-0012A	W/ MASTIC	Non-Fibrous Homogeneous		60% Matrix 20% Non-fibrous (Other)	None Detected	
412-6B-Mastic 2	GRAY STAIR TREAD	Brown		70% Matrix	2% Chrysotile	
092206378-0012B	W/ MASTIC	Non-Fibrous Homogeneous		28% Non-fibrous (Other)	270 Omysome	
412-6B-Compound	GRAY STAIR TREAD	Beige		40% Ca Carbonate	None Detected	
092206378-0012C	W/ MASTIC	Non-Fibrous Homogeneous		20% Mica 40% Non-fibrous (Other)	None Detected	
412-7A	CONCRETE	Gray		30% Quartz	None Detected	
412-7A 092206378-0013	CONCRETE	Non-Fibrous Homogeneous		45% Ca Carbonate 25% Non-fibrous (Other)	None Detected	
	CONCRETE	-		, ,	None Detected	
412-7B 092206378-0014	CONCRETE	Gray Non-Fibrous Homogeneous		40% Quartz 50% Ca Carbonate 10% Non-fibrous (Other)	None Detected	
032200370-0014		riomogeneous		10 /0 NOTI-IIDIOUS (OTHEL)		

 EMSL Order:
 092206378

 Customer ID:
 GECN80

 Customer PO:
 \$1894-03-05

Project ID: SX-**-**

Test Report: Asbestos Analysis of Bulk Materials via EPA 600/R-93/116 Method using Polarized Light Microscopy

			<u>Asbestos</u>		
Sample	Description	Appearance	% Fibrous	% Non-Fibrous	% Type
412-8A-Sheet Flooring	BROWN SHEET FLOORING W/ MASTIC	Brown Fibrous Homogeneous	15% Cellulose	20% Ca Carbonate 50% Matrix 15% Non-fibrous (Other)	None Detected
This is a composite result of b	oth vinyl and backing layer				
412-8A-Mastic	BROWN SHEET FLOORING W/ MASTIC	Yellow Non-Fibrous		80% Matrix 20% Non-fibrous (Other)	None Detected
		Homogeneous		400/ Ca Carb anata	Nama Data ata d
412-8B-Glue 092206378-0016	BROWN SHEET FLOORING W/ MASTIC	Yellow Non-Fibrous Homogeneous		10% Ca Carbonate 80% Matrix 10% Non-fibrous (Other)	None Detected
Glue on top of sheet flooring.		3		,	
412-8B-Sheet Flooring	BROWN SHEET FLOORING W/	Brown/Gray Fibrous	20% Cellulose 10% Synthetic	12% Ca Carbonate 40% Matrix	None Detected
092206378-0016A	MASTIC	Homogeneous		18% Non-fibrous (Other)	
This is a composite result of b					
412-8B-Mastic	BROWN SHEET FLOORING W/ MASTIC	Beige Non-Fibrous Homogeneous	3% Cellulose	80% Matrix 17% Non-fibrous (Other)	None Detected
412-9A-Sheet Flooring	TAN SHEET	Gray/Tan	15% Cellulose	20% Ca Carbonate	None Detected
412-9A-Sheet Flooring 092206378-0017	FLOORING W/ MASTIC	Fibrous Homogeneous	15% Cellulose	50% Matrix 15% Non-fibrous (Other)	None Detected
412-9A-Mastic	TAN SHEET FLOORING W/	Yellow Non-Fibrous		80% Matrix 20% Non-fibrous (Other)	None Detected
092206378-0017A	MASTIC	Homogeneous			
412-9B-Sheet Flooring	TAN SHEET FLOORING W/	Brown/Gray Fibrous	30% Cellulose 10% Synthetic	10% Ca Carbonate 40% Matrix	None Detected
092206378-0018 This is a composite result of b	MASTIC	Homogeneous		10% Non-fibrous (Other)	
412-9B-Mastic	TAN SHEET	Beige		10% Ca Carbonate	None Detected
092206378-0018A	FLOORING W/ MASTIC	Non-Fibrous Homogeneous		80% Matrix 10% Non-fibrous (Other)	
412-10A-Mastic 1	DARK BROWN	Brown		80% Matrix	3% Chrysotile
092206378-0019	CARPET MASTIC	Non-Fibrous Homogeneous		17% Non-fibrous (Other)	On Grifysouric
412-10A-Mastic 2	DARK BROWN CARPET MASTIC	Yellow Non-Fibrous		80% Matrix 20% Non-fibrous (Other)	None Detected
092206378-0019A		Homogeneous			
412-10B	DARK BROWN CARPET MASTIC	Brown/Yellow Non-Fibrous		80% Matrix 17% Non-fibrous (Other)	3% Chrysotile
092206378-0020		Homogeneous			
412-11A-Baseboard	GRAY BASEBOARD W/ MASTIC	Gray Non-Fibrous		20% Ca Carbonate 60% Matrix	None Detected
092206378-0021	ODAY DAGEDGAES	Homogeneous		20% Non-fibrous (Other)	Mana District
412-11A-Mastic 1	GRAY BASEBOARD W/ MASTIC	Beige Non-Fibrous Homogeneous		80% Matrix 20% Non-fibrous (Other)	None Detected
412-11A-Mastic 2	CRAV BASEBOARD	Yellow		80% Matrix	None Detected
412-11A-Mastic 2	GRAY BASEBOARD W/ MASTIC	Yellow Non-Fibrous Homogeneous		80% Matrix 20% Non-fibrous (Other)	None Detected
412-11B-Baseboard	GRAY BASEBOARD	Gray		10% Ca Carbonate	None Detected
092206378-0022	W/ MASTIC	Non-Fibrous Homogeneous		80% Matrix 10% Non-fibrous (Other)	None Detected
412-11B-Mastic	GRAY BASEBOARD W/ MASTIC	Beige Non-Fibrous		80% Matrix 20% Non-fibrous (Other)	None Detected
092206378-0022A		Homogeneous		, ,	

 EMSL Order:
 092206378

 Customer ID:
 GECN80

 Customer PO:
 \$1894-03-05

Project ID: SX-**-**

Test Report: Asbestos Analysis of Bulk Materials via EPA 600/R-93/116 Method using Polarized Light Microscopy

		Non-Asbestos			<u>Asbestos</u>	
Sample	Description	Appearance	% Fibrous	% Non-Fibrous	% Type	
412-12A-Sheet Flooring	GRAY SHEET FLOORING W/	Gray Non-Fibrous		20% Ca Carbonate 60% Matrix	None Detected	
092206378-0023	MASTIC	Homogeneous		20% Non-fibrous (Other)		
412-12A-Mastic	GRAY SHEET FLOORING W/	Yellow Non-Fibrous		80% Matrix 20% Non-fibrous (Other)	None Detected	
092206378-0023A	MASTIC	Homogeneous				
412-12A-Leveler	GRAY SHEET FLOORING W/ MASTIC	Gray Non-Fibrous		30% Ca Carbonate 50% Matrix	None Detected	
092206378-0023B		Homogeneous -		20% Non-fibrous (Other)		
112-12A-Fiberboard	GRAY SHEET FLOORING W/	Tan Fibrous	80% Cellulose	20% Non-fibrous (Other)	None Detected	
092206378-0023C	MASTIC	Homogeneous				
412-12B-Sheet Flooring	GRAY SHEET FLOORING W/ MASTIC	Gray Non-Fibrous		20% Ca Carbonate 60% Matrix 20% Non-fibrous (Other)	None Detected	
		Homogeneous		, ,	N D. t t l	
412-12B-Mastic	GRAY SHEET FLOORING W/ MASTIC	Beige Non-Fibrous Homogeneous		80% Matrix 20% Non-fibrous (Other)	None Detected	
	GRAY SHEET			5% Quartz	None Detected	
412-12B-Leveler 092206378-0024B	FLOORING W/	Gray Non-Fibrous Homogeneous		5% Quartz 65% Ca Carbonate 30% Non-fibrous (Other)	None Detected	
412-13A-Baseboard	BLACK BASEBOARD	Black		15% Ca Carbonate	None Detected	
92206378-0025	W/ MASTIC	Non-Fibrous Homogeneous		60% Matrix 25% Non-fibrous (Other)	None Detected	
	BLACK BASEBOARD			80% Matrix	None Detected	
12-13A-Mastic 1 92206378-0025A	W/ MASTIC	Beige Non-Fibrous Homogeneous		20% Non-fibrous (Other)	None Detected	
	DI ACK DASEDOADD			QOO/ Matrix	None Detected	
112-13A-Mastic 2	BLACK BASEBOARD W/ MASTIC	Yellow Non-Fibrous Homogeneous		80% Matrix 20% Non-fibrous (Other)	None Detected	
112-13B-Baseboard	BLACK BASEBOARD	Black		10% Ca Carbonate	None Detected	
992206378-0026	W/ MASTIC	Non-Fibrous Homogeneous		80% Matrix 10% Non-fibrous (Other)	None Delected	
412-13B-Mastic 1	BLACK BASEBOARD	Beige		25% Ca Carbonate	None Detected	
992206378-0026A	W/ MASTIC	Non-Fibrous Homogeneous		65% Matrix 10% Non-fibrous (Other)	None Detected	
412-13B-Mastic 2	BLACK BASEBOARD	Yellow		20% Ca Carbonate	None Detected	
92206378-0026B	W/ MASTIC	Non-Fibrous Homogeneous		70% Matrix 10% Non-fibrous (Other)	None Detected	
112-14A-Stair Tread	BLACK STAIR	Black		20% Ca Carbonate	None Detected	
92206378-0027	TREAD W/ MASTIC	Non-Fibrous Homogeneous		60% Matrix 20% Non-fibrous (Other)	None Beledieu	
112-14A-Mastic	BLACK STAIR	Yellow		80% Matrix	None Detected	
92206378-0027A	TREAD W/ MASTIC	Non-Fibrous Homogeneous		20% Non-fibrous (Other)	20.00.04	
112-14A-Fiberboard	BLACK STAIR	Tan	80% Cellulose	20% Non-fibrous (Other)	None Detected	
992206378-0027B	TREAD W/ MASTIC	Fibrous Homogeneous				
112-14B-Stair Tread	BLACK STAIR TREAD W/ MASTIC	Black Non-Fibrous		90% Matrix 10% Non-fibrous (Other)	None Detected	
92206378-0028		Homogeneous		, ,		
112-14B-Mastic	BLACK STAIR TREAD W/ MASTIC	Tan Non-Fibrous		10% Ca Carbonate 80% Matrix	None Detected	
092206378-0028A		Homogeneous		10% Non-fibrous (Other)		
412-14B-Fiberboard	BLACK STAIR TREAD W/ MASTIC	Brown Fibrous	98% Cellulose	2% Non-fibrous (Other)	None Detected	
092206378-0028B		Homogeneous				

 EMSL Order:
 092206378

 Customer ID:
 GECN80

 Customer PO:
 \$1894-03-05

Project ID: SX-**-**

Test Report: Asbestos Analysis of Bulk Materials via EPA 600/R-93/116 Method using Polarized Light Microscopy

0	Burning	•	Non-Asbes		Asbestos	
Sample	Description	Appearance	% Fibrous	% Non-Fibrous	% Type	
412-15A 092206378-0029	BROWN CARPET MASTIC	Brown Non-Fibrous Homogeneous		80% Matrix 20% Non-fibrous (Other)	None Detected	
412-15B	BROWN CARPET MASTIC	Brown Non-Fibrous		10% Ca Carbonate 80% Matrix	None Detected	
092206378-0030	\\\\\\\\\\\\\\\\\\\\\\\\\\\\\\\\\\\\\\	Homogeneous	000/ Callulana	10% Non-fibrous (Other)	Nama Data ata d	
412-16A-Acoustical Wall Tile	WHITE 12 X 12 ACOUSTICAL WALL TILE W/ BROWN MASTIC	Gray/White Fibrous Homogeneous	80% Cellulose	20% Non-fibrous (Other)	None Detected	
412-16A-Mastic	WHITE 12 X 12	Brown		80% Matrix	None Detected	
092206378-0031A	ACOUSTICAL WALL TILE W/ BROWN MASTIC	Non-Fibrous Homogeneous		20% Non-fibrous (Other)	20.0000	
412-16B-Acoustical Wall Tile	WHITE 12 X 12 ACOUSTICAL WALL TILE W/ BROWN	Gray/White Fibrous Homogeneous	80% Cellulose	20% Non-fibrous (Other)	None Detected	
092206378-0032 412 16P Mactic	MASTIC	Brown		80% Matrix	None Detected	
412-16B-Mastic	WHITE 12 X 12 ACOUSTICAL WALL TILE W/ BROWN MASTIC	Brown Non-Fibrous Homogeneous		80% Matrix 20% Non-fibrous (Other)	None Detected	
412-16B-Compound	WHITE 12 X 12 ACOUSTICAL WALL	Beige Non-Fibrous		80% Ca Carbonate 20% Non-fibrous (Other)	None Detected	
092206378-0032B	TILE W/ BROWN MASTIC	Homogeneous				
412-17A-Acoustical Wall Tile	WHITE 12 X 12 ACOUSTICAL WALL TILE W/ BLACK	Gray/White Fibrous	80% Cellulose	20% Non-fibrous (Other)	None Detected	
092206378-0033	MASTIC	Homogeneous				
412-17A-Mastic	WHITE 12 X 12 ACOUSTICAL WALL TILE W/ BLACK	Brown Non-Fibrous Homogeneous		80% Matrix 20% Non-fibrous (Other)	None Detected	
	MASTIC	riomogeneous				
412-17B-Acoustical Wall Tile	WHITE 12 X 12 ACOUSTICAL WALL TILE W/ BLACK	Gray/White Fibrous Homogeneous	80% Cellulose	20% Non-fibrous (Other)	None Detected	
092206378-0034	MASTIC			000/ 14 / :		
412-17B-Mastic	WHITE 12 X 12 ACOUSTICAL WALL TILE W/ BLACK MASTIC	Brown Non-Fibrous Homogeneous		80% Matrix 20% Non-fibrous (Other)	None Detected	
412-18A-Acoustical	WHITE 12 X 12	Gray/White	30% Cellulose	35% Non-fibrous (Other)	None Detected	
Ceiling Tile	ACOUSTICAL CEILING TILE W/ BROWN MASTIC	Fibrous Homogeneous	35% Min. Wool			
412-18A-Mastic	WHITE 12 X 12	Brown		80% Matrix	None Detected	
092206378-0035A	ACOUSTICAL CEILING TILE W/ BROWN MASTIC	Non-Fibrous Homogeneous		20% Non-fibrous (Other)	-	
412-18B-Acoustical Ceiling Tile	WHITE 12 X 12 ACOUSTICAL CEILING TILE W/	Gray/White Fibrous Homogeneous	30% Cellulose 35% Min. Wool	35% Non-fibrous (Other)	None Detected	
092206378-0036	BROWN MASTIC	Duranti		000/ Markin	Maria Baranta	
412-18B-Mastic	WHITE 12 X 12 ACOUSTICAL CEILING TILE W/ BROWN MASTIC	Brown Non-Fibrous Homogeneous		80% Matrix 20% Non-fibrous (Other)	None Detected	



 EMSL Order:
 092206378

 Customer ID:
 GECN80

 Customer PO:
 \$1894-03-05

Project ID: SX-**-**

Test Report: Asbestos Analysis of Bulk Materials via EPA 600/R-93/116 Method using Polarized Light Microscopy

		Non-Asbestos			<u>Asbestos</u>	
Sample	Description	Appearance	% Fibrous % Non-Fibrous		% Type	
412-19A-Floor Tile	GRAY 9 X 9 FLOOR TILE W/ BLACK MASTIC	Gray Non-Fibrous Homogeneous		20% Ca Carbonate 50% Matrix 27% Non-fibrous (Other)	3% Chrysotile	
412-19A-Mastic	GRAY 9 X 9 FLOOR TILE W/ BLACK MASTIC	Black Non-Fibrous Homogeneous		80% Matrix 16% Non-fibrous (Other)	4% Chrysotile	
412-19B-Floor Tile	GRAY 9 X 9 FLOOR TILE W/ BLACK	Gray Non-Fibrous		20% Ca Carbonate 50% Matrix	3% Chrysotile	
⁰⁹²²⁰⁶³⁷⁸⁻⁰⁰³⁸ 412-19B-Mastic	MASTIC GRAY 9 X 9 FLOOR TILE W/ BLACK	Homogeneous Black Non-Fibrous		27% Non-fibrous (Other) 80% Matrix 16% Non-fibrous (Other)	4% Chrysotile	
092206378-0038A	MASTIC	Homogeneous				
412-20A 092206378-0039	CONCRETE	Gray Non-Fibrous Homogeneous		20% Quartz 50% Ca Carbonate 30% Non-fibrous (Other)	None Detected	
412-20B	CONCRETE	Gray		20% Quartz	None Detected	
092206378-0040	CONCRETE	Non-Fibrous Homogeneous		40% Ca Carbonate 40% Non-fibrous (Other)	None Betested	
412-21A-Membrane	ASPHALT SHEET ROOF CORE	White Non-Fibrous		80% Matrix 20% Non-fibrous (Other)	None Detected	
092206378-0041		Homogeneous				
412-21A-Tar Felt 1	ASPHALT SHEET ROOF CORE	Black Fibrous	10% Glass	80% Matrix 10% Non-fibrous (Other)	None Detected	
^{092206378-0041A} 412-21A-Tar Felt 2	ASPHALT SHEET ROOF CORE	Homogeneous Black Fibrous	10% Glass	20% Ca Carbonate 50% Matrix	None Detected	
092206378-0041B	NOOF CONE	Homogeneous		20% Non-fibrous (Other)		
412-21A-Tar Felt 3	ASPHALT SHEET ROOF CORE	Black Fibrous		100% Non-fibrous (Other)	None Detected	
092206378-0041C		Homogeneous				
412-21A-Silver Paint	ASPHALT SHEET ROOF CORE	Silver Non-Fibrous		80% Matrix 20% Non-fibrous (Other)	<1% Chrysotile	
	ACDUALT CUEFT	Homogeneous		OOO/ Madrice	Nama Data ata d	
412-21B-Membrane	ASPHALT SHEET ROOF CORE	White Non-Fibrous Homogeneous		80% Matrix 20% Non-fibrous (Other)	None Detected	
412-21B-Tar Felt 1	ASPHALT SHEET ROOF CORE	Black Fibrous	10% Glass	80% Matrix 10% Non-fibrous (Other)	None Detected	
092206378-0042A		Homogeneous		(-,		
412-21B-Tar Felt 2	ASPHALT SHEET ROOF CORE	Black Fibrous	10% Glass	20% Ca Carbonate 50% Matrix	None Detected	
092206378-0042B	4000441704557	Homogeneous	100/ 01	20% Non-fibrous (Other)		
412-21B-Tar Felt 3	ASPHALT SHEET ROOF CORE	Black Fibrous Homogeneous	10% Glass	80% Matrix 10% Non-fibrous (Other)	None Detected	
412-21B-Silver Paint	ASPHALT SHEET	Silver		80% Matrix	<1% Chrysotile	
092206378-0042D	ROOF CORE	Non-Fibrous Homogeneous		20% Non-fibrous (Other)	-1.70 Omysoure	
412-21C-Membrane	ASPHALT SHEET ROOF CORE	White Non-Fibrous		80% Matrix 20% Non-fibrous (Other)	None Detected	
092206378-0043		Homogeneous				
412-21C-Tar Felt 1	ASPHALT SHEET ROOF CORE	Black Fibrous	10% Glass	10% Ca Carbonate 50% Matrix	None Detected	
092206378-0043A		Homogeneous		30% Non-fibrous (Other)		
412-21C-Tar Felt 2	ASPHALT SHEET ROOF CORE	Black Fibrous	10% Glass	20% Ca Carbonate 50% Matrix	None Detected	
092206378-0043B		Homogeneous		20% Non-fibrous (Other)		



Project ID: SX-**-**

Test Report: Asbestos Analysis of Bulk Materials via EPA 600/R-93/116 Method using Polarized Light Microscopy

Sample	Description	Annogranco	<u>Non-Asb</u> % Fibrous	estos % Non-Fibrous	Asbestos % Type
•	•	Appearance Black	10% Glass		% Type None Detected
12-21C-Tar Felt 3	ASPHALT SHEET ROOF CORE	Fibrous Homogeneous	10% Glass	10% Ca Carbonate 70% Matrix 10% Non-fibrous (Other)	None Detected
12-21C-Silver Paint	ASPHALT SHEET ROOF CORE	Silver Non-Fibrous		80% Matrix 20% Non-fibrous (Other)	<1% Chrysotile
92206378-0043D		Homogeneous			
12-21D-Membrane	ASPHALT SHEET ROOF CORE	White Non-Fibrous		80% Matrix 20% Non-fibrous (Other)	None Detected
12-21D-Tar Felt 1	ASPHALT SHEET ROOF CORE	Homogeneous Black Fibrous	10% Glass	80% Matrix	None Detected
92206378-0044A	ROOF CORE	Homogeneous		10% Non-fibrous (Other)	
12-21D-Tar Felt 2	ASPHALT SHEET ROOF CORE	Black Fibrous	10% Glass	5% Ca Carbonate 80% Matrix	None Detected
92206378-0044B		Homogeneous		5% Non-fibrous (Other)	
·12-21D-Tar Felt 3	ASPHALT SHEET ROOF CORE	Black Fibrous Homogeneous	10% Glass	80% Matrix 10% Non-fibrous (Other)	None Detected
12-21D-Silver Paint	ASPHALT SHEET ROOF CORE	Silver Non-Fibrous		80% Matrix 20% Non-fibrous (Other)	<1% Chrysotile
92206378-0044D		Homogeneous			
12-22A-Silver Paint	ROOF PARAPET	Silver Non-Fibrous		80% Matrix 20% Non-fibrous (Other)	<1% Chrysotile
92206378-0045		Homogeneous			
12-22A-Membrane	ROOF PARAPET	White Non-Fibrous		80% Matrix 20% Non-fibrous (Other)	None Detected
92206378-0045A	DOOF DADADET	Homogeneous	50/ Class	OOO/ Madrin	None Detected
12-22A-Roofing	ROOF PARAPET	Black Non-Fibrous Homogeneous	5% Glass	80% Matrix 15% Non-fibrous (Other)	None Detected
12-22B-Membrane	ROOF PARAPET	White		80% Matrix	None Detected
92206378-0046		Non-Fibrous Homogeneous		20% Non-fibrous (Other)	20100100
12-22B-Silver Paint	ROOF PARAPET	Silver Non-Fibrous		80% Matrix 20% Non-fibrous (Other)	<1% Chrysotile
92206378-0046A		Homogeneous			
12-22B-Roofing	ROOF PARAPET	Black Non-Fibrous	5% Glass	80% Matrix 15% Non-fibrous (Other)	None Detected
92206378-0046B	D005 D4 D4 D5T	Homogeneous	100/ 01	000/ 14 . :	N 5 / / /
12-22B-Tar Felt	ROOF PARAPET	Black Fibrous Homogeneous	10% Glass	80% Matrix 10% Non-fibrous (Other)	None Detected
12-23A-Silver Paint	ROOF	Silver		80% Matrix	2% Chrysotile
92206378-0047	PENETRATION MASTIC *(SAMPLE GROUP)	Non-Fibrous Homogeneous		18% Non-fibrous (Other)	,
12-23A-Mastic	ROOF PENETRATION	Black Fibrous	5% Glass	10% Ca Carbonate 70% Matrix	8% Chrysotile
02206378-0047A	MASTIC *(SAMPLE GROUP)	Homogeneous		7% Non-fibrous (Other)	
12-23B	ROOF PENETRATION				Positive Stop (Not Analyzed)
92206378-0048	MASTIC *(SAMPLE GROUP)				
12-24A-Silver Paint	ROOF PARAPET CAP *(SAMPLE	Silver Non-Fibrous	8% Glass	70% Matrix 19% Non-fibrous (Other)	3% Chrysotile
92206378-0049 Result includes a small amou	GROUP) unt of inseparable attached ma	Homogeneous terial		•	



Project ID: SX-**-**

Test Report: Asbestos Analysis of Bulk Materials via EPA 600/R-93/116 Method using Polarized Light Microscopy

			Non-Ask	<u>oestos</u>	<u>Asbestos</u>	
Sample	Description	Appearance	% Fibrous	% Non-Fibrous	% Type	
412-24A-Roofing	ROOF PARAPET CAP *(SAMPLE GROUP)	Gray/Black Non-Fibrous Homogeneous		12% Ca Carbonate 65% Matrix 15% Non-fibrous (Other)	8% Chrysotile	
412-24A-Tar	ROOF PARAPET CAP *(SAMPLE	Black Non-Fibrous		90% Matrix 10% Non-fibrous (Other)	None Detected	
092206378-0049B	GROUP)	Homogeneous				
412-24A-Felt	ROOF PARAPET CAP *(SAMPLE	Black Fibrous	30% Glass	60% Matrix 10% Non-fibrous (Other)	None Detected	
092206378-0049C	GROUP)	Homogeneous			D ''' O' (1) (A 1 1)	
412-24B 092206378-0050	ROOF PARAPET CAP *(SAMPLE GROUP)				Positive Stop (Not Analyzed)	
412-25A-Membrane	ROOF PARAPET	White		10% Ca Carbonate	None Detected	
092206378-0051		Non-Fibrous Homogeneous		80% Matrix 10% Non-fibrous (Other)		
412-25A-Silver Paint	ROOF PARAPET	Silver Non-Fibrous		70% Matrix 28% Non-fibrous (Other)	2% Chrysotile	
092206378-0051A		Homogeneous				
412-25A-Roofing	ROOF PARAPET	Black Non-Fibrous	15% Glass	10% Ca Carbonate 65% Matrix	None Detected	
092206378-0051B	DOOF DADADET	Homogeneous		10% Non-fibrous (Other)	Nama Data ata d	
412-25A-Tar 092206378-0051C	ROOF PARAPET	Black Non-Fibrous Homogeneous		90% Matrix 10% Non-fibrous (Other)	None Detected	
412-25A-Felt	ROOF PARAPET	Black	50% Glass	40% Matrix	None Detected	
092206378-0051D		Non-Fibrous Homogeneous	0070 0.000	10% Non-fibrous (Other)	7.0.10 20.00.00	
412-25B-Membrane	ROOF PARAPET	White Non-Fibrous		5% Quartz 10% Ca Carbonate 60% Matrix	None Detected	
092206378-0052		Homogeneous		25% Non-fibrous (Other)		
412-25B-Silver Paint	ROOF PARAPET	Silver Non-Fibrous		80% Matrix 18% Non-fibrous (Other)	2% Chrysotile	
092206378-0052A		Homogeneous				
412-25B-Roofing	ROOF PARAPET	Black Fibrous	15% Glass	5% Ca Carbonate 60% Matrix	None Detected	
092206378-0052B		Homogeneous		20% Non-fibrous (Other)		
412-25B-Tar 092206378-0052C	ROOF PARAPET	Black Non-Fibrous Homogeneous		90% Matrix 10% Non-fibrous (Other)	None Detected	
412-26A-Silver Paint	ROOF	Silver		80% Matrix	2% Chrysotile	
092206378-0053	PENETRATION MASTIC *(SAMPLE GROUP)	Non-Fibrous Homogeneous		18% Non-fibrous (Other)	270 Omysourc	
412-26A-Tar	ROOF	Black		90% Matrix	None Detected	
092206378-0053A	PENETRATION MASTIC *(SAMPLE	Non-Fibrous Homogeneous		10% Non-fibrous (Other)	None Detected	
	GROUP)					
412-26A-Mastic	ROOF PENETRATION	Black Non-Fibrous		80% Matrix 14% Non-fibrous (Other)	6% Chrysotile	
092206378-0053B	MASTIC *(SAMPLE GROUP)	Homogeneous				
412-26B	ROOF PENETRATION				Positive Stop (Not Analyzed)	
092206378-0054	MASTIC *(SAMPLE GROUP)					

Project ID: SX-**-**

Test Report: Asbestos Analysis of Bulk Materials via EPA 600/R-93/116 Method using Polarized Light Microscopy

			Non-Asbe	<u>stos</u>	Asbestos
Sample	Description	Appearance	% Fibrous	% Non-Fibrous	% Type
412-27A-Membrane	GRAY PARAPET CAP SEALANT	White Fibrous	10% Cellulose 10% Synthetic	60% Matrix 20% Non-fibrous (Other)	None Detected
092206378-0055		Homogeneous			
412-27A-Sealant	GRAY PARAPET CAP SEALANT	Gray Non-Fibrous		15% Ca Carbonate 60% Matrix	None Detected
092206378-0055A		Homogeneous		25% Non-fibrous (Other)	
412-27B-Membrane	GRAY PARAPET CAP SEALANT	White Non-Fibrous	15% Cellulose 10% Synthetic	60% Matrix 15% Non-fibrous (Other)	None Detected
092206378-0056		Homogeneous			
412-27B-Sealant	GRAY PARAPET CAP SEALANT	Gray Non-Fibrous	3% Cellulose	10% Ca Carbonate 70% Matrix	None Detected
092206378-0056A		Homogeneous		17% Non-fibrous (Other)	
412-28A	CHIMNEY FLUE PIPE	Peach Non-Fibrous		30% Quartz 70% Non-fibrous (Other)	None Detected
092206378-0057		Homogeneous			
412-28B	CHIMNEY FLUE PIPE	Peach Non-Fibrous		30% Quartz 70% Non-fibrous (Other)	None Detected
092206378-0058	OLUMNEY MODES	Homogeneous		25% Overte	Nama Data da d
412-29A 092206378-0059	CHIMNEY MORTAR	Gray Non-Fibrous Homogeneous		25% Quartz 30% Ca Carbonate 45% Non-fibrous (Other)	None Detected
	OLUMNEY MODEAD			, ,	Non- Detected
412-29B 092206378-0060	CHIMNEY MORTAR	Gray Non-Fibrous Homogeneous		25% Quartz 30% Ca Carbonate 45% Non-fibrous (Other)	None Detected
	CDAY EL OCK		000/ 0-11-1	` '	Name Detected
412-30A 092206378-0061	GRAY FLOCK INSULATION	Gray Fibrous Homogeneous	80% Cellulose	20% Non-fibrous (Other)	None Detected
-	CDAY EL OCK		000/ 0-11-1	200/ Nam Sharra (Othern)	Name Detected
412-30B 092206378-0062	GRAY FLOCK INSULATION	Gray Fibrous Homogeneous	80% Cellulose	20% Non-fibrous (Other)	None Detected
412-30C	GRAY FLOCK	Gray	70% Cellulose	10% Non-fibrous (Other)	None Detected
092206378-0063	INSULATION	Fibrous Homogeneous	20% Min. Wool	10 % Non-librous (Other)	None Beleated
412-31A-Plaster	PLASTER	Gray		20% Quartz	None Detected
092206378-0064	LOCIEN	Non-Fibrous Homogeneous		35% Ca Carbonate 45% Non-fibrous (Other)	None Belodeu
412-31A-Skim Coat	PLASTER	White		30% Quartz	None Detected
092206378-0064A		Non-Fibrous Homogeneous		35% Ca Carbonate 35% Non-fibrous (Other)	
412-31B	PLASTER	Gray Non-Fibrous		30% Quartz 35% Ca Carbonate	None Detected
092206378-0065		Homogeneous		35% Non-fibrous (Other)	
412-31C-Plaster	PLASTER	Gray Non-Fibrous		25% Quartz 40% Ca Carbonate	None Detected
092206378-0066		Homogeneous		35% Non-fibrous (Other)	
412-31C-Skim Coat	PLASTER	White Non-Fibrous		25% Quartz 35% Ca Carbonate	None Detected
092206378-0066A		Homogeneous		40% Non-fibrous (Other)	
412-31D-Plaster	PLASTER	Gray Non-Fibrous		25% Quartz 40% Ca Carbonate	None Detected
092206378-0067		Homogeneous		35% Non-fibrous (Other)	
412-31D-Skim Coat	PLASTER	White Non-Fibrous		30% Quartz 35% Ca Carbonate	None Detected
092206378-0067A		Homogeneous		35% Non-fibrous (Other)	
412-31E-Plaster	PLASTER	Gray Non-Fibrous		25% Quartz 40% Ca Carbonate	None Detected
092206378-0068		Homogeneous		35% Non-fibrous (Other)	



Project ID: SX-**-**

Test Report: Asbestos Analysis of Bulk Materials via EPA 600/R-93/116 Method using Polarized Light Microscopy

_			·	sbestos	<u>Asbestos</u>
Sample	Description	Appearance	% Fibrous	% Non-Fibrous	% Type
412-31E-Skim Coat	PLASTER	White Non-Fibrous Homogeneous		30% Quartz 35% Ca Carbonate 35% Non-fibrous (Other)	None Detected
412-31F	PLASTER	Gray Non-Fibrous		25% Quartz 40% Ca Carbonate	None Detected
092206378-0069		Homogeneous		35% Non-fibrous (Other)	
412-31G	PLASTER	Gray Non-Fibrous		25% Quartz 40% Ca Carbonate	None Detected
092206378-0070		Homogeneous		35% Non-fibrous (Other)	
412-32A-Gypsum Board	GYPSUM BOARD W/ JOINT COMPOUND	White Non-Fibrous		80% Gypsum 20% Non-fibrous (Other)	None Detected
092206378-0071		Homogeneous			
412-32A-Joint Compound 1	GYPSUM BOARD W/ JOINT COMPOUND	White Non-Fibrous Homogeneous		80% Ca Carbonate 20% Non-fibrous (Other)	None Detected
092206378-0071A 412-32A-Joint	GYPSUM BOARD W/	White		80% Ca Carbonate	None Detected
Compound 2	JOINT COMPOUND	Non-Fibrous Homogeneous		20% Non-fibrous (Other)	None Detected
092206378-0071B					
412-32B-Gypsum Board	GYPSUM BOARD W/ JOINT COMPOUND	White Non-Fibrous		80% Gypsum 20% Non-fibrous (Other)	None Detected
092206378-0072		Homogeneous			
412-32B-Joint Compound 1	GYPSUM BOARD W/ JOINT COMPOUND	White Non-Fibrous		80% Ca Carbonate 20% Non-fibrous (Other)	None Detected
092206378-0072A		Homogeneous			
412-32B-Joint	GYPSUM BOARD W/	White		80% Ca Carbonate	None Detected
Compound 2	JOINT COMPOUND	Non-Fibrous Homogeneous		20% Non-fibrous (Other)	
092206378-0072B					
412-33A	WALL TEXTURE	White Non-Fibrous		70% Ca Carbonate 30% Non-fibrous (Other)	None Detected
092206378-0073	WALL TEXTUDE	Homogeneous		00% 0 . 0 . 1	N D. tt. I
412-33B 092206378-0074	WALL TEXTURE	White Non-Fibrous Homogeneous		80% Ca Carbonate 20% Non-fibrous (Other)	None Detected
412-33C	WALL TEXTURE	White		80% Ca Carbonate	None Detected
092206378-0075	WILL FEXTORE	Non-Fibrous Homogeneous		20% Non-fibrous (Other)	None Beleeved
412-34A-Gypsum Board	GYPSUM BOARD W/ JOINT COMPOUND	White Non-Fibrous		80% Gypsum 20% Non-fibrous (Other)	None Detected
092206378-0076		Homogeneous			
412-34A-Joint Compound 1	GYPSUM BOARD W/ JOINT COMPOUND	White Non-Fibrous		80% Ca Carbonate 20% Non-fibrous (Other)	None Detected
092206378-0076A		Homogeneous			
412-34A-Joint	GYPSUM BOARD W/	White		80% Ca Carbonate	None Detected
Compound 2	JOINT COMPOUND	Non-Fibrous Homogeneous		20% Non-fibrous (Other)	None Detected
092206378-0076B					
412-34B-Gypsum Board	GYPSUM BOARD W/ JOINT COMPOUND	White Non-Fibrous		80% Gypsum 20% Non-fibrous (Other)	None Detected
092206378-0077		Homogeneous			
412-34B-Joint Compound 1	GYPSUM BOARD W/ JOINT COMPOUND	White Non-Fibrous Homogeneous		80% Ca Carbonate 20% Non-fibrous (Other)	None Detected
092206378-0077A		. iomogonoodo			

Project ID: SX-**-**

Test Report: Asbestos Analysis of Bulk Materials via EPA 600/R-93/116 Method using Polarized Light Microscopy

			Non-Asbe	estos	Asbestos
Sample	Description	Appearance	% Fibrous	% Non-Fibrous	% Type
412-34B-Joint Compound 2	GYPSUM BOARD W/ JOINT COMPOUND	White Non-Fibrous Homogeneous		80% Ca Carbonate 20% Non-fibrous (Other)	None Detected
092206378-0077B					
412-34C-Gypsum Board	GYPSUM BOARD W/ JOINT COMPOUND	White Non-Fibrous		80% Gypsum 20% Non-fibrous (Other)	None Detected
092206378-0078		Homogeneous			
412-34C-Joint Compound 1	GYPSUM BOARD W/ JOINT COMPOUND	White Non-Fibrous Homogeneous		80% Ca Carbonate 20% Non-fibrous (Other)	None Detected
092206378-0078A					
412-34C-Joint Compound 2	GYPSUM BOARD W/ JOINT COMPOUND	White Non-Fibrous Homogeneous		80% Ca Carbonate 20% Non-fibrous (Other)	None Detected
092206378-0078B					
412-34D-Gypsum Board	GYPSUM BOARD W/ JOINT COMPOUND	White Non-Fibrous Homogeneous	5% Cellulose <1% Glass	80% Gypsum 15% Non-fibrous (Other)	None Detected
412-34D-Joint	GYPSUM BOARD W/	White		80% Ca Carbonate	None Detected
Compound 1	JOINT COMPOUND	Non-Fibrous Homogeneous		20% Non-fibrous (Other)	None Beleded
092206378-0079A		-			
412-34D-Joint	GYPSUM BOARD W/	White		80% Ca Carbonate	None Detected
Compound 2	JOINT COMPOUND	Non-Fibrous Homogeneous		20% Non-fibrous (Other)	
092206378-0079B	GYPSUM BOARD W/	White		80% Gypsum	None Detected
412-34E-Gypsum Board	JOINT COMPOUND	Non-Fibrous Homogeneous		20% Non-fibrous (Other)	None Detected
412-34E-Joint	GYPSUM BOARD W/	White		80% Ca Carbonate	None Detected
Compound 1	JOINT COMPOUND	Non-Fibrous Homogeneous		20% Non-fibrous (Other)	
092206378-0080A					
412-34E-Joint Compound 2	GYPSUM BOARD W/ JOINT COMPOUND	White Non-Fibrous		80% Ca Carbonate 20% Non-fibrous (Other)	None Detected
092206378-0080B		Homogeneous			
412-35A	WALL TEXTURE	White Non-Fibrous		80% Ca Carbonate 20% Non-fibrous (Other)	None Detected
092206378-0081		Homogeneous			
412-35B	WALL TEXTURE	White Non-Fibrous		80% Ca Carbonate 20% Non-fibrous (Other)	None Detected
092206378-0082		Homogeneous			
412-35C 092206378-0083	WALL TEXTURE	White Non-Fibrous		80% Ca Carbonate 20% Non-fibrous (Other)	None Detected
	WALL TEXTURE	Homogeneous White		60% Ca Carbonate	None Detected
412-35D 092206378-0084	WALLTEXTURE	Non-Fibrous Homogeneous		40% Non-fibrous (Other)	None Detected
412-35E	WALL TEXTURE	White Non-Fibrous		80% Ca Carbonate 20% Non-fibrous (Other)	None Detected
092206378-0085		Homogeneous			
412-35F	WALL TEXTURE	White Non-Fibrous		80% Ca Carbonate 20% Non-fibrous (Other)	None Detected
092206378-0086		Homogeneous		· · ·	
412-35G	WALL TEXTURE	White Non-Fibrous		80% Ca Carbonate 20% Non-fibrous (Other)	None Detected
092206378-0087		Homogeneous			

Project ID: SX-**-**

Test Report: Asbestos Analysis of Bulk Materials via EPA 600/R-93/116 Method using Polarized Light Microscopy

			Non-Asbes	stos	<u>Asbestos</u>
Sample	Description	Appearance	% Fibrous	% Non-Fibrous	% Type
412-36A-Gypsum	GYPSUM BOARD W/ JOINT COMPOUND	White Non-Fibrous Homogeneous	2% Cellulose	80% Gypsum 18% Non-fibrous (Other)	None Detected
412-36A-Joint Compound 1	GYPSUM BOARD W/ JOINT COMPOUND	White Non-Fibrous Homogeneous	4% Cellulose	80% Ca Carbonate 14% Non-fibrous (Other)	2% Chrysotile
092206378-0088A					
412-36A-Joint Compound 2	GYPSUM BOARD W/ JOINT COMPOUND	Beige Non-Fibrous Homogeneous		70% Ca Carbonate 28% Non-fibrous (Other)	2% Chrysotile
412-36B-Gypsum Board	GYPSUM BOARD W/	White	5% Cellulose	80% Gypsum	None Detected
092206378-0089	JOINT COMPOUND	Non-Fibrous Homogeneous	on centiose	15% Non-fibrous (Other)	None Beledied
412-36B-Joint Compound 1	GYPSUM BOARD W/ JOINT COMPOUND	White Non-Fibrous Homogeneous		80% Ca Carbonate 18% Non-fibrous (Other)	2% Chrysotile
092206378-0089A					
412-36B-Joint Compound 2	GYPSUM BOARD W/ JOINT COMPOUND	Beige Non-Fibrous Homogeneous		70% Ca Carbonate 28% Non-fibrous (Other)	2% Chrysotile
092206378-0089B					
412-36C-Gypsum Board	GYPSUM BOARD W/ JOINT COMPOUND	White Non-Fibrous	5% Cellulose	80% Gypsum 15% Non-fibrous (Other)	None Detected
092206378-0090		Homogeneous			
412-36C-Joint Compound 1	GYPSUM BOARD W/ JOINT COMPOUND	White Non-Fibrous Homogeneous	3% Cellulose	80% Ca Carbonate 15% Non-fibrous (Other)	2% Chrysotile
092206378-0090A		<u> </u>			
412-36C-Joint Compound 2	GYPSUM BOARD W/ JOINT COMPOUND	Beige Non-Fibrous Homogeneous		80% Ca Carbonate 18% Non-fibrous (Other)	2% Chrysotile
092206378-0090B		riomogeneous			
412-37A	WALL TEXTURE	White Non-Fibrous		5% Quartz 70% Ca Carbonate	2% Chrysotile
092206378-0091		Homogeneous		23% Non-fibrous (Other)	
412-37B	WALL TEXTURE	Beige Non-Fibrous		80% Ca Carbonate 18% Non-fibrous (Other)	2% Chrysotile
092206378-0092 412-37C	WALL TEXTURE	Homogeneous Beige Non-Fibrous	5% Cellulose	70% Ca Carbonate 23% Non-fibrous (Other)	2% Chrysotile
092206378-0093		Homogeneous		2070 (1011-1101003 (011161)	
412-37D	WALL TEXTURE	White Non-Fibrous		80% Ca Carbonate 20% Non-fibrous (Other)	None Detected
092206378-0094		Homogeneous			
412-37E	WALL TEXTURE	Beige Non-Fibrous		70% Ca Carbonate 30% Non-fibrous (Other)	<1% Chrysotile
092206378-0095		Homogeneous			
412-38A 092206378-0096	FIRE BRICK * (SAMPLE GROUP)	Tan/White Non-Fibrous		40% Quartz 60% Non-fibrous (Other)	None Detected
	FIRE BRICK *	Homogeneous Top/M/bito		40% Quartz	None Detected
412-38B 092206378-0097	(SAMPLE GROUP)	Tan/White Non-Fibrous Homogeneous		40% Quartz 60% Non-fibrous (Other)	None Detected
412-39A-Brick	FIRE BRICK MORTAR	Tan Non-Fibrous		40% Quartz 60% Non-fibrous (Other)	None Detected
092206378-0098		Homogeneous		,	

Project ID: SX-**-**

Test Report: Asbestos Analysis of Bulk Materials via EPA 600/R-93/116 Method using Polarized Light Microscopy

			Non-Asbe	estos	<u>Asbestos</u>
Sample	Description	Appearance	% Fibrous	% Non-Fibrous	% Type
412-39A-Mortar	FIRE BRICK MORTAR	Gray Non-Fibrous		30% Quartz 50% Ca Carbonate	None Detected
092206378-0098A		Homogeneous		20% Non-fibrous (Other)	
412-39B-Brick	FIRE BRICK MORTAR	Tan Non-Fibrous		40% Quartz 60% Non-fibrous (Other)	None Detected
092206378-0099		Homogeneous			
412-39B-Mortar 1	FIRE BRICK MORTAR	Gray Non-Fibrous		30% Quartz 50% Ca Carbonate	None Detected
092206378-0099A		Homogeneous		20% Non-fibrous (Other)	
412-39B-Mortar 2	FIRE BRICK MORTAR	Brown Non-Fibrous		40% Quartz 40% Ca Carbonate	None Detected
092206378-0099B		Homogeneous		20% Non-fibrous (Other)	
412-40A	CERAMIC TILE MORTAR	Gray Non-Fibrous		40% Quartz 40% Ca Carbonate	None Detected
092206378-0100		Homogeneous		20% Non-fibrous (Other)	
412-40B	CERAMIC TILE MORTAR	Gray Non-Fibrous		40% Quartz 40% Ca Carbonate	None Detected
092206378-0101		Homogeneous		20% Non-fibrous (Other)	
412-41A	STUCCO	Gray Non-Fibrous		30% Quartz 45% Ca Carbonate	None Detected
092206378-0102		Homogeneous		25% Non-fibrous (Other)	
412-41B	STUCCO	Gray Non-Fibrous		25% Quartz 35% Ca Carbonate	None Detected
092206378-0103		Homogeneous		40% Non-fibrous (Other)	
412-41C	STUCCO	Gray Non-Fibrous		30% Quartz 45% Ca Carbonate	None Detected
092206378-0104		Homogeneous		25% Non-fibrous (Other)	
412-41D 092206378-0105	STUCCO	Gray Non-Fibrous		30% Quartz 50% Ca Carbonate	None Detected
	0711000	Homogeneous		20% Non-fibrous (Other)	
412-41E 092206378-0106	STUCCO	Gray Non-Fibrous Homogeneous		30% Quartz 50% Ca Carbonate 20% Non-fibrous (Other)	None Detected
	EVERIOR DAINE			,	New Peterted
412-42A 092206378-0107	EXTERIOR PAINT	White Non-Fibrous Homogeneous		90% Matrix 10% Non-fibrous (Other)	None Detected
	EXTERIOR PAINT	White		90% Matrix	None Detected
412-42B 092206378-0108	EXTERIOR PAINT	Non-Fibrous Homogeneous		10% Non-fibrous (Other)	None Detected
412-42C	EXTERIOR PAINT	White		90% Matrix	None Detected
412-42C 092206378-0109	LATERIOR PAINT	Non-Fibrous Homogeneous		10% Non-fibrous (Other)	None Defected
412-43A	CONCRETE	Tan		50% Quartz	None Detected
092206378-0110	CONCILIE	Non-Fibrous Homogeneous		30% Ca Carbonate 20% Non-fibrous (Other)	None Detected
412-43B	CONCRETE	Tan		50% Quartz	None Detected
092206378-0111	CONONLIE	Non-Fibrous Homogeneous		30% Qualiz 30% Ca Carbonate 20% Non-fibrous (Other)	None Detected
412-44A-Vapor Barrier	BLACK ASPHALT VAPOR BARRIER	Black Fibrous	70% Cellulose	30% Non-fibrous (Other)	None Detected
092206378-0112	., a OILD/MANER	Homogeneous			
412-44A-Tar	BLACK ASPHALT VAPOR BARRIER	Black Non-Fibrous		80% Matrix 20% Non-fibrous (Other)	None Detected
092206378-0112A	5 5	Homogeneous		25.5.15.1.15.1646 (64161)	
412-44B-Vapor Barrier	BLACK ASPHALT VAPOR BARRIER	Black Fibrous	70% Cellulose	30% Non-fibrous (Other)	None Detected
092206378-0113		Homogeneous			



Project ID: SX-**-**

Test Report: Asbestos Analysis of Bulk Materials via EPA 600/R-93/116 Method using Polarized Light Microscopy

	Non-Asbestos		<u>Asbestos</u>		
Sample	Description	Appearance	% Fibrous	% Non-Fibrous	% Type
412-44B-Tar	BLACK ASPHALT VAPOR BARRIER	Black Non-Fibrous Homogeneous		80% Matrix 20% Non-fibrous (Other)	None Detected
412-45A 092206378-0114	GRAY HVAC DUCT PAPER *(SAMPLE GROUP)	Gray Fibrous Homogeneous	5% Cellulose	35% Non-fibrous (Other)	60% Chrysotile
412-45B 092206378-0115	GRAY HVAC DUCT PAPER *(SAMPLE GROUP)				Positive Stop (Not Analyzed)
412-45C 092206378-0116	GRAY HVAC DUCT PAPER *(SAMPLE GROUP)				Positive Stop (Not Analyzed)
412-46A 092206378-0117	ORANGE FIBER DUCT	Orange Fibrous Homogeneous	90% Min. Wool	10% Non-fibrous (Other)	None Detected
412-46B 092206378-0118	ORANGE FIBER DUCT	Orange Fibrous Homogeneous	90% Min. Wool	10% Non-fibrous (Other)	None Detected
412-46C 092206378-0119	ORANGE FIBER DUCT	Orange Fibrous Homogeneous	90% Min. Wool	10% Non-fibrous (Other)	None Detected
412-47A-Roofing	ROLLED ASPHALT SHEET ROOFING * (SAMPLE GROUP)	Black Fibrous Homogeneous	35% Cellulose	50% Matrix 15% Non-fibrous (Other)	None Detected
412-47A-Felt	ROLLED ASPHALT SHEET ROOFING * (SAMPLE GROUP)	Black Fibrous Homogeneous	35% Cellulose	50% Matrix 15% Non-fibrous (Other)	None Detected
412-47B-Roofing	ROLLED ASPHALT SHEET ROOFING * (SAMPLE GROUP)	Black Fibrous Homogeneous	35% Cellulose	65% Non-fibrous (Other)	None Detected
412-47B-Felt 092206378-0121A	ROLLED ASPHALT SHEET ROOFING * (SAMPLE GROUP)	Black Fibrous Homogeneous	35% Cellulose	65% Non-fibrous (Other)	None Detected

Analyst(s)

Brianne Franquelin (9)

Cecilia Yu (36)

David Nguyen (60)

Karina Martinez (33)

Stacy Trinh Le (85)

Xeena Paul (11)

Cecilia Yu, Laboratory Manager or Other Approved Signatory

EMSL maintains liability limited to cost of analysis. Interpretation and use of test results are the responsibility of the client. This report relates only to the samples reported above, and may not be reproduced, except in full, without written approval by EMSL. EMSL bears no responsibility for sample collection activities or analytical method limitations. The report reflects the samples as received. Results are generated from the field sampling data (sampling volumes and areas, locations, etc.) provided by the client on the Chain of Custody. Samples are within quality control criteria and met method specifications unless otherwise noted. The above analyses were performed in general compliance with Appendix E to Subpart E of 40 CFR (previously EPA 600/M4-82-020 "Interim Method") but augmented with procedures outlined in the 1993 ("final") version of the method. This report must not be used by the client to claim product certification, approval, or endorsement by NVLAP, NIST or any agency of the federal government. Non-friable organically bound materials present a problem matrix and therefore EMSL recommends gravimetric reduction prior to analysis . Unless requested by the client, building materials manufactured with multiple layers (i.e. linoleum, wallboard, etc.) are reported as a single sample. Estimation of uncertainty is available on request.

Samples analyzed by EMSL Analytical, Inc San Leandro, CA NVLAP Lab Code 101048-3, WA C884



Attention: Chris Giuntoli

Suite 800

EMSL Order: 092206378

Customer ID: GECN80

Customer PO: S1894-03-05

Project ID: SX-**-**

Phone: (775) 685-6116

Fax: (916) 852-9132

Received: 03/21/2022 9:00 AM

Analysis Date: 04/12/2022

Collected: 03/16/2022 - 03/17/2022

Rancho Cordova, CA 95742

Geocon Consultants, Inc.

3160 Gold Valley Drive

Project: YREKA - CARNEGIE / S1894-03-05 (SX-**-**)

Test Report: Asbestos Analysis of Bulk Materials via EPA 600/R-93/116 Method using Polarized Light Microscopy. Quantitation using 400 Point Count Procedure

Non-Asbestos **Asbestos** Sample Description Appearance % Fibrous % Non-Fibrous % Type 412-36A-Joint GYPSUM BOARD W/ White 100.0% Non-fibrous (Other) <0.25% Chrysotile JOINT COMPOUND Non-Fibrous Compound 1 Homogeneous 092206378-0088A 100.0% Non-fibrous (Other) Beige 412-36A-Joint GYPSUM BOARD W/ <0.25% Chrysotile JOINT COMPOUND Non-Fibrous Compound 2 Homogeneous 092206378-0088B White 99.50% Non-fibrous (Other) 0.50% Chrysotile 412-36B-Joint GYPSUM BOARD W/ JOINT COMPOUND Non-Fibrous Compound 1 092206378-0089A Homogeneous 0.50%Chrysotile Beige 99.50% Non-fibrous (Other) 412-36B-Joint GYPSUM BOARD W/ JOINT COMPOUND Non-Fibrous Compound 2 092206378-0089B Homogeneous White 100.0% Non-fibrous (Other) 412-36C-Joint GYPSUM BOARD W/ <0.25% Chrysotile JOINT COMPOUND Non-Fibrous Compound 1 092206378-0090A Homogeneous 412-36C-Joint GYPSUM BOARD W/ White/Beige 99.75% Non-fibrous (Other) 0.25% Chrysotile JOINT COMPOUND Non-Fibrous Compound 2 Homogeneous 092206378-0090B WALL TEXTURE White 100.0% Non-fibrous (Other) <0.25% Chrysotile 412-37A Non-Fibrous 092206378-0091 Homogeneous WALL TEXTURE 412-37B Beige 99.50% Non-fibrous (Other) 0.50% Chrysotile 092206378-0092 Non-Fibrous Homogeneous WALL TEXTURE 100.0% Non-fibrous (Other) 412-37C Beige <0.25% Chrysotile Non-Fibrous 092206378-0093 Homogeneous WALL TEXTURE Beige 99.50% Non-fibrous (Other) 0.50% Chrysotile 412-37E Non-Fibrous 092206378-0095 Homogeneous

EMSL maintains liability limited to cost of analysis. Interpretation and use of test results are the responsibility of the client. This report relates only to the samples reported above, and may not be reproduced, except in full, without written approval by EMSL. EMSL bears no responsibility for sample collection activities or analytical method limitations. The report reflects the samples as received. Results are generated from the field sampling data (sampling volumes and areas, locations, etc.) provided by the client on the Chain of Custody. Samples are within quality control criteria and met method specifications unless otherwise noted. The above analyses were performed in general compliance with Appendix E to Subpart E of 40 CFR (previously EPA 600/M4-82-020 "Interim Method") but augmented with procedures outlined in the 1993 ("final") version of the method. This report must not be used by the client to claim product certification, approval, or endorsement by NVLAP, NIST or any agency of the federal government. Non-friable organically bound materials present a problem matrix and therefore EMSL recommends gravimetric reduction prior to analysis. Unless requested by the client, building materials manufactured with multiple layers (i.e. linoleum, wallboard, etc.) are reported as a single sample. Estimation of uncertainty is available on request.

Samples analyzed by EMSL Analytical, Inc San Leandro, CA NVLAP Lab Code 101048-3, WA C884

Initial report from: 04/12/2022 15:20:11



EMSL Order: 092206378
Customer ID: GECN80
Customer PO: S1894-03-05
Project ID: SX-**-**

Phone: (775) 685-6116 Fax: (916) 852-9132

Received: 03/21/2022 9:00 AM

Analysis Date: 04/12/2022

Collected: 03/16/2022 - 03/17/2022

Attention: Chris Giuntoli

Geocon Consultants, Inc. 3160 Gold Valley Drive

Suite 800

Rancho Cordova, CA 95742

Project: YREKA - CARNEGIE / S1894-03-05 (SX-**-**)

Test Report: Asbestos Analysis of Bulk Materials via EPA 600/R-93/116 Method using Polarized Light Microscopy. Quantitation using 400 Point Count Procedure

Non-Asbestos Asbestos

Sample Description Appearance % Fibrous % Non-Fibrous % Type

Analyst(s)

Jose Madrid (10)

Coly

Cecilia Yu, Laboratory Manager or other approved signatory

EMSL maintains liability limited to cost of analysis. Interpretation and use of test results are the responsibility of the client. This report relates only to the samples reported above, and may not be reproduced, except in full, without written approval by EMSL. EMSL bears no responsibility for sample collection activities or analytical method limitations. The report reflects the samples as received. Results are generated from the field sampling data (sampling volumes and areas, locations, etc.) provided by the client on the Chain of Custody. Samples are within quality control criteria and met method specifications unless otherwise noted. The above analyses were performed in general compliance with Appendix E to Subpart E of 40 CFR (previously EPA 600/M4-82-020 "Interim Method") but augmented with procedures outlined in the 1993 ("final") version of the method. This report must not be used by the client to claim product certification, approval, or endorsement by NVLAP, NIST or any agency of the federal government. Non-friable organically bound materials present a problem matrix and therefore EMSL recommends gravimetric reduction prior to analysis. Unless requested by the client, building materials manufactured with multiple layers (i.e. linoleum, wallboard, etc.) are reported as a single sample. Estimation of uncertainty is available on request.

Samples analyzed by EMSL Analytical, Inc San Leandro, CA NVLAP Lab Code 101048-3, WA C884



Asbestos Chain of Custody (Air, Bulk, Soil)

EMSL Order Number / Lab Use Only

EMSL Analytical, Inc. 464 McCormick Street San Leandro CA 94577

#092206378

PHONE: (510) 895-3675
EMAIL: sanleandrolab@emsl.com

Customer ID:				Billing ID	e same as Report-To l			
	ocon Consultants, Inc.			Compar	u Namai	no Cuatorna		_
tar Control Name				Billing C Street A	Same	as Customer		
Street Address: 3160	is Giuntoli	000		Street A				
City, State, Zip: Pan	0 Gold Valley Drive, Suit			E City Ste				Country
City, State, Zip. Ran	cho Cordova, CA 95742	Country:	US	City, Sta	te, Zip:			Country:
	-685-6116							
Email(s) for Report: giu	intoli@geoconinc.com			Email(s)	for Invoice: giunto	oli@geoconinc.com	1	
			Project In	formation		18 1		
Project Name/No: YREKA	-CORNEGIE	51894-	-03-	55		Purchase Order:		
EMSL LIMS Project ID: If applicable, EMSL will				US State who	ere CA	State of Connecticut (CT) n	nust select project	location:
rovide)		Complet D. Classe		samples colle	cted: CA	✓ Commercial (Taxa	able) Resi	dential (Non-Taxable
Chris	s Giuntoli	Sampled By Signature	hu	The	en a		in Ship	
			Tum-Around	d-Time (TAT)			
3 Hour	6 Hour 24 Hour	32 Hour	48 He	our	72 Hour	96 Hour	1 Wee	k 2 Week
	TEM Air 3-6 Hour, pl	lease call ahead to schedule. 32			sts only; samples must be	e submitted by 11:30 am,		
	PCM Air		TEM -	election - Air		TEM Cottled	Dunt	
NIOSH 7400		AHERA 4	10 CFR, Part			TEM - Settled Microvac - AST		
NIOSH 7400 W/ 8	8hr. TWA	NIOSH 74	Sala crack cons			Wipe - ASTM D		
	- Bulk (reporting limit)	EPA Leve				Qualitative via I		
PLM EPA 600/R-	-93/116 (<1%)	TISO 1031	2*			Qualitative via I	Orop Mount Prep	1
PLM EPA NOB (<1%)	_	TEM -	Bulk		_		
POINT COUNT		TEM EPA	NOB			Soil - Rock - 1	Vermiculite (rep	orting limit)* PLM
400 (<0.25	5%) 1,000 (<0.1%)	NYS NOB	3 198.4 (Non-	-Friable-NY)		EPA 600/R-93/	116 with milling	prep (<0.25%) PLM
POINT COUNT V	W GRAVIMETRIC	-	600/R-93/1					orep (<0.1%) TEM
		_			- 1			orep (<0.1%) TEM
400 (<0.25	5%)1,000 (<0.1%)							
400 (<0.25		0	Other Test (p	olease spec	fy)	Qualitative via F	iltration Prep	
	%)	0	Other Test (p	olease spec	fy)	Qualitative via F	iltration Prep	Prep
NIOSH 9002 (<1	%)	0	Other Test (p	blease spec	fy)	Qualitative via F		Prep
NIOSH 9002 (<1	%) ble - NY) (Non-Friable - NY)	9	Other Test (p	blease spec	fy)	Qualitative via F		Prep
NIOSH 9002 (<1	%) ble - NY) (Non-Friable - NY)				rfy)	Qualitative via F		Prep
NIOSH 9002 (<1'	%) ble - NY) (Non-Friable - NY)	*Please		ur project-spe		Qualitative via F		Prep
NIOSH 9002 (<1'	%) ble - NY) (Non-Friable - NY) niculite SM-V) Clearly Identified Homogeneou	*Please	se call with you	ur project-spe	cific requirements. e Size (Air Sample	Qualitative via F	0.45um	Time Sampled
NIOSH 9002 (<1' NYS 198.1 (Friab NYS 198.6 NOB NYS 198.8 (Verm	%) ble - NY) (Non-Friable - NY) niculite SM-V) Clearly Identified Homogeneous Sample	*Please us Areas (HA) le Location / Descriptio	se call with you	ur project-spe	cific requirements. e Size (Air Sample	Qualitative via F	0.45um Date / 1 (Air Mo	Firme Sampled nitoring Only)
NIOSH 9002 (<1' NYS 198.1 (Friab NYS 198.6 NOB NYS 198.8 (Verm Positive Stop - C	%) ble - NY) (Non-Friable - NY) niculite SM-V) Clearly Identified Homogeneous Sample GRAY 12 XIZ FOMASTIC	*Please us Areas (HA) le Location / Descriptio	on	ur project-spe	cific requirements. e Size (Air Sample	Qualitative via F	0.45um	Firme Sampled nitoring Only)
NIOSH 9002 (<1' NYS 198.1 (Friab NYS 198.6 NOB NYS 198.8 (Verm	%) ble - NY) (Non-Friable - NY) niculite SM-V) Clearly Identified Homogeneous Sample GRAY 12 XIZ FOMASTIC BROWN SHEE	*Please us Areas (HA) le Location / Description USAR TILE	on	ur project-spe	cific requirements. e Size (Air Sample	Qualitative via F	0.45um Date / 1 (Air Mo	Firme Sampled nitoring Only)
NIOSH 9002 (<1' NYS 198.1 (Friab NYS 198.6 NOB NYS 198.8 (Verm Positive Stop - C	%) ble - NY) (Non-Friable - NY) niculite SM-V) Clearly Identified Homogeneous Sample GRAY 12 XI2 FO MASTIC BROW SHE WY MASTI	*Please us Areas (HA) le Location / Descriptio	on	ur project-spe Filter Pol	cific requirements. e Size (Air Sample	Qualitative via F	0.45um Date / 1 (Air Mo	Firme Sampled nitoring Only)
NIOSH 9002 (<1' NYS 198.1 (Friab NYS 198.6 NOB NYS 198.8 (Verm NYS 198.8 (Verm Positive Stop - C Sample Number 12- A / B 12-2A / 2B	%) ble - NY) (Non-Friable - NY) niculite SM-V) Clearly Identified Homogeneous Sample GRAY 12 XIZ FOMASTIC BROWN SHEE	*Please us Areas (HA) le Location / Descriptio	on	ur project-spe Filter Pol	cific requirements. e Size (Air Sample	Qualitative via F	0.45um Date / 1 (Air Mo	Firme Sampled nitoring Only)
NIOSH 9002 (<1' NYS 198.1 (Friab NYS 198.6 NOB NYS 198.8 (Verm NYS 198.8 (Verm Positive Stop - C Sample Number 12- A / B 12-2A / 2B	Sample SHER SHER SHER SHER SHER SHER SHER SHER	*Please us Areas (HA) le Location / Description LOCATILE LOCATION BOARD 49	on LING	ur project-spe Filter Pol	cific requirements. e Size (Air Sample	Qualitative via F	0.45um Date / 1 (Air Mo	Firme Sampled nitoring Only)
NIOSH 9002 (<1' NYS 198.1 (Friab NYS 198.6 NOB NYS 198.6 NOB NYS 198.8 (Verm NYS 198.8 (Verm NYS 198.2 NYS 198.8 NYS 198	%) ble - NY) (Non-Friable - NY) niculite SM-V) Clearly Identified Homogeneous Sample GRAY 12 XI2 FO MASTIC BROW SHE WY MASTI	*Please us Areas (HA) le Location / Description LOCATILE LOCATION BOARD 49	on LING	ur project-spe Filter Pol	cific requirements. e Size (Air Sample	Qualitative via F	0.45um Date / 1 (Air Mo	Firme Sampled nitoring Only)
NIOSH 9002 (<1' NYS 198.1 (Friab NYS 198.6 NOB NYS 198.6 NOB NYS 198.8 (Verm NYS 198.8 (Verm NYS 198.2 NYS 198.8 NYS 198	Sample SHER SHER SHER SHER SHER SHER SHER SHER	*Please US Areas (HA) Ile Location / Description ILENE TILE ELENE SERVICE BLAND LES	on LING MAST	ur project-spe Filter Pol	cific requirements. e Size (Air Sample	Qualitative via F	0.45um Date / 1 (Air Mo	Firme Sampled nitoring Only)
NIOSH 9002 (<1' NYS 198.1 (Friab NYS 198.6 NOB NYS 198.8 (Verm NYS	%) ble - NY) (Non-Friable - NY) niculite SM-V) Clearly Identified Homogeneous Sample GRAY 12 XIZ FO MASTIC BROWN SHEE WY MASTI GRAY BASE BROWN BASE	*Please US Areas (HA) Ile Location / Description LOOP TILE ET FLESSE ESCARD LOY BLAND LOY PET M AST	on LING MAST	r project-spe	cific requirements. e Size (Air Sample	Qualitative via F	0.45um Date / 1 (Air Mo	Firme Sampled nitoring Only)
NIOSH 9002 (<1' NYS 198.1 (Friab NYS 198.6 NOB NYS 198.6 NOB NYS 198.8 (Verm NYS 198.8 (Verm NYS 198.2 (Ve	Sample Sa	*Please US Areas (HA) Ile Location / Description LOOP TILE ET FLESSE ESCARD LOY BLAND LOY PET M AST	on LING MAST	r project-spe	cific requirements. e Size (Air Sample	Qualitative via F	0.45um Date / 1 (Air Mo	Firme Sampled nitoring Only)
NIOSH 9002 (<1' NYS 198.1 (Friab NYS 198.6 NOB NYS 198.8 (Verm NYS 198.8 (Sample Share Shering Brand Base	Please US Areas (HA) Ile Location / Description ILED TO LET ET FLESSE CEBCARD ES BLARD ES PET M AST TREAD ES	on LING MAST MAST MAST	Filter Pol	ve Size (Air Sample Volume, Area o	Qualitative via F TEM Qualitative s) 0.8um THomogeneous Area	0.45um Date / 1 (Air Mo	Firme Sampled nitoring Only)
NIOSH 9002 (<1' NYS 198.1 (Friab NYS 198.6 NOB NYS 198.8 (Verm NYS 198.8 (Sample Share Shering Brand Base	Please US Areas (HA) Ile Location / Description ILED TO LET ET FLESSE CEBCARD ES BLARD ES PET M AST TREAD ES	on LING MAST MAST MAST	Filter Pol	ve Size (Air Sample Volume, Area o	Qualitative via F TEM Qualitative s) 0.8um THomogeneous Area	0.45um Date / 1 (Air Mo	Firme Sampled nitoring Only)
NIOSH 9002 (<1' NYS 198.1 (Friab NYS 198.6 NOB NYS 198.6 NOB NYS 198.8 (Verm NYS 198.8 (Verm NYS 198.8 (Verm NYS 198.8 N	Samp Clearly Identified Homogeneous Samp CRAY 12 XIZ F MASTIC BROW SHE WM MASTI GRAY BASE BROWN BASE BROWN BASE BROWN BASE BROWN BASE BROWN BASE BROWN BASE SPECIAL CAR CAR CARCETE BROWN SHE MASTIC Special Instructions and	*Please us Areas (HA) le Location / Description LOOK TILL BOARD 49 BOARD 49 PET M AST TREAD 49 Alor Regulatory Requirement	e call with you	Filter Pol	ve Size (Air Sample Volume, Area o	Qualitative via F TEM Qualitative s) 0.8um THomogeneous Area	0.45um Date / 1 (Air Mo	Firme Sampled nitoring Only)
NIOSH 9002 (<1' NYS 198.1 (Friab NYS 198.6 NOB NYS 198.6 NOB NYS 198.8 (Verm NYS 198.8 (Verm NYS 198.8 (Verm NYS 198.8 N	Sample Share Shering Brand Base	*Please us Areas (HA) le Location / Description LOOK TILL BOARD 49 BOARD 49 PET M AST TREAD 49 Alor Regulatory Requirement	e call with you	Filter Pol	ve Size (Air Sample Volume, Area o	Qualitative via F TEM Qualitative s) 0.8um THomogeneous Area	0.45um Date / 1 (Air Mo	Firme Sampled nitoring Only)
NIOSH 9002 (<1' NYS 198.1 (Friab NYS 198.6 NOB NYS 198.6 NOB NYS 198.8 (Verm NYS 198.8 (Verm NYS 198.8 (Verm NYS 198.8 N	Samp Clearly Identified Homogeneous Samp CRAY 12 XIZ F MASTIC BROW SHE WM MASTI GRAY BASE BROWN BASE BROWN BASE BROWN BASE BROWN BASE BROWN BASE BROWN BASE SPECIAL CAR CAR CARCETE BROWN SHE MASTIC Special Instructions and	*Please us Areas (HA) le Location / Description LOOK TILL BOARD 49 BOARD 49 PET M AST TREAD 49 Alor Regulatory Requirement	e call with you	Filter Pol	ve Size (Air Sample Volume, Area o	Qualitative via F TEM Qualitative s) 0.8um THomogeneous Area	0.45um Date / 1 (Air Mo	Firme Sampled nitoring Only)
NIOSH 9002 (<1' NYS 198.1 (Friab NYS 198.6 NOB NYS 198.6 (Verm NYS 198.8 (Samp Clearly Identified Homogeneous Samp CRAY 12 XIZ F MASTIC BROW SHE WM MASTI GRAY BASE BROWN BASE BROWN BASE BROWN BASE BROWN BASE BROWN BASE BROWN BASE SPECIAL CAR CAR CARCETE BROWN SHE MASTIC Special Instructions and	*Please us Areas (HA) le Location / Description LOOK TILL BOARD 49 BOARD 49 PET M AST TREAD 49 Alor Regulatory Requirement	e call with you	Filter Pol	ve Size (Air Sample Volume, Area o	Qualitative via F TEM Qualitative s)	0.45um Date / 1 (Air Mo	Firme Sampled nitoring Only)
NIOSH 9002 (<1' NYS 198.1 (Friab NYS 198.6 NOB NYS 198.6 NOB NYS 198.8 (Verm NYS 198.8 (Ve	Samp Clearly Identified Homogeneous Samp CRAY 12 XIZ F MASTIC BROW SHE WM MASTI GRAY BASE BROWN BASE BROWN BASE BROWN BASE BROWN BASE BROWN BASE BROWN BASE SPECIAL CAR CAR CARCETE BROWN SHE MASTIC Special Instructions and	*Please us Areas (HA) le Location / Description LOOK TILL BOARD 49 BOARD 49 PET M AST TREAD 49 Alor Regulatory Requirement	on LING MAST MAST CHAST C	Filter Pol	Volume, Area o Processing Methods,	Qualitative via F TEM Qualitative s) 0.8um r Homogeneous Area . Umits of Detection, etc.)	0.45um Date / T (Air Mo	Firme Sampled nitoring Only)
NIOSH 9002 (<1' NYS 198.1 (Friab NYS 198.6 NOB NYS 198.6 NOB NYS 198.8 (Verm NYS 198.6 NOB NYS 198.6 (Verm NYS 198.6 NOB NYS 198.6 (Verm	Samp Clearly Identified Homogeneous Samp CRAY 12 XIZ F MASTIC BROW SHE WM MASTI GRAY BASE BROWN BASE BROWN BASE BROWN BASE BROWN BASE BROWN BASE BROWN BASE SPECIAL CAR CAR CARCETE BROWN SHE MASTIC Special Instructions and	Please Is Areas (HA) Ile Location / Description ICOCR TILE ENDE LOCATION BOARD LOCATION PET MAST TREAD LOCATION dor Regulatory Requirement COSTINE ST	e call with you	Filter Pol	Processing Methods,	Qualitative TEM Qualitative TEM Qualitative THOMOGENEOUS Area THOMOGENEOUS Area Limits of Detection, etc.)	0.45um Date / 1 (Air Mo	Firme Sampled nitoring Only)

AGREE TO ELECTRONIC SIGNATURE (By checking, I consent to signing this Chain of Custody document by electronic signature.)

EMSL Analytical, Inc.'s Laboratory Terms and Conditions are incorporated into this Chain of Custody by reference in their entirety. Submission of samples to EMSL Analytical, Inc. constitutes acceptance and acknowledgment of all terms and conditions by Customer.



Controlled Document - COC-05 Asbestos R13 2/26/2021

Asbestos Chain of Custody (Air, Bulk, Soil)

EMSL Order Number / Lab Use Only

EMSL Analytical, Inc. 464 McCormick Street San Leandro CA 94577

PHONE: (510) 895-3675

EMAIL: sanleandrolab@emsl.com

#092206378

Additional Pages of the Chain of Custody are only necessary if needed for additional sample information

Special Instructions and/or Regulatory Requirements (Sample Specifications, Processing Methods, Limits of Detection, etc.) Date / Time Sampled Sample Number Sample Location / Description Volume, Area or Homogeneous Area (Air Monitoring Only) TAN SHEET FLOORING 412-9A/9B DURK BROWN CARPET MASTIC GRAY BHSEBCARD WY MASTIC GRAY SHEET FLOORING ug MASTIC BLACK BASEBCARD LEG/14ASTIC BLACK STAIR TIZEAD W/MASTIC BROWN CARPET MASTIC WHITE 12X12 DEOUSTICAL WALL TILE W/ BROWN MASTIC WHITE IZXIZ DECOUSTICAL LIALL TILE UN BLACK MASTIC WHITE IZXIZ ACCUSTRAL CEILING TILE WY BROWN MASTIC GRAY 9X9 FLOCK TILE W BLACK MASTIC 412-20A/20B CONCRETE ASPHALT SHEET ROOF CORE 412-22A 22B ROOF PARAPET SAMPLE GROUP ROOF PENETRATION MASTIC ROOF PARAPET CAP 412-254/258 ROOF PARAPET SAMPLE GROUP ROOF PENETRATION MASTIC GRAY PARAPET CAP SELLANT 288 CHIMNEY FLUE PIPE CHIMNEY MORTAR GRAY FLOCK INSCLATION Method of Shipment Sample Condition Upon Receipt: Date/Time 3 Received by: Relinquished by: Date/Time: 21,22 Date/Time; Received by: Date/Time Relinquished by:

EMSL Analytical, Inc.'s Laboratory Terms and Conditions are incorporated into this Chain of Custody by reference in their entirety. Submission of samples to EMSL Analytical, Inc. constitutes acceptance and acknowledgment of all terms and conditions by Customer.

63

AGREE TO ELECTRONIC SIGNATURE (By checking, I consent to signing this Chain of Custody document by electronic signature.)



Asbestos Chain of Custody (Air, Bulk, Soil)

EMSL Order Number / Lab Use Only

EMSL Analytical, Inc. 464 McCormick Street San Leandro CA 94577

#092206378

PHONE: (510) 895-3675
EMAIL: sanleandrolab@emsl.com

Customer ID:	1 V W		If B	ill-To is the same as Report-To le	ave this section blank. Thir	rd-party billing	requires w	ritten authorization.
			-	Billing ID:				
C	ocon Consultants, Inc.		tion	Company Name: Same as Customer				
Contact Name: Chr	is Giuntoli		Billing Contact: Same as Customer Billing Contact: Street Address:					
Street Address: 316	0 Gold Valley Drive, Suite		Info	Street Address:				
City, State, Zip: Rar	ncho Cordova, CA 95742	Country: US					Count	ry:
9 Phone: 775	-685-6116		ä	Phone:				
Email(s) for Report: git	untoli@geoconinc.com			Email(s) for Invoice: giunto	li@geoconinc.com	1		
Period		Project I	nforr	nation	Domboo			
	-CORNEGIE	51894-03-			Purchase Order:			
EMSL LIMS Project ID: (If applicable, EMSL will provide)				State where ples collected: CA	tate of Connecticut (CT) m Commercial (Taxa			on: al (Non-Taxable)
Campled Dr. Namer	s Giuntoli	Sampled By Signature:		41	V Commercial (14x2	No.	of Samples	
Cilii	5 Giuriton	Tum-Aroun	d-Ti	me (TAT)		in	Shipment	
3 Hour	6 Hour 24 Hour TEM Air 3-6 Hour, ple	32 Hour 48 H	lour	72 Hour	96 Hour	11	Week	2 Week
	PCM Air	Test S						
□NIOSH 7400	POW AIT	AHERA 40 CFR, Par			TEM - Settled I			
NIOSH 7400 W/	8hr. TWA	NIOSH 7402	1 /03		Wipe - ASTM D			
_	- Bulk (reporting limit)	EPA Level II			Qualitative via F		р	
PLM EPA 600/R		ISO 10312*			Qualitative via			
PLM EPA NOB ((<1%)	TEM -	Bull	<u>s</u>	7			
POINT COUNT		TEM EPA NOB			Soil - Rock - \			
400 (<0.25		NYS NOB 198.4 (Nor			EPA 600/R-93/1			The state of the s
POINT COUNT (w/ GRAVIMETRIC 5%) 1,000 (<0.1%)	TEM EPA 600/R-93/1	16 w	Milling Prep (0.1%)	EPA 600/R-93/1			
NIOSH 9002 (<1		Other Test (nlead	se specify)	☐ EPA 600/R-93/1☐ Qualitative via F			<0.1%) IEM
NYS 198.1 (Friat		Other reset	pious	oc specify)	TEM Qualitative	1		
	(Non-Friable - NY)							
NYS 198.8 (Vern	niculite SM-V)							-3
		*Please call with yo	ur pro	oject-specific requirements.				
Positive Stop - 0	Clearly Identified Homogeneous	Areas (HA)	F	ilter Pore Size (Air Samples	0.8um	0,45u	m	
Sample Number	Sample	e Location / Description		Volume, Area or	Homogeneous Area		e / Time s Monitori	
412-31A-31C	PLASTER				300	3/1	1/22	
412-32A / 32B	GYPS WIBONED	w/ JOINT COM	o	au			1	
				4				
412-33A-33C	MALITEXT	UEE		4				
417-344-34F	- GUPSIAR BIAD	O LE JOINT COM	رد					
112 -111 512	O Traus CERC	Day JOINT COM	PC					
412-35A-35	& WALL TEXT	URE						
416-264-36	C GYPSIM BCA	EN uy JOINT CO	7	POLID				
	HALL TEXT			* (D.W 67			
412-384 381	FIRE BRICE	K		* (SAMPLE S	(Car	,		
	Special Instructions and	or Regulatory Requirements (Sample	Spec	ifications, Processing Methods, I	imits of Detection, etc.)			
		510						
lethod of Shipment:	D-EX		S	ample Condition Upon Receipt:				
elinquished by:	11 -	Date/Time; /	P	eceived by:		Date/Time		0. 6
1 dear	all wy	4/140/-	113	Cocirca by.			11 -	
elinquished by:	Charles	3/18/22 /65	5	eceived by:		3, 2 Date/Time	11127	2 9am E

AGREE TO ELECTRONIC SIGNATURE (By checking, I consent to signing this Chain of Custody document by electronic signature.)

EMSL Analytical, Inc.'s Laboratory Terms and Conditions are incorporated into this Chain of Custody by reference in their entirety. Submission of samples to EMSL Analytical, Inc. constitutes acceptance and acknowledgment of all terms and conditions by Customer.



Asbestos Chain of Custody (Air, Bulk, Soil) EMSL Order Number / Lab Use Only

EMSL Analytical, Inc. 464 McCormick Street San Leandro CA 94577

#092206378

PHONE: (510) 895-3675 EMAIL: sanleandrolab@emsl.com

12-40A/40B CER 112-414-41E STO 112-42A-42C EX 112-43A/43B CC 112-44A/44B BLA 112-45A-45C CER 112-46A-46C CER	ITERIOR PAINT	* (SAMP	LE GROUP)	(Air Monitor 3/17/22	2
412-40A/40B CER 412-414-41E STO 412-42A-42C EX 412-43A/43B CC 412-44A/44B BLA 412-45A-45C (242-46A-46C (242-46A-46C)	CAMIETTLE MORTAR DOCO LITERIOR PAINT NORETE CK ASPHALT VAPOR BAR BRAY HVAC DUCT PAPER RANGE FIBER DUCT	* (SAMP	LE GROWP)		
412-410-41E STO 412-420-42C EX 412-430/43B CC 412-440/44B BLD 412-450-45C (CCO LITERIOR PAINT NORETE CK ASPHALT VAPOR BAR GRAY HVAC DUCT PAPER RANGE FIBER DUCT	* (SAMP	LE GROWP)) *	
412-43A/43B CC 412-44A/44B BLA 412-45A-45C (412-46A-46C C	NCRETE CK ASPHALT VAPOR BAR GRAY HVAC DUCT PAPER RANGE FIBER DUCT	* (SAMP	LE GROUP) LE GROUP LE GROUP)	2
412-44A/44B BLA 412-45A-45C (412-46A-46C (CK ASPHALT VAPOR BAR GRAY HVAC DUCT PAPER PANGE FIBER DUCT	* (SAMP	LE GROUP))	7-
412-45A-45C (GRAY HVAC DUCT PAPER PANGE FIBER DUCT	* (SAMP	LE GROUP))	7-
412-46A-46C a	PHNGE FIBER DUCT		LE GROUP)) 🔻	ž-
412-46A-46C a	PHNGE FIBER DUCT		ERCUP ,		2
412-47A 47B RC	OLLED ASPHALT SHEET	REDFING	E SAMPLEY GROUP) \$	
	4 - 3 - 3 - 3 - 3 - 3 - 3 - 3 - 3 - 3 -) e			
			-1		
		4,2			
	E, MILLS				
ethod of Shipment:		Sample Condition Upon Rec	elpt:		

AGREE TO ELECTRONIC SIGNATURE (By checking, I consent to signing this Chain of Custody document by electronic signature.) EMSL Analytical, Inc.'s Laboratory Terms and Conditions are incorporated into this Chain of Custody by reference in their entirety. Submission of samples to EMSL Analytical, Inc. constitutes acceptance and acknowledgment of all terms and conditions by Customer. April 01, 2022

Chris Giuntoli Geocon Consultants, Inc. 3160 Gold Valley Drive, Suite 800 Rancho Cordova, CA 95742

TEL: (925) 371-5900 FAX: (925) 371-5915

FAX: (925) 371-5915 Workorder No.: N049991

RE: YREKA-CARNEGIE, 51894-03-05

Attention: Chris Giuntoli

Enclosed are the results for sample(s) received on March 25, 2022 by ASSET Laboratories. The sample(s) are tested for the parameters as indicated in the enclosed chain of custody in accordance with the applicable laboratory certifications.

Thank you for the opportunity to service the needs of your company.

Please feel free to call me at (702) 307-2659 if I can be of further assistance to your company.

Sincerely,

Nancy Sibucao

Laboratory Director

The cover letter is an integral part of this analytical report. This Laboratory Report cannot be reproduced in part or in its entirety without written permission from the client and ASSET Laboratories - Las Vegas.

ASSET Laboratories

CLIENT: Geocon Consultants, Inc.

Project: YREKA-CARNEGIE, 51894-03-05 CASE NARRATIVE

Lab Order: N049991

SAMPLE RECEIVING/GENERAL COMMENTS:

All sample containers were received intact with proper chain of custody documentation.

Information on sample receipt conditions including discrepancies can be found in attached Sample Receipt Checklist Form.

Date: 01-Apr-22

Cooler temperature and sample preservation were verified upon receipt of samples if applicable.

Samples were analyzed within method holding time.

ASSET Laboratories

CLIENT: Geocon Consultants, Inc.

Project: YREKA-CARNEGIE, 51894-03-05 Work Order Sample Summary

Date: 01-Apr-22

Lab Order: N049991

Contract No:

Lab Sample ID Client Sample ID	Matrix	Collection Date	Date Received	Date Reported
N049991-001A 412-P1	Paint Chip	3/16/2022 8:00:00 AM	3/25/2022	4/1/2022
N049991-002A 412-P2	Paint Chip	3/17/2022 1:00:00 PM	3/25/2022	4/1/2022
N049991-003A 412-P3	Paint Chip	3/16/2022 3:00:00 PM	3/25/2022	4/1/2022
N049991-004A 412-P4	Paint Chip	3/16/2022 2:30:00 PM	3/25/2022	4/1/2022
N049991-005A 412-P5	Paint Chip	3/16/2022 4:00:00 PM	3/25/2022	4/1/2022
N049991-006A 412-P6	Paint Chip	3/16/2022 3:30:00 PM	3/25/2022	4/1/2022

ASSET Laboratories

CLIENT: Geocon Consultants, Inc.

Lab Order: N049991

Project: YREKA-CARNEGIE, 51894-03-05

Lab ID: N049991-001

Client Sample ID: 412-P1

Collection Date: 3/16/2022 8:00:00 AM

Print Date: 01-Apr-22

Matrix: PAINT CHIP

Analyse	es	Result PQL Q			al Units	DF	Date .	Analyzed
LEAD I	BY ICP							
		EPA 3050B			EPA 6010E			
RunID:	NV00922-ICP2_220329G	QC Batch:	92118		Pr	epDate:	3/29/2022	Analyst: DJ
Lead			41	1.0	mg/Kg	1	3/3	0/2022 01:16 AM

Qualifiers: B Analyte detected in the associated Method Blank

H Holding times for preparation or analysis exceeded

S Spike/Surrogate outside of limits due to matrix interference

DO Surrogate Diluted Out

E Value above quantitation rangeND Not Detected at the Reporting I

Not Detected at the Reporting Limit



Print Date: 01-Apr-22

Client Sample ID: 412-P2

ASSET Laboratories

CLIENT: Geocon Consultants, Inc.

Project: YREKA-CARNEGIE, 51894-03-05 Matrix: PAINT CHIP

Lab ID: N049991-002

Analyse	es	Result PQL Qual Units			l Units	DF	Date Analyzed	
LEAD I	BY ICP							
		EPA 3050B			EPA 6010B			
RunID:	NV00922-ICP2_220330F	QC Batch:	92118		Prep	Date:	3/29/2022 Analyst:	DJ
Lead		480	00	5.0	mg/Kg	5	3/30/2022 08:0	7 PM

Qualifiers: B Analyte detected in the associated Method Blank

H Holding times for preparation or analysis exceeded

S Spike/Surrogate outside of limits due to matrix interference

DO Surrogate Diluted Out

E Value above quantitation range

ND Not Detected at the Reporting Limit



Print Date: 01-Apr-22

Client Sample ID: 412-P3

ASSET Laboratories

CLIENT: Geocon Consultants, Inc.

Project: YREKA-CARNEGIE, 51894-03-05 Matrix: PAINT CHIP

Lab ID: N049991-003

Analyse	es	Result PQL Qual Units			DF	Date A	Analyzed	
LEAD E	BY ICP							
		EPA 3050B			EPA 6010B			
RunID:	NV00922-ICP2_220329G	QC Batch:	92118		Prep	Date:	3/29/2022	Analyst: DJ
Lead		100	0	1.0	mg/Kg	1	3/30)/2022 01:28 AM

Qualifiers: B Analyte detected in the associated Method Blank

H Holding times for preparation or analysis exceeded

S Spike/Surrogate outside of limits due to matrix interference

DO Surrogate Diluted Out

E Value above quantitation range

ND Not Detected at the Reporting Limit



Print Date: 01-Apr-22

ASSET Laboratories

CLIENT: Geocon Consultants, Inc. Client Sample ID: 412-P4

Lab Order: N049991 **Collection Date:** 3/16/2022 2:30:00 PM

Project: YREKA-CARNEGIE, 51894-03-05 Matrix: PAINT CHIP

Lab ID: N049991-004

Analyse	es	Result PQL Qual Units			DF	Date	Analyzed	
LEAD	BY ICP							
		EPA 3050B		E	EPA 601	0B		
RunID:	NV00922-ICP2_220329G	QC Batch:	92118			PrepDate:	3/29/2022	Analyst: DJ
Lead		18	0	2.0	mg/Kg	1	3/3	0/2022 01:33 AM

Qualifiers: B Analyte detected in the associated Method Blank

H Holding times for preparation or analysis exceeded

S Spike/Surrogate outside of limits due to matrix interference

DO Surrogate Diluted Out

E Value above quantitation range

ND Not Detected at the Reporting Limit

Results are wet unless otherwise specified



CALIFORNIA | P:562.219.7435 F:562.219.7436 11110 Artesia Blvd., Ste B, Cerritos, CA 90703 ELAP Cert 2921 EPA ID CA01638

Print Date: 01-Apr-22

ASSET Laboratories

CLIENT: Geocon Consultants, Inc. Client Sample ID: 412-P5

Project: YREKA-CARNEGIE, 51894-03-05 Matrix: PAINT CHIP

Lab ID: N049991-005

Analyse	es	Result PQL Qual Units			DF	Date .	Analyzed	
LEAD I	BY ICP							
		EPA 3050B			EPA 6010	В		
RunID:	NV00922-ICP2_220329G	QC Batch:	92118		P	repDate:	3/29/2022	Analyst: DJ
Lead			24	2.0	mg/Kg	1	3/3	0/2022 01:39 AM

Qualifiers: B Analyte detected in the associated Method Blank

H Holding times for preparation or analysis exceeded

S Spike/Surrogate outside of limits due to matrix interference

DO Surrogate Diluted Out

E Value above quantitation range

ND Not Detected at the Reporting Limit

Results are wet unless otherwise specified



CALIFORNIA | P:562.219.7435 F:562.219.7436 11110 Artesia Blvd., Ste B, Cerritos, CA 90703 ELAP Cert 2921 EPA ID CA01638

Print Date: 01-Apr-22

ASSET Laboratories

CLIENT: Geocon Consultants, Inc. Client Sample ID: 412-P6

Lab Order: N049991 **Collection Date:** 3/16/2022 3:30:00 PM

Project: YREKA-CARNEGIE, 51894-03-05 Matrix: PAINT CHIP

Lab ID: N049991-006

Analyse	es	Result PQL Qual Units			DF	Date Analyzed
LEAD	BY ICP					
		EPA 3050B		EPA 6010B		
RunID:	NV00922-ICP2_220329G	QC Batch:	92118	PrepD	Date:	3/29/2022 Analyst: DJ
Lead		ND	2.0	mg/Kg	1	3/30/2022 01:44 AM

Qualifiers: B Analyte detected in the associated Method Blank

H Holding times for preparation or analysis exceeded

S Spike/Surrogate outside of limits due to matrix interference

DO Surrogate Diluted Out

E Value above quantitation range

ND Not Detected at the Reporting Limit

Results are wet unless otherwise specified



CALIFORNIA | P:562.219.7435 F:562.219.7436 11110 Artesia Blvd., Ste B, Cerritos, CA 90703 ELAP Cert 2921 EPA ID CA01638

Date: 01-Apr-22 **ASSET Laboratories**

CLIENT: Geocon Consultants, Inc.

Work Order: N049991

Project: YREKA-CARNEGIE, 51894-03-05

ANALYTICAL QC SUMMARY REPORT

TestCode: 6010_SPB

Sample ID: MB-92118 Client ID: PBS	SampType: MBLK Batch ID: 92118	TestCode: 6010_SPB Units: mg/Kg TestNo: EPA 6010B EPA 3050B	Prep Date: 3/29/2022 Analysis Date: 3/30/2022	RunNo: 161175 SeqNo: 4581106
Analyte	Result	PQL SPK value SPK Ref Val	%REC LowLimit HighLimit RPD Ref Val	%RPD RPDLimit Qual
Lead	ND	1.0		
Sample ID: LCS-92118	SampType: LCS	TestCode: 6010_SPB Units: mg/Kg	Prep Date: 3/29/2022	RunNo: 161175
Client ID: LCSS	Batch ID: 92118	TestNo: EPA 6010B EPA 3050B	Analysis Date: 3/30/2022	SeqNo: 4581107
Analyte	Result	PQL SPK value SPK Ref Val	%REC LowLimit HighLimit RPD Ref Val	%RPD RPDLimit Qual
Lead	25.634	1.0 25.00 0	103 80 120	
Sample ID: N049998-001A-DUP	SampType: DUP	TestCode: 6010_SPB Units: mg/Kg	Prep Date: 3/29/2022	RunNo: 161175
Client ID: ZZZZZZ	Batch ID: 92118	TestNo: EPA 6010B EPA 3050B	Analysis Date: 3/30/2022	SeqNo: 4581110
Analyte	Result	PQL SPK value SPK Ref Val	%REC LowLimit HighLimit RPD Ref Val	%RPD RPDLimit Qual
Lead	13.164	1.0	12.83	2.58 20
Sample ID: N049998-001A-MS	SampType: MS	TestCode: 6010_SPB Units: mg/Kg	Prep Date: 3/29/2022	RunNo: 161175
Client ID: ZZZZZZ	Batch ID: 92118	TestNo: EPA 6010B EPA 3050B	Analysis Date: 3/30/2022	SeqNo: 4581112
Analyte	Result	PQL SPK value SPK Ref Val	%REC LowLimit HighLimit RPD Ref Val	%RPD RPDLimit Qual
Lead	35.613	1.0 24.94 12.83	91.4 75 125	
Sample ID: N049998-001A-MSD	SampType: MSD	TestCode: 6010_SPB Units: mg/Kg	Prep Date: 3/29/2022	RunNo: 161175
Client ID: ZZZZZZ	Batch ID: 92118	TestNo: EPA 6010B EPA 3050B	Analysis Date: 3/30/2022	SeqNo: 4581113
Analyte	Result	PQL SPK value SPK Ref Val	%REC LowLimit HighLimit RPD Ref Val	%RPD RPDLimit Qual
Lead	35.977	1.0 24.99 12.83	92.6 75 125 35.61	1.02 20

Qualifiers:

- B Analyte detected in the associated Method Blank
- ND Not Detected at the Reporting Limit
- DO Surrogate Diluted Out

- Value above quantitation range
- RPD outside accepted recovery limits
 - Calculations are based on raw values

- H Holding times for preparation or analysis exceeded
- Spike/Surrogate outside of limits due to matrix interference





CHAIN OF CUSTODY RECORD Page 1 of 1

Contact us:

Yellow = Customer's Copy

Nevada: 3151 W. Post Road, Las Vegas, NV 89118

P: 702.307.2659 F: 702.3072691

California: 11060 Artesia Blvd., Ste C, Cerritos, CA 90703

P: 562.219.7435 F: 562.219.7436 www.assetlaboratories.com

_						·	DIL CO.		_						-				$\overline{}$			1	
Ctient:	DCON CONSU	TONTS	Report to:				Bill to:	ΔME								EOD Requirement			┸	QA/Q		Sampe Reco	elpt Condition
Address	:		Сотрапу:	•••			Address:	'								xcel El			RTN	QCB	1	1, Chifled	
316	e Gold Valle	y 102, # 8500	F 4				<u> </u>	_								absper		旹	_	Trans	惜	2, Headspace	
Address	iii	10 cn 95747	Email:								_ F	thers		H	_	el III	뭄	3. Container Inta	-				
Phone:	775- Fax:	PET CE TOTTE	Address:				Email to: PO#					pecify:			LEV	/EL IV		4. Seal Present					
	5-6116													_		julatory		5, IR number	-				
Submitt	ed By:						Phone:				F	ax:			G	lobal IC	r:		Spe	cify State	9;	6. Method of Cooling	-
Title:	HRIS GIUNTE	<u></u>	Phone:	Fax:		-		Matri	Y		Г,		A	nalyses	Requ	ested			1	CA		Sample Temp	:
Clanatia		t Date:	Sampled By:				-	_	1_1		H	-				1	П	П	┨				-
Signate	en Showed	3/18/22	Sampled By:		ole James evens	that tempering	Ground [Sedimen										1	Н	$\neg \neg$	_	L	
			with or intentionally misla considered fraud and ma	beling the sample locati	on, date or time		Potable	Soil			2								Ш		Cou	rier: (/ SO	
Project	authorize ASSET Labs to perform the Name: VREVA — CAR	ESIS MACRICAL BANGA.	Signature:	01 0	Date		NPDES [Other	Ø		2327								g l		z I		
	•		Min h		3/18	100-		GOING											퉏	Type	S Irac	king No. 03	04
	Number: 5 1894-0	3-05	[War		1/10	120	Surface	CHI	P		1016.								Arom	of con tainer	# L	_	
Item No.	Laboratory Work Order No.	Samp	le ID/Location		Date	Time	Water	Sol	lid	Others	F	Ш		$\bot \bot$	$\perp \perp$	_	 	Ш	Ē	호 등	<u> </u>	Rema	rks
1	N049991-01	412-P1			3/10/22	08ක		¥			×	Ш					Ш	Ш	ي	13	\perp		
2	-02	412-P2			3/1/22	1300	l	1										Ш	1	111			
3	-03	412-P3	·	· •	3/Kg/22	.1500					Ш					\perp		Ш	\parallel	Ш			
4	-04	412-P4			i	1430											Ш.		Ш				
5	-05	412-P5		<u>. </u>		1600					II									\coprod			
6	06	412-P6				1530		4	,	_										16			
												П											
7							-				П									П			
_ 8				-							П			\sqcap						П			
9			<u> </u>		-	-					Н			++		+	++	\Box	$\forall \exists$	\forall	+		
10_							-	-	\dashv			+	_	++-		+	 	\vdash	+	++	+		
11								-	_			+		1+	+	+	\vdash	\vdash	\dashv	$+\!+$	+		
12																			Ш	Ш			
	hed by (Signature and Printed Name):		Date / Time	Received by (Signature			_			Date / Tim	18			round Ti	-			Speci	al Inst	ruction:			
	1. de	2/19/	22 /200 Date / Time	Qualle	Ind 1	is also	uto -	3/	25/2	22 6	184	5		< 24 H			ay IAI						
Relinquis	hed by (Signature and Printed Name):	9191	Date / Time	Received by (Signature	e and Printed Na	ame):	<i>W</i>	- 7		Date / Tim	18		_	= Next									
				/	/	• •								= 2 W									
Relinquis	hed by (Signature and Printed Name):		Date / Time	Received by (Signatur	e and Printed Na	ame):				Date / Tim	18	_		= Rout	-		lave						
													TATS		AM the fe	ellowith	g day if						
Terms				5. Trip Blanks and Equipme	nt Blanks are billable	sample.						-	Preser	/atives:					П	Containe	r Type:		
1. All samples will be disposed in 45 days upon receipt and records will be destroyed in 5 years upon submission of final report. 5. ASSET Laboratories is not responsible for samples collected using incorr 7. Terms are net 30 Days.					riples collected using incorrect methodology. H = HCI N = HNO3 S = H2SO4 C = 4°C T = Tube V = VOA			P = Pint															
Less than 24 Hrs = 200% Next Day = 200% 2 Workdays = 50% 3 Workdays = 35% 4 Workdays = 20% 8. All reports are submitted in electronic format. Please inform				mat. Please Inform ASSET Laboratories If hard copy of report is needed. Z = Zn/AC)z			G = Glass C = Can																
 Lustom I Add 10% 	ustom EDD formats will be an additional 3% of the total project price. M = Metal P = Plastic C = Can Otherna/Specify: M = Metal P = Plastic D = Pl																						

White = Laboratory Copy

ASSET Laboratories

Please review the checklist below. Any NO signifies non-compliance. Any non-compliance will be noted and must be understood as having an impact on the quality of the data. All tests will be performed as requested regardless of any compliance issues.

If you have any questions o	r further in	struction, pleas	se contact our l	Project Coor	dinator at (702	2) 307-2659.		
Cooler Received/Opened On:	3/25/2022				Workorder:	N049991		
Rep sample Temp (Deg C):	NA				IR Gun ID:	NA		
Temp Blank:	Yes	✓ No						
Carrier name:	Golden Sta	ate Overnight						
Last 4 digits of Tracking No.:	0364			Packing	Material Used:	None		
Cooling process:	☐ Ice	☐ Ice Pack	Dry Ice	Other	✓ None			
		<u>Sa</u>	ample Receip	t Checklis	<u>t</u>			
1. Shipping container/cooler in go	ood condition	า?			Yes 🔽	No 🗆	Not Present	
2. Custody seals intact, signed, o	dated on ship	opping container/o	cooler?		Yes	No 🗆	Not Present	✓
3. Custody seals intact on sampl	e bottles?				Yes	No 🗆	Not Present	✓
4. Chain of custody present?					Yes 🔽	No 🗆		
5. Sampler's name present in CC	OC?				Yes 🗹	No 🗌		
6. Chain of custody signed when	relinquished	d and received?			Yes 🗹	No \square		
7. Chain of custody agrees with	sample label	s?			Yes 🗹	No 🗌		
8. Samples in proper container/b	ottle?				Yes 🗸	No 🗌		
9. Sample containers intact?					Yes 🗸	No 🗆		
10. Sufficient sample volume for	indicated te	st?			Yes 🗸	No 🗆		
11. All samples received within h	olding time?				Yes 🗸	No 🗌		
12. Temperature of rep sample of	or Temp Blar	nk within acceptab	ole limit?		Yes	No 🗌	NA	✓
13. Water - VOA vials have zero	headspace?	•			Yes	No 🗌	NA	✓
14. Water - pH acceptable upon Example: pH > 12 for (CN	•	r Metals			Yes	No 🗆	NA	\checkmark
15. Did the bottle labels indicate	correct pres	ervatives used?			Yes	No 🗌	NA	✓
16. Were there Non-Conformand Wa	ce issues at las Client noti				Yes Yes	No 🗌 No 🗌	NA NA	
Comments:								

Checklist Completed By: GGJ GGavcía 3/25/2022

Reviewed By: 3/25/2022

ASSET Laboratories

WORK ORDER Summary

25-Mar-22

WorkOrder: N049991

Client ID: GEOCO02

Project: YREKA-CARNEGIE, 51894-03-05

Date Received: 3/25/2022

Comments:

Sample ID	Client Sample ID	Date Collected	Date Due	Matrix	Test No	Test Name	Hld MS Sub Storage
N049991-001A	412-P1	3/16/2022 8:00:00 AM	4/1/2022	Paint Chip	EPA 3050B	Lead only digestion	□ □ WS
			4/1/2022		EPA 6010B	LEAD BY ICP	□ □ WS
N049991-002A	412-P2	3/17/2022 1:00:00 PM	4/1/2022		EPA 3050B	Lead only digestion	□ □ WS
			4/1/2022		EPA 6010B	LEAD BY ICP	□ □ WS
N049991-003A	412-P3	3/16/2022 3:00:00 PM	4/1/2022		EPA 3050B	Lead only digestion	□ □ WS
			4/1/2022		EPA 6010B	LEAD BY ICP	□ □ WS
N049991-004A	412-P4	3/16/2022 2:30:00 PM	4/1/2022		EPA 3050B	Lead only digestion	□ □ WS
			4/1/2022		EPA 6010B	LEAD BY ICP	□ □ WS
N049991-005A	412-P5	3/16/2022 4:00:00 PM	4/1/2022		EPA 3050B	Lead only digestion	□ □ WS
			4/1/2022		EPA 6010B	LEAD BY ICP	□ □ WS
N049991-006A	412-P6	3/16/2022 3:30:00 PM	4/1/2022		EPA 3050B	Lead only digestion	□ □ WS
			4/1/2022		EPA 6010B	LEAD BY ICP	□ □ WS
N049991-007A	FOLDER	4/1/2022	4/1/2022		Folder	Folder	LAB
			4/1/2022		Folder	Folder	LAB

QC Level: RTNE

GLS.

800-322-5555 www.gls-us.com

Ship From

GEOCON CONSULTANTS, INC. CHRISTINA MARIE BOESCHEN 3160 GOLD VALLEY DRIVE RANCHO CORDOVA, CA 95742

Ship To ASSET LABORATORIES SAMPLE RECEIVING 3151 W. POST ROAD LAS VEGAS, NV 89118

COD: \$0.00 Weight: 1 lb(s) Reference:

Delivery Instructions:

Signature Type: STANDARD

Tracking #: 556360364

ig #. 330300304



LAS VEGAS

C89102A



LVS NV891-A 0

Print Date: 3/18/2022 10:24 AM

SDS

LABEL INSTRUCTIONS:

Do not copy or reprint this label for additional shipments - each package must have a unique barcode.

Step 1: Use the "Print Label" button on this page to print the shipping label on a laser or inkjet printer.

Step 2: Fold this page in half.

Step 3: Securely attach this label to your package and do not cover the barcode.

TERMS AND CONDITIONS:

By giving us your shipment to deliver, you agree to all of the General Logistics Systems US, Inc. (GLS) service terms & conditions including, but not limited to; limits of liability, declared value conditions, and claim procedures which are available on our website at www.gls-us.com.

April 18, 2022

Chris Giuntoli Geocon Consultants, Inc. 3160 Gold Valley Drive, Suite 800 Rancho Cordova, CA 95742

TEL: (925) 371-5900 FAX: (925) 371-5915

RE: YREKA-CARNEGIE, 51894-03-05

Attention: Chris Giuntoli

Enclosed are the results for sample(s) received on April 08, 2022 by ASSET Laboratories. The sample(s) are tested for the parameters as indicated in the enclosed chain of custody in accordance with the applicable laboratory certifications.

Workorder No.: N050237

Thank you for the opportunity to service the needs of your company.

Please feel free to call me at (702) 307-2659 if I can be of further assistance to your company.

Sincerely,

Nancy Sibucao

Laboratory Director

The cover letter is an integral part of this analytical report. This Laboratory Report cannot be reproduced in part or in its entirety without written permission from the client and ASSET Laboratories - Las Vegas.

ASSET Laboratories

CLIENT: Geocon Consultants, Inc.

Project: YREKA-CARNEGIE, 51894-03-05 CASE NARRATIVE

Lab Order: N050237

SAMPLE RECEIVING/GENERAL COMMENTS:

All sample containers were received intact with proper chain of custody documentation.

Information on sample receipt conditions including discrepancies can be found in attached Sample Receipt Checklist Form.

Date: 18-Apr-22

Cooler temperature and sample preservation were verified upon receipt of samples if applicable.

Samples were analyzed within method holding time.

This is an addendum for workorder N049991.

ASSET Laboratories

CLIENT: Geocon Consultants, Inc.

Project: YREKA-CARNEGIE, 51894-03-05 Work Order Sample Summary

Date: 18-Apr-22

Lab Order: N050237

Contract No:

Lab Sample ID Client Sample ID	Matrix	Collection Date	Date Received	Date Reported
N050237-001A 412-P2	Paint Chip	3/17/2022 1:00:00 PM	4/8/2022	4/18/2022
N050237-002A 412-P3	Paint Chip	3/16/2022 3:00:00 PM	4/8/2022	4/18/2022
N050237-003A 412-P4	Paint Chip	3/16/2022 2:30:00 PM	4/8/2022	4/18/2022

Print Date: 18-Apr-22

Client Sample ID: 412-P2

ASSET Laboratories

CLIENT: Geocon Consultants, Inc.

Lab Order: N050237 **Collection Date:** 3/17/2022 1:00:00 PM

Project: YREKA-CARNEGIE, 51894-03-05 Matrix: PAINT CHIP

Lab ID: N050237-001

Analyse	es	Result	PQL Qua	l Units	DF	Date Analyzed
ICP MI	ETALS BY TCLP EXTRA	CTION				
		EPA 3010A	El	PA 1311/ 6010	В	
RunID:	NV00922-ICP2_220412G	QC Batch: 9236	62	Prep	Date:	4/12/2022 Analyst: DJ
Lead		0.81	0.25	mg/L	5	4/12/2022 09:23 PM

Qualifiers: B Analyte detected in the associated Method Blank

H Holding times for preparation or analysis exceeded

S Spike/Surrogate outside of limits due to matrix interference

DO Surrogate Diluted Out

E Value above quantitation range

ND Not Detected at the Reporting Limit



Print Date: 18-Apr-22

ASSET Laboratories

CLIENT: Geocon Consultants, Inc. Client Sample ID: 412-P3

Lab Order: N050237 **Collection Date:** 3/16/2022 3:00:00 PM

Project: YREKA-CARNEGIE, 51894-03-05 Matrix: PAINT CHIP

Lab ID: N050237-002

Analyse	es	Result	PQL (Qual Units	DF	Date Analyzed
ICP ME	ETALS BY TCLP EXTRA	CTION				
		EPA 3010A		EPA 1311/ 6010E	3	
RunID:	NV00922-ICP2_220412G	QC Batch:	92362	PrepD	Date:	4/12/2022 Analyst: DJ
Lead		1.5	0.25	mg/L	5	4/12/2022 09:54 PM

Qualifiers: B Analyte detected in the associated Method Blank

H Holding times for preparation or analysis exceeded

S Spike/Surrogate outside of limits due to matrix interference

DO Surrogate Diluted Out

E Value above quantitation range

ND Not Detected at the Reporting Limit

Results are wet unless otherwise specified



CALIFORNIA | P:562.219.7435 F:562.219.7436 11110 Artesia Blvd., Ste B, Cerritos, CA 90703 ELAP Cert 2921 'EPA ID CA01638

ASSET Laboratories

Lab Order:

CLIENT: Geocon Consultants, Inc.

N050237

Project: YREKA-CARNEGIE, 51894-03-05

Lab ID: N050237-003

Client Sample ID: 412-P4

Collection Date: 3/16/2022 2:30:00 PM

Print Date: 18-Apr-22

Matrix: PAINT CHIP

Analyse	es	Resu	ılt	PQL Qu	al Units	DF	Date A	Analyzed
ICP MI	ETALS BY STLC							
		EPA 3010A		V	VET/ EPA 60	10B		
RunID:	NV00922-ICP2_220415C	QC Batch:	92437		Р	repDate:	4/15/2022	Analyst: DJ
Lead			1.7	0.31	mg/L	5	4/1	5/2022 07:07 PM

Qualifiers: B Analyte detected in the associated Method Blank

H Holding times for preparation or analysis exceeded

S Spike/Surrogate outside of limits due to matrix interference

DO Surrogate Diluted Out

E Value above quantitation rangeND Not Detected at the Reporting I

Not Detected at the Reporting Limit



ASSET Laboratories

Date: 18-Apr-22

CLIENT: Geocon Consultants, Inc.

Work Order: N050237

Project: YREKA-CARNEGIE, 51894-03-05

ANALYTICAL QC SUMMARY REPORT

TestCode: 6010_ST

Sample ID: MB-92362	SampType: MBLK	TestCode: 6010_ST Units: mg/L	Prep Date: 4/12/2022	RunNo: 161550
Client ID: PBS	Batch ID: 92362	TestNo: WET/ EPA 60 EPA 3010A	Analysis Date: 4/12/2022	SeqNo: 4597986
Analyte	Result	PQL SPK value SPK Ref Val	%REC LowLimit HighLimit RPD Ref Val	%RPD RPDLimit Qual
Lead	ND	0.0500		
Sample ID: MB-92285 STLC	SampType: MBLK	TestCode: 6010_ST Units: mg/L	Prep Date: 4/12/2022	RunNo: 161550
Client ID: PBS	Batch ID: 92362	TestNo: WET/ EPA 60 EPA 3010A	Analysis Date: 4/12/2022	SeqNo: 4597988
Analyte	Result	PQL SPK value SPK Ref Val	%REC LowLimit HighLimit RPD Ref Val	%RPD RPDLimit Qual
Lead	0.020	0.250		
Sample ID: MB-92314 STLC	SampType: MBLK	TestCode: 6010_ST Units: mg/L	Prep Date: 4/12/2022	RunNo: 161550
Client ID: PBS	Batch ID: 92362	TestNo: WET/ EPA 60 EPA 3010A	Analysis Date: 4/12/2022	SeqNo: 4597989
Analyte	Result	PQL SPK value SPK Ref Val	%REC LowLimit HighLimit RPD Ref Val	%RPD RPDLimit Qual
Lead	0.026	0.250		
Sample ID: LCS-92362	SampType: LCS	TestCode: 6010_ST Units: mg/L	Prep Date: 4/12/2022	RunNo: 161550
Client ID: LCSS	Batch ID: 92362	TestNo: WET/ EPA 60 EPA 3010A	Analysis Date: 4/12/2022	SeqNo: 4597990
Analyte	Result	PQL SPK value SPK Ref Val	%REC LowLimit HighLimit RPD Ref Val	%RPD RPDLimit Qual
Lead	0.495	0.0500 0.5000 0	99.0 85 115	
Sample ID: N050247-001A-DUP	SampType: DUP	TestCode: 6010_ST Units: mg/L	Prep Date: 4/12/2022	RunNo: 161550
Client ID: ZZZZZZ	Batch ID: 92362	TestNo: WET/ EPA 60 EPA 3010A	Analysis Date: 4/12/2022	SeqNo: 4598155
Analyte	Result	PQL SPK value SPK Ref Val	%REC LowLimit HighLimit RPD Ref Val	%RPD RPDLimit Qual
Lead	0.003	0.0500	0.005724	0 20

Qualifiers:

- B Analyte detected in the associated Method Blank
- ND Not Detected at the Reporting Limit
- DO Surrogate Diluted Out

- E Value above quantitation range
- R RPD outside accepted recovery limits
 - Calculations are based on raw values

- H Holding times for preparation or analysis exceeded
- S Spike/Surrogate outside of limits due to matrix interference



CLIENT: Geocon Consultants, Inc.

Work Order: N050237

Project: YREKA-CARNEGIE, 51894-03-05

ANALYTICAL QC SUMMARY REPORT

TestCode: 6010_ST

Sample ID: N050247-001A-MS	SampType: MS	TestCode: 6010_ST	Units: mg/L	Prep Date: 4/12/2022	RunNo: 161550
Client ID: ZZZZZZ	Batch ID: 92362	TestNo: WET/ EPA 60	EPA 3010A	Analysis Date: 4/12/2022	SeqNo: 4598157
Analyte	Result	PQL SPK value S	PK Ref Val %REG	C LowLimit HighLimit RPD Ref Val	%RPD RPDLimit Qual
Lead	0.408	0.0500 0.5000	0.005724 80.5	75 125	
Sample ID: N050247-001A-MSD	SampType: MSD	TestCode: 6010_ST	Units: mg/L	Prep Date: 4/12/2022	RunNo: 161550
Sample ID: N050247-001A-MSD Client ID: ZZZZZZ	SampType: MSD Batch ID: 92362	TestCode: 6010_ST TestNo: WET/ EPA 60	· ·	Prep Date: 4/12/2022 Analysis Date: 4/12/2022	RunNo: 161550 SeqNo: 4598158
	. 21	TestNo: WET/ EPA 60	· ·	Analysis Date: 4/12/2022	SeqNo: 4598158

Qualifiers:

B Analyte detected in the associated Method Blank

ND Not Detected at the Reporting Limit

DO Surrogate Diluted Out

- E Value above quantitation range
- R RPD outside accepted recovery limits

Calculations are based on raw values

CALIFORNIA | P:562.219.7435 F:562.219.7436
11110 Artesia Blvd., Ste B, Cerritos, CA 90703
ELAP Cert 2921
FPA ID CA01638

NEVADA | P:702.307.2659 F:702.307.2691 3151 W. Post Rd., Las Vegas, NV 89118 ELAP Cert 2676 | NV Cert NV00922 ORELAP/NELAP Cert 4046

- H Holding times for preparation or analysis exceeded
- S Spike/Surrogate outside of limits due to matrix interference

Work Order: N050237

Project: YREKA-CARNEGIE, 51894-03-05

ANALYTICAL QC SUMMARY REPORT

TestCode: 6010_ST

H Holding times for preparation or analysis exceeded

Spike/Surrogate outside of limits due to matrix interference

Sample ID: MB-92437	SampType: MBLK	TestCode: 6010_ST Units: mg/L	Prep Date: 4/15/2022	RunNo: 161650
Client ID: PBS	Batch ID: 92437	TestNo: WET/ EPA 60 EPA 3010A	Analysis Date: 4/15/2022	SeqNo: 4602544
Analyte	Result	PQL SPK value SPK Ref Val	%REC LowLimit HighLimit RPD Ref Val	%RPD RPDLimit Qual
Lead	ND	0.050		
Sample ID: MB-92390 STLC	SampType: MBLK	TestCode: 6010_ST Units: mg/L	Prep Date: 4/15/2022	RunNo: 161650
Client ID: PBS	Batch ID: 92437	TestNo: WET/ EPA 60 EPA 3010A	Analysis Date: 4/15/2022	SeqNo: 4602546
Analyte	Result	PQL SPK value SPK Ref Val	%REC LowLimit HighLimit RPD Ref Val	%RPD RPDLimit Qual
Lead	ND	0.25		
Sample ID: LCS-92437	SampType: LCS	TestCode: 6010_ST Units: mg/L	Prep Date: 4/15/2022	RunNo: 161650
Client ID: LCSS	Batch ID: 92437	TestNo: WET/ EPA 60 EPA 3010A	Analysis Date: 4/15/2022	SeqNo: 4602547
Analyte	Result	PQL SPK value SPK Ref Val	%REC LowLimit HighLimit RPD Ref Val	%RPD RPDLimit Qual
Lead	0.510	0.050 0.5000 0	102 85 115	
Sample ID: N050263-001H-MS	SampType: MS	TestCode: 6010_ST Units: mg/L	Prep Date: 4/15/2022	RunNo: 161650
Client ID: ZZZZZZ	Batch ID: 92437	TestNo: WET/ EPA 60 EPA 3010A	Analysis Date: 4/15/2022	SeqNo: 4602553
Analyte	Result	PQL SPK value SPK Ref Val	%REC LowLimit HighLimit RPD Ref Val	%RPD RPDLimit Qual
Lead	0.463	0.050 0.5000 0	92.6 75 125	
Sample ID: N050263-001H-MSD	SampType: MSD	TestCode: 6010_ST Units: mg/L	Prep Date: 4/15/2022	RunNo: 161650
Client ID: ZZZZZZ		TestNo: WET/ EPA 60 EPA 3010A	Analysis Date: 4/4E/2022	SeqNo: 4602554
Client ID: ZZZZZZ	Batch ID: 92437	Testino: WET/ EPA 60 EPA 3010A	Analysis Date: 4/15/2022	Seq140. 4602334
Analyte	Batch ID: 92437 Result	PQL SPK value SPK Ref Val	%REC LowLimit HighLimit RPD Ref Val	%RPD RPDLimit Qual

Qualifiers:

- B Analyte detected in the associated Method Blank
- ND Not Detected at the Reporting Limit
- DO Surrogate Diluted Out

- Value above quantitation range
- RPD outside accepted recovery limits

Calculations are based on raw values

ASSET LABORATORIES "Serving Clients with Passion and Professionalism"

CALIFORNIA | P:562.219.7435 F:562.219.7436 11110 Artesia Blvd., Ste B, Cerritos, CA 90703

ELAP Cert 2921

EPA ID CA01638

Work Order: N050237

YREKA-CARNEGIE, 51894-03-05 Project:

ANALYTICAL QC SUMMARY REPORT

TestCode: 6010_ST

Sample ID: N050287-001A-DUP	SampType: DUP	TestCode: 6010_ST Units: mg/L	Prep Date: 4/15/2022	RunNo: 161650
Client ID: ZZZZZZ	Batch ID: 92437	TestNo: WET/ EPA 60 EPA 3010A	Analysis Date: 4/15/2022	SeqNo: 4602567
Analyte	Result	PQL SPK value SPK Ref Val	%REC LowLimit HighLimit RPD Ref Val	%RPD RPDLimit Qual
Lead	0.083	0.050	0.08452	1.57 20
Sample ID: N050287-001A-MS	SampType: MS	TestCode: 6010_ST Units: mg/L	Prep Date: 4/15/2022	RunNo: 161650
Client ID: ZZZZZZ	Batch ID: 92437	TestNo: WET/ EPA 60 EPA 3010A	Analysis Date: 4/15/2022	SeqNo: 4602568
Analyte	Result	PQL SPK value SPK Ref Val	%REC LowLimit HighLimit RPD Ref Val	%RPD RPDLimit Qual
Lead	0.599	0.050 0.5000 0.08452	103 75 125	
Sample ID: N050287-002A-DUP	SampType: DUP	TestCode: 6010_ST Units: mg/L	Prep Date: 4/15/2022	RunNo: 161650
Client ID: ZZZZZZ	Batch ID: 92437	TestNo: WET/ EPA 60 EPA 3010A	Analysis Date: 4/15/2022	SeqNo: 4602574
Analyte	Result	PQL SPK value SPK Ref Val	%REC LowLimit HighLimit RPD Ref Val	%RPD RPDLimit Qual
Lead	0.114	0.050	0.1162	2.10 20

Qualifiers:

B Analyte detected in the associated Method Blank

ND Not Detected at the Reporting Limit

DO Surrogate Diluted Out

- RPD outside accepted recovery limits

Calculations are based on raw values

NEVADA | P:702.307.2659 F:702.307.2691 3151 W. Post Rd., Las Vegas, NV 89118 ELAP Cert 2676 | NV Cert NV00922 ORELAP/NELAP Cert 4046

- Value above quantitation range

ASSET LABORATORIES "Serving Clients with Passion and Professionalism"

CALIFORNIA | P:562.219.7435 F:562.219.7436 11110 Artesia Blvd., Ste B, Cerritos, CA 90703 ELAP Cert 2921 EPA ID CA01638

H Holding times for preparation or analysis exceeded

Spike/Surrogate outside of limits due to matrix interference

Work Order: N050237

Project: YREKA-CARNEGIE, 51894-03-05

ANALYTICAL QC SUMMARY REPORT

TestCode: 6010_TC

Sample ID: MB-92362	SampType: MBLK	TestCode: 6010_TC Units: mg/L	Prep Date: 4/12/2022	RunNo: 161554
Client ID: PBS	Batch ID: 92362	TestNo: EPA 1311/60 EPA 3010A	Analysis Date: 4/12/2022	SeqNo: 4598181
Analyte	Result	PQL SPK value SPK Ref Val	%REC LowLimit HighLimit RPD Ref Val	%RPD RPDLimit Qual
Lead	ND	0.050		
Sample ID: MB-92350 TCLP	SampType: MBLK	TestCode: 6010_TC Units: mg/L	Prep Date: 4/12/2022	RunNo: 161554
Client ID: PBS	Batch ID: 92362	TestNo: EPA 1311/60 EPA 3010A	Analysis Date: 4/12/2022	SeqNo: 4598182
Analyte	Result	PQL SPK value SPK Ref Val	%REC LowLimit HighLimit RPD Ref Val	%RPD RPDLimit Qual
Lead	ND	0.050		
Sample ID: LCS-92362	SampType: LCS	TestCode: 6010_TC Units: mg/L	Prep Date: 4/12/2022	RunNo: 161554
Client ID: LCSS	Batch ID: 92362	TestNo: EPA 1311/60 EPA 3010A	Analysis Date: 4/12/2022	SeqNo: 4598185
Analyte	Result	PQL SPK value SPK Ref Val	%REC LowLimit HighLimit RPD Ref Val	%RPD RPDLimit Qual
Lead	0.495	0.050 0.5000 0	99.0 85 115	
Sample ID: N050247-001A-DUP	SampType: DUP	TestCode: 6010_TC Units: mg/L	Prep Date: 4/12/2022	RunNo: 161554
Client ID: ZZZZZZ	Batch ID: 92362	TestNo: EPA 1311/60 EPA 3010A	Analysis Date: 4/12/2022	SeqNo: 4598195
Analyte	Result	PQL SPK value SPK Ref Val	%REC LowLimit HighLimit RPD Ref Val	%RPD RPDLimit Qual
Lead	0.003	0.050	0.005724	0 20
Sample ID: N050247-001A-MS	SampType: MS	TestCode: 6010_TC Units: mg/L	Prep Date: 4/12/2022	RunNo: 161554
Client ID: ZZZZZZ	Batch ID: 92362	TestNo: EPA 1311/60 EPA 3010A	Analysis Date: 4/12/2022	SeqNo: 4598197
Analyte	Result	PQL SPK value SPK Ref Val	%REC LowLimit HighLimit RPD Ref Val	%RPD RPDLimit Qual
Lead	0.408	0.050 0.5000 0.005724	80.5 75 125	

Qualifiers:

- B Analyte detected in the associated Method Blank
- ND Not Detected at the Reporting Limit
- DO Surrogate Diluted Out

- Value above quantitation range
- RPD outside accepted recovery limits
 - Calculations are based on raw values

- H Holding times for preparation or analysis exceeded
- Spike/Surrogate outside of limits due to matrix interference



Work Order: N050237

YREKA-CARNEGIE, 51894-03-05 Project:

ANALYTICAL QC SUMMARY REPORT

TestCode: 6010_TC

Sample ID:	N050247-001A-MSD	SampType: MSD	TestCod	de: 6010_TC	Units: mg/L		Prep Da	te: 4/12/20	22	RunNo: 16 1	1554	
Client ID:	ZZZZZZ	Batch ID: 92362	TestN	lo: EPA 1311/	60 EPA 3010A		Analysis Da	te: 4/12/20	22	SeqNo: 459	98198	
Analyte		Result	PQL	SPK value	SPK Ref Val	%REC	LowLimit	HighLimit	RPD Ref Val	%RPD	RPDLimit	Qual
Lead		0.475	0.050	0.5000	0.005724	93.8	75	125	0.4083	15.1	20	

Qualifiers:

B Analyte detected in the associated Method Blank

ND Not Detected at the Reporting Limit

DO Surrogate Diluted Out

- Value above quantitation range
- RPD outside accepted recovery limits

Calculations are based on raw values

CALIFORNIA | P:562.219.7435 F:562.219.7436 11110 Artesia Blvd., Ste B, Cerritos, CA 90703

- H Holding times for preparation or analysis exceeded
- Spike/Surrogate outside of limits due to matrix interference

Work Order: N050237

Project: YREKA-CARNEGIE, 51894-03-05

ANALYTICAL QC SUMMARY REPORT

TestCode: 6010_TC

Sample ID: MB-92397 TCLP Client ID: PBS	SampType: MBLK	TestCode: 6010_TC Units: mg/L	Prep Date: 4/15/2022	RunNo: 161650
Client ID: PBS	Batch ID: 92437	TestNo: EPA 1311/ 60 EPA 3010A	Analysis Date: 4/15/2022	SeqNo: 4603187
Analyte	Result	PQL SPK value SPK Ref Val	%REC LowLimit HighLimit RPD Ref Val	%RPD RPDLimit Qual
Lead	ND	0.050		
Sample ID: LCS-92437	SampType: LCS	TestCode: 6010_TC Units: mg/L	Prep Date: 4/15/2022	RunNo: 161650
Client ID: LCSS	Batch ID: 92437	TestNo: EPA 1311/60 EPA 3010A	Analysis Date: 4/15/2022	SeqNo: 4603189
Analyte	Result	PQL SPK value SPK Ref Val	%REC LowLimit HighLimit RPD Ref Val	%RPD RPDLimit Qual
Lead	0.510	0.050 0.5000 0	102 85 115	
Sample ID: N050263-001H-MS	SampType: MS	TestCode: 6010_TC Units: mg/L	Prep Date: 4/15/2022	RunNo: 161650
Client ID: ZZZZZZ	Batch ID: 92437	TestNo: EPA 1311/60 EPA 3010A	Analysis Date: 4/15/2022	SeqNo: 4603195
Analyte	Result	PQL SPK value SPK Ref Val	%REC LowLimit HighLimit RPD Ref Val	%RPD RPDLimit Qual
Lead	0.463	0.050 0.5000 0	92.6 75 125	
Sample ID: N050263-001H-MSD	SampType: MSD	TestCode: 6010_TC Units: mg/L	Prep Date: 4/15/2022	RunNo: 161650
Client ID: ZZZZZZ	Batch ID: 92437	TestNo: EPA 1311/60 EPA 3010A	Analysis Date: 4/15/2022	SeqNo: 4603196
Analyte	Result	PQL SPK value SPK Ref Val	%REC LowLimit HighLimit RPD Ref Val	%RPD RPDLimit Qual
Lead	0.463	0.050 0.5000 0	92.5 75 125 0.4631	0.0918 20
Sample ID: N050287-001A-DUP	SampType: DUP	TestCode: 6010_TC Units: mg/L	Prep Date: 4/15/2022	RunNo: 161650
Client ID: ZZZZZZ	Batch ID: 92437	TestNo: EPA 1311/60 EPA 3010A	Analysis Date: 4/15/2022	SeqNo: 4603209
Analyte	Result	PQL SPK value SPK Ref Val	%REC LowLimit HighLimit RPD Ref Val	%RPD RPDLimit Qual
Lead	0.083	0.050	0.08452	1.57 20

Qualifiers:

- B Analyte detected in the associated Method Blank
- ND Not Detected at the Reporting Limit
- DO Surrogate Diluted Out

- E Value above quantitation range
- R RPD outside accepted recovery limits
 Calculations are based on raw values

- H Holding times for preparation or analysis exceeded
- S Spike/Surrogate outside of limits due to matrix interference



CALIFORNIA | P:562.219.7435 F:562.219.7436 11110 Artesia Blvd., Ste B, Cerritos, CA 90703 ELAP Cert 2921 EPA ID CA01638

Work Order: N050237

Project: YREKA-CARNEGIE, 51894-03-05

ANALYTICAL QC SUMMARY REPORT

TestCode: 6010_TC

Sample ID: N050287-001A-MS	SampType: MS	TestCode: 6010_TC Units: n	ng/L Prep Date: 4/15/2022	RunNo: 161650
Client ID: ZZZZZZ	Batch ID: 92437	TestNo: EPA 1311/60 EPA 301	0A Analysis Date: 4/15/2022	SeqNo: 4603210
Analyte	Result	PQL SPK value SPK Ref Val	%REC LowLimit HighLimit RPD Ref Val	%RPD RPDLimit Qual
Lead	0.599	0.050 0.5000 0	120 75 125	
Sample ID: N050287-002A-DUP	SampType: DUP	TestCode: 6010_TC Units: n	ng/L Prep Date: 4/15/2022	RunNo: 161650
Client ID: ZZZZZZ	Batch ID: 92437	TestNo: EPA 1311/60 EPA 301	0A Analysis Date: 4/15/2022	SeqNo: 4603216
Analyte	Result	PQL SPK value SPK Ref Val	%REC LowLimit HighLimit RPD Ref Val	%RPD RPDLimit Qual
Lead	0.114	0.050	0.1162	2.10 20

Qualifiers:

B Analyte detected in the associated Method Blank

ND Not Detected at the Reporting Limit

DO Surrogate Diluted Out

- E Value above quantitation range
- R RPD outside accepted recovery limits

Calculations are based on raw values

ASSET LABORATORIES CALIFORNIA | 11110 Artesia

CALIFORNIA P:562.219.7435 F:562.219.7436
11110 Artesia Blvd., Ste B, Cerritos, CA 90703
ELAP Cert 2921
EPA ID CA01638

- H Holding times for preparation or analysis exceeded
- S Spike/Surrogate outside of limits due to matrix interference

Subject: FW: YREKA-CARNEGIE, 51894-03-05 (ASSET Labs No. N049991)

From: "Reports LV" <reports.lv@assetlaboratories.com>

Date: 4/9/2022, 12:33 AM

To: "'Mary Ann Balilu'" <maryann.balilu@assetlaboratoriesph.com>, "'Rustico Aquino'"

<rustico.aquino@assetlaboratoriesph.com>, <yoandra@assetlaboratories.com>

I logged it to N050237

Thanks, Sonny

From: Chris Giuntoli <giuntoli@geoconinc.com>

Sent: Friday, April 8, 2022 4:54 PM

To: 'Reports ASSET Laboratories' <reports.lv@assetlaboratories.com>; Fernando Rivera

<fernando@assetlaboratories.com>

Subject: RE: YREKA-CARNEGIE, 51894-03-05 (ASSET Labs No. N049991)

Hi,

For lab no. N049991, if there is sufficient sample volume remaining, please run these additional analyses on a 5-day TAT:

412-P2, run TCLP lead; 412-P3, run TCLP lead; and 412-P4, run WET lead.

Regards, Chris

From: Reports LV <reports.lv@assetlaboratories.com>

Sent: Friday, April 01, 2022 5:09 PM

To: Chris Giuntoli <giuntoli@geoconinc.com>

Cc: 'Marlon Cartin' <marlon@assetlaboratories.com>

Subject: YREKA-CARNEGIE, 51894-03-05 (ASSET Labs No. N049991)

Enclosed is the final report for the above project.

Thanks,

Fern Rivera

Nevada: 3151 W. Post Road, Las Vegas, NV 89118 **I P:** 702.307.2659 Ext. 412 **I F:** 702.307.2691 California: 11060 Artesia Blvd., Ste. C, Cerritos, CA 90703 **I P:** 562.219.7435 **I F:** 562.219.7436

www.assetlaboratories.com

1 of 2 4/14/2022, 5:41 PM

ASSET Laboratories

Please review the checklist below. Any NO and/or NA signifies non-compliance. Any non-compliance will be noted and must be understood as having an impact on the quality of the data. All tests will be performed as requested regardless of any compliance issues.

If you have any questions or further instruction, please contact our Project Coordinator at (702) 307-2659.

Change Order Checklist

Client Name: GEOCO0	2	Date / Time Created: 4/11/2022 2:49:43 PM			
Work Order Number: NO	050237		Created by: YI	₹	
Checklist completed by:	Signature	4/11/2022 Date	Reviewed by:	### 4/14/2 Initials Date	022
1. All samples within holding	g time?	Yes 🗹	No 🗆		
2. Refrigerator temperature	in compliance?	Yes 🔽	No 🗆		
3. Change Order document	s present?	Yes 🗸	No 🗆		

Comments:

Limited samples.

ASSET Laboratories

WORK ORDER Summary

12-Apr-22

WorkOrder: N050237

Client ID: GEOCO02

Project: YREKA-CARNEGIE, 51894-03-05

Date Received: 4/8/2022

Comments: Addendum WO for N049991

Sample ID	Client Sample ID	Date Collected	Date Due	Matrix	Test No	Test Name	Hld MS Sub Storage
N050237-001A	412-P2	3/17/2022 1:00:00 PM	4/15/2022	Paint Chip	EPA 1311	TCLP Sample Prep (Metals)	□ □ WS
			4/15/2022		EPA 3010A	AQPREP TOTAL METALS: ICP, FLAA	□ □ WS
			4/15/2022		EPA 1311/ 6010B	ICP METALS by TCLP Extraction	□ □ WS
N050237-002A	412-P3	3/16/2022 3:00:00 PM	4/15/2022		EPA 1311	TCLP Sample Prep (Metals)	□ □ WS
			4/15/2022		EPA 3010A	AQPREP TOTAL METALS: ICP, FLAA	□ □ WS
			4/15/2022		EPA 1311/ 6010B	ICP METALS by TCLP Extraction	□ □ WS
N050237-003A	412-P4	3/16/2022 2:30:00 PM	4/15/2022		EPA 3010A	AQPREP TOTAL METALS: ICP, FLAA for STLC Extracts	☐ ☐ INTRANS
			4/15/2022		WET/ EPA 6010B	ICP METALS by STLC	☐ ☐ INTRANS
			4/15/2022		WET	STLC Sample Prep Metals	☐ ☐ INTRANS
N050237-004A	FOLDER	4/15/2022	4/15/2022		Folder	Folder	LAB

QC Level: RTNE

APPENDIX B





sout from

Taken by Chief Brian Bowles 1025-11

old diesel tank Silled with slurry to
within 4" of top @ vent pipe. No visible
or smell of diesel in soil. Tank was pumped
out and filled with slurry by Evans const.
per mark Rafelli who was there at the
time. Rich Bettis supervised the work tw
Evans Construction.

Met with Many Frances Muthish,

Steve Baker, Brian Bowles to discuss
the tank issue. It was decided to be
a non-issue and work was to proceed
with the electrical, MFM researched
and the tank being less than 1100
gallons did not require removal.

Man Schmitt

THE RESIDENCE OF THE PROPERTY OF THE PROPERTY

Nicole Hastings-Bethel

From: Alexa Roche <aroche@co.siskiyou.ca.us>
Sent: Wednesday, March 03, 2021 4:06 PM

To: Nicole Hastings-Bethel
Cc: Alex McBride; Rick Dean

Subject: RE: Carnegie Parcels & UST Closure

Hi Nicole,

After discussing with my supervisor, it has been confirmed no further action is required. It is up to the facility owner if they would want to continue any further testing or take action on the abandoned tank. If you are interested in requiring a permit for a tank pull, let me know.

Sincerely,

Alexa Roche
Environmental Health Specialist I
Siskiyou County Environmental Health Division
Office: 530-841-2100

Desk: 530-841-2117 Fax: 530-841-4076

www.co.siskiyou.ca.us/page/environmental-health-divsion

From: Nicole Hastings-Bethel hastings@geoconinc.com

Sent: Wednesday, March 3, 2021 8:01 AM

To: Alexa Roche <aroche@co.siskiyou.ca.us>
Cc: Alex McBride <alex@siskiyoucounty.org>
Subject: RE: Carnegie Parcels & UST Closure

Hi Alexa,

Have you had a chance to discuss the assumed unpermitted UST abandoned in 2011 with your supervisor and what the County is going to require of the City to come into compliance?

Thanks!

Please note: In order to do our part to reduce the spread of COVID-19, many Geocon personnel will be working remotely. During this time, our office lines may not be answered. Please also consider contacting us via email, cell phone, or text for the foreseeable future. Thank you!

Nicole Hastings-Bethel

P|916.852.9118 ext. 515 M|805.801.4998

From: Nicole Hastings-Bethel

Sent: Friday, February 19, 2021 10:35 AM

To: Alexa Roche **Cc:** Alex McBride

Subject: RE: Carnegie Parcels & UST Closure

Hi Alexa,

I've attached the memo from the City documenting the UST found in 2011. As I mentioned on the phone, I am comfortable with the documentation of the 1989 UST that was removed from the police department. There appears to have been 3 USTs listed on that one permit but they appear to be for different City properties: police department, fire department, and corporate yard. There is also just one UST identified in the figure that shows the police department which would also support this.

What I would like a recommendation on is how the County wants to handle the apparently undocumented UST that was discovered in 2011 and based on the attached memo, was abandoned in place. Since you have not found County records documenting the abandonment of this UST it may have been done without County oversight. You mentioned new guidance is anticipated in 2024 that will require removal of all single-wall USTs – will this include USTs that were abandoned in place?

Thanks again for your help on this one.

Please note: In order to do our part to reduce the spread of COVID-19, many Geocon personnel will be working remotely. During this time, our office lines may not be answered. Please also consider contacting us via email, cell phone, or text for the foreseeable future. Thank you!

Nicole Hastings-Bethel

P|916.852.9118 ext. 515 M|805.801.4998

From: Alexa Roche [mailto:aroche@co.siskiyou.ca.us]

Sent: Friday, February 19, 2021 7:44 AM

To: Nicole Hastings-Bethel

Cc: Alex McBride

Subject: RE: Carnegie Parcels & UST Closure

Hi Nicole,

After reviewing the folder, it is looking like compliance was reached when testing was conducted during the tank pull for the two tanks. It is up to your organizations' discretion in regard to pursing any further action. I hope this answers your question, if not I will be in my office today.

Sincerely,

Alexa Roche Environmental Health Specialist I Siskiyou County Environmental Health Division Office: 530-841-2100

Desk: 530-841-2117 Fax: 530-841-4076

www.co.siskiyou.ca.us/page/environmental-health-divsion

From: Nicole Hastings-Bethel < hastings@geoconinc.com >

Sent: Wednesday, February 17, 2021 10:29 AM
To: Alexa Roche aroche@co.siskiyou.ca.us
Cc: Alex McBride alex@siskiyoucounty.org
Subject: RE: Carnegie Parcels & UST Closure

Hi Alexa.

Thank you for providing the map, and sorry for the delay in my response. So, the map you provided of the UST removed in 1989 is about the same location as the UST that was abandoned in place in 2011. It seems a little odd given the small space, but not unheard of that multiple USTs would be located in the same area and one could go unnoticed, which is

my best guess as to what happened here. The notes from the 2011 UST memo clearly state that the UST was pumped and backfilled with cement slurry, so I do not believe this is a case where the UST was recorded as removed but really abandoned in place.

Now the other and more tricky part of my question on this site still needs to be addressed and that is what does the City need to do in order to come into compliance with the County regarding the abandoned UST located in about the same location on the east side of the existing building?

Thanks!

Please note: In order to do our part to reduce the spread of COVID-19, many Geocon personnel will be working remotely. During this time, our office lines may not be answered. Please also consider contacting us via email, cell phone, or text for the foreseeable future. Thank you!

Nicole Hastings-Bethel

P|916.852.9118 ext. 515 M|805.801.4998

From: Alexa Roche [mailto:aroche@co.siskiyou.ca.us]

Sent: Wednesday, February 10, 2021 7:23 AM **To:** Nicole Hastings-Bethel; Alex McBride **Subject:** RE: Carnegie Parcels & UST Closure

Hi Nicole,

I attached the only map drawing we have of for the site and I hope it will be enough information for your project.

Let me know if you have any further questions.

Sincerely,

Alexa Roche
Environmental Health Specialist I
Siskiyou County Environmental Health Division
Office: 530-841-2100

Desk: 530-841-2117 Fax: 530-841-4076

www.co.siskiyou.ca.us/page/environmental-health-divsion

From: Nicole Hastings-Bethel hastings@geoconinc.com

Sent: Thursday, February 4, 2021 8:43 AM

To: Alexa Roche <aroche@co.siskiyou.ca.us>; Alex McBride <alex@siskiyoucounty.org>

Subject: RE: Carnegie Parcels & UST Closure

Hi Alexa,

Thanks for taking the time to dig this out. I've spent plenty of time with unorganized file boxes and understand the time it takes! If you can't share the map with us, hopefully you can share it with the City or Alex with the County so they can at least show me on a current map where the UST(s) and piping were located.

This will wrap up the UST from 1989 and rumors of a heating oil UST on the Site, now what are your thoughts on this UST that was apparently abandoned in place in 2011? If the County does not have records, what do we need to do to bring it into compliance?

Thanks again!

Nicole Hastings-Bethel

P|916.852.9118 ext. 515 M|805.801.4998

From: Alexa Roche [mailto:aroche@co.siskiyou.ca.us]

Sent: Wednesday, February 03, 2021 5:12 PM **To:** Nicole Hastings-Bethel; Alex McBride **Subject:** RE: Carnegie Parcels & UST Closure

Hi Nicole,

My apologies for the lack of response, it's been tricky finding this file. We store older files in a not so organized fashion and I had to do some organizing myself before finding the folder. Unfortunately, due to our county regulation I cannot share the actual map of USTs location but I should know by tomorrow if I approval to share. I attached what documents were deemed appropriate and could be useful for your research.

Let me know fi you have any further questions.

Sincerely,

Alexa Roche Environmental Health Specialist I Siskiyou County Environmental Health Division Office: 530-841-2100

Desk: 530-841-2117 Fax: 530-841-4076

www.co.siskiyou.ca.us/page/environmental-health-divsion

From: Nicole Hastings-Bethel hastings@geoconinc.com

Sent: Wednesday, February 3, 2021 2:10 PM

To: Alex McBride <alex@siskiyoucounty.org>; Nancy Hayden <nhayden@co.siskiyou.ca.us>

Cc: Alexa Roche <aroche@co.siskiyou.ca.us>
Subject: RE: Carnegie Parcels & UST Closure

Hi Nancy and Alexa,

Sorry to keep bugging you guys about this, but I'm trying to get this Phase I Environmental Site Assessment back to the City and our recommendations for additional work hinge on how the County views the documentation for these two USTs.

I understand the County may no longer have the record for the UST removed in 1989, but based on the documentation provided by the City (see attached, it appears as though this UST was removed under the appropriate County guidelines at the time given the completed County Permit and signed off closure inspection. It would be really good to know where the UST was, but that was not in the City's records. For this UST, if you are not able to provide any additional documents, can you at least comment on what the procedure would have been to confirm a UST had not leaked? Were samples always required in 1989 or was a visual inspection typically enough to approve closure?

Now, for the UST abandonment from 2011, we do not have documentation of any County records or correspondence. Not to say it did not happen, but some assumptions will likely have to be made if additional records are not identified. The memo states that because the UST was less than 1,100 gallons that it did not require removal. Do you know if this was a standard practice in 2011 and if so is that still the case today? Based on the memo, the UST appears to have been abandoned properly, it was pumped and then filled with a cement slurry. The location adjacent to the building and other utility lines makes sense for abandonment vs removal. If the County does not permit or have any concerns about this abandoned UST, then please let me know. However, if abandonment or even documentation of a UST would typically be

permitted with the County then please let me know what the City needs to do in order to bring this UST into compliance with the County.

Hopefully this gives you a little more guidance about what we are looking for and if either are you are not the appropriate party to answer these questions, can you put us in contact or forward this email to whoever is?

Thank you for your time.

Nicole Hastings-Bethel

P|916.852.9118 ext. 515 M|805.801.4998

From: Alex McBride [mailto:Alex@siskiyoucounty.org]

Sent: Tuesday, December 15, 2020 9:24 AM

To: Nancy Hayden

Cc: Alexa Roche; Nicole Hastings-Bethel **Subject:** Carnegie Parcels & UST Closure

Hi Nancy,

Hoping we might be able to use a few new strategies to find the closed UST file for the Carnegie Building in Yreka (The Old Yreka Police Department Station). The closure was from 2011 and I just found a picture of the UST Closure Permit in the City File (attached). Maybe we can search CMHC by the closure number? It should be the first one marked (Police). This also might mean the UST is in some larger file under the City of Yreka which did a few closures simultaneously.

Strategy number 2 – I've also found the old APN's prior to the Boundary Line Adjustment:

• 053-352-030; 040; 100

Last hope Strategy - the UST sat pretty close to the East property line, so if the above doesn't work, maybe a quick look on the neighbors parcel?

• 053-352-160

If you still can't find the file, Nicole and I will give up and find another work around. Thanks again for the power assist with this unfortunately long, and missing file search!

Best,

Alex



Alexandria McBride

Program Manager Siskiyou Economic Development 1512 South Oregon Street, Yreka, CA 96097

O: 530.842.1638

E: alex@siskiyoucounty.org

APPENDIX C

Siskiyou County Community Development-Environmental Health Division 806 South Main Street, Yreke CA 96097 Telephone: (530) 841-2100 FAX: (530) 841-4076

WATER WELL PERMIT

T45N R 7Ws 22
PERMIT#W22014

	PERMIT#WZZOI4
APPLICANT (Must be Scensed contractor or property owner and must be legible)	Property Location Property Owner City of Yreke
Name Geocon Consultants, Inc	Assessors parcel # 053-352-160
Address 3160 Gold Valley Drive, Suite 800	Location 412 West Miner Street, Yreka, CA
Mailing Address	Parcel Size 0.4 acre
City, State, Zip Code Rancho Cordova, CA 95742	WELL CONTRACTOR
	Name PeneCore Drilling
Telephone 805-801-4998 (Nicole Hastings, cell)	Mailing Address 220 N. East Street
Well Type Annular Seal Depth ☐ Domestic	City, State, Zip Code Woodland, CA 95776
☐ Industrial	Telephone 530-661-3600
Agricultural 20 foot minimum Dublic 50 foot minimum	License # 906899
☐ Monitoring as approved #	FEES-Subject to Change
□ Destructionn/a □ Soil boresas approved #.3	Water Well permit
Other as approved Minimum thickness of annular space seal is 2 inches	Water Well destruction\$185 Monitoring Well(s) construction or destruction
A PLOT PLAN MUST be submitted on an 81/2 x 11 sheet of	and Soil bores
paper. It must include all property boundaries, waterways, roads,	210 IOL GROS SEGMENTAL POLICIMAA COURT POLICIA A COURT POLICIA
septic systems and structures, location of the proposed well in relationship to the property boundaries.	
Permit Conditions	For Official Use Only
Well driller must provide a minimum of 24 hours The principal installing an elegan appular coal.	Property Owner Verification 1/25/2522 & An
notice prior to installing or placing annular seal. • All wells must be drilled under a C-57 license	Set back Requirements
Applicant/well driller is responsible for maintaining all setbacks as approved by on location map below	Flood NA
including a minimum of 100 feet from any	Zoning NA
established on-site sewage disposal location. Owner and well contractor are required to submit a	
completed well log within 30 days of well completion.	Received by
This permit does not guarantee issuance of any other development permits or land use requests for	Fee Received \$ 300 Ck#396
this property.	Permission is hearby granted for the above well work in accordance with all State and County laws and standards as provided in Siskiyou
This permit expires six months from the date of issuance.	County Code, Title 5 Chapter 8 and any conditions as set forth in this permit.
Owner/Contractor Signatures	Issued by a Weself Date 1/26/2022
	Seal !nspectionDate
SIGNATURE OF OWNER: (required on all applications)	Seal Depth
I am the owner of the property and certify that the information contained herein is accurate. I understand that	Final Inspection by Date
this application will become a permit upon review and	Inspection Notes:
approval by the Environmental Division. I understand that well construction may not begin prior to receiving a permit	Date Well Log ReceivedLog #
and all terms and conditions apply. I hereby authorize SISKIYOU COUNTY to enter the property for inspection	LOCATION MAP
purposes.	(to be completed by department)
I hereby authorize the contractor listed herein to obtain the	
permit. 1/2-1/22	
Signature Date	
Signature of Contractor (required on all applications) I certify that I possess a valid C-57 contractor's license that is in	
full force and effect. I certify that I have read this application and the above information is correct. I agree to comply with all	
Sieklyou County Ordinances and State Laws retating this well construction. I understand that this application will become a	
permit upon review and approval by the Environmental Division.	
a permit and all terms and conditions apply.	
1/1/min 1/2/26	





December 6, 2021 Reference: 21-100-1CA

Ms. Nicole Hastings-Bethel Geocon Consultants, Inc. 3160 Gold Valley Drive, Suite 800 Rancho Cordova, CA 95742

Subject: Geophysical Investigation Results

412 West Miner Street

Yreka, California

Dear Ms. Hastings-Bethel:

Advanced Geological Services (AGS) presents this letter to Geocon Consultants, Inc.

summarizing the geophysical investigation completed by AGS on October 20, 2021 at 412 West Miner Street in Yreka, California. understood by AGS, the property had been used most recently by the Yreka Police Department, but historically the building was a library, and the northern portion of the property had several residential buildings along North Street. portion of that had been occupied by the residential buildings was a paved parking lot at the time of the geophysical investigation. Geocon also indicated that an abandoned underground storage tank (UST) was located near the northeast corner of the former library building.

The objective of the geophysical investigation was to delineate the location of the existing



Figure 1: Site Location

abandoned UST at the northeast corner of the former library, and determine if any additional undocumented underground storage tanks (USTs) or other features of potential environmental concern were present within the survey area.

To achieve the project objectives, AGS utilized a combination of the ground conductivity electromagnetic (EM) method and the ground penetrating radar (GPR) method.

Summary of Findings

No previously undocumented USTs or other areas of potential environmental concern were identified during the course of the geophysical investigation. A previously documented abandoned UST was located and delineated on the east side of the former library building.

Nicole Hastings-Bethel December 6, 2021 21-100-1CA Page 2 of 5

This abandoned UST is located beneath the AC units near the northeast corner of the building. A propane pipe that is at the ground surface and adjacent to the driveway curb also crosses above the UST, and the underground electrical feed for the building runs close to, and along the east side of the UST. The abandoned UST is estimated to be approximately 4 feet in diameter by 6 feet in length (approximately 550 gallons), and is buried at a depth of approximately 3 feet.

Methods

Ground Conductivity Electromagnetic (EM) Method

Ground conductivity EM data were collected across accessible portions of the geophysical investigation area to identify anomalous features that could indicate the presence of USTs or other anomalous subsurface features. The EM method uses the principle of electromagnetic induction to measure the variability of ground conductivity of subsurface materials. The ground conductivity EM method is capable of detecting variations in soil conductivity that can be caused by changes in soil composition, soil compaction, or moisture content that are often associated with previously excavated or disturbed soils. The EM method also reacts very strongly to the presence of buried metal objects such as USTs, pipelines, or buried drums, as well a metallic features on the ground surface, such as parked cars, or building structures.

A Geonics EM31-MK2 ground conductivity EM instrument was used to collect EM data throughout the investigation area. The EM31-MK2 operates in accordance with the theory of operation at low induction numbers. An alternating current is passed through the transmitter coil to induce eddy currents into the ground. These eddy currents generate a secondary magnetic field. A component of the induced magnetic field is detected by a receiver coil and measured by the instrument. The receiver measures the field strength of both the quadrature and the in-phase components. The quadrature response is displayed as ground conductivity in units of milliSiemens per meter (mS/m). The in-phase response is displayed in units of parts per thousand (ppt) of the transmitted signal. The estimated maximum depth of investigation of the EM31-MK2 instrument is up to approximately 18 feet below the ground surface depending on site and soil conditions.

Ground conductivity EM data were collected throughout the survey area along parallel traverses spaced 5 feet apart. EM measurements were recorded every 5 feet along each traverse.

Following data collection, EM data were reviewed while on site to identify anomalies of potential concern that would required additional characterization using GPR methods. Locations of anomalous features identified in the field were marked on site with spray paint. Final review of the EM data were completed at the AGS office to identify any subtle features that may not have been recognized in the field.

Nicole Hastings-Bethel December 6, 2021 21-100-1CA Page 3 of 5

Ground Penetrating Radar (GPR) Method

The ground penetrating radar (GPR) method was used to further characterize anomalies identified in the EM results and to investigate areas where the EM method was ineffective because of rebar or surface metal. The GPR method is based upon the transmission of repetitive, radio-frequency electromagnetic (EM) pulses into the subsurface. When the transmitted energy of the down-going wave contacts an interface of dissimilar electrical character, part of the energy is returned to the surface in the form of a reflected signal. This reflected signal is detected by a receiving transducer and is displayed on the screen of the GPR unit as well as being recorded on the internal hard-drive. The received GPR response remains constant as long as the electrical contrast between media is present and constant. Lateral or vertical changes in the electrical properties of the subsurface result in equivalent changes in the GPR response. The system records a continuous image of the subsurface by plotting two-way travel time of the reflected EM pulse versus distance traveled along the ground surface. Two-way travel time values are then converted to depth using known soil velocity functions.

A GSSI SIR-3000 GPR system and a 270 megahertz (MHz) antenna were used with a recording window of 60 nanoseconds (ns) to provide depth of penetration of up to approximately 10 feet under ideal field conditions. High conductivity soil, some conductive ballast gravels, and some urban fill materials can strongly attenuate GPR signals, thereby decreasing the effective depth of investigation of the GPR system.

GPR data were collected across areas where EM anomalies were identified to better characterize the source of the anomaly. Locations of identified features were marked on the ground surface with spray paint.

Results and Discussion

At the time of the geophysical investigation the site was vacant, and the paved parking lot on the north side of the property was empty.

Contoured ground conductivity EM results are shown on Figure 2. The EM map is overlaid onto an aerial photograph showing site conditions similar to those at the time of the investigation, minus the parked vehicles. Overall, the portion of the site located to the north of the former library building showed little variation from the EM ground conductivity background level, with no anomalies identified that would suggest the presence of any USTs or remnant building debris of potential environmental concern. The strongest EM response within the northern portion of the site was caused by a sheet metal porch roof on the front of a shed located on the west side of the property (Figure 2, EM grid coordinate -55 east/40 north). GPR traverses collected beneath the sheet metal roof, and surrounding the shed did not identify any buried features within the area.

No features indicating the presence of any unknown anomalous features were noted within southern portion of the investigation area surrounding the former library. The library building itself, features present along the outer walls of the former library (conduits, AC units, stair

Nicole Hastings-Bethel December 6, 2021 21-100-1CA Page 4 of 5

railings, etc), and the building located west of the site, at 418 West Miner Street all caused strong EM responses (Figure 2). GPR traverses were completed surrounding the former library in areas where strong EM responses were noted. The GPR records did not indicate that any unknown items of concern were present.

During the investigation several underground utilities were identified near the northeast corner of the former library where the abandoned UST was believed to be located. Identified underground utilities in the area included an electrical conduit that extends from the north side of the building and feeds power to a street light adjacent to the parking lot, the electrical power feed for the library building that runs from a utility pole on the east side of the parking lot to the east side of the library building, and a propane pipe that runs from a propane tank to the east side of the library building (Figure 2). Each of these utilities were marked on site with spray paint (red=electric, yellow=propane).

GPR traverses were completed along the east side of the library to locate and delineate the previously documented abandoned UST. GPR records did identify the location of the abandoned UST in the area where the AC units are located. The UST is oriented parallel to the east wall of the building and is situated between the buried primary electrical feed to the building and the building wall. A photograph showing the location of the abandoned UST is presented on Figure 3 along with a GPR image collected along the top of the trench for the electrical feed parallel to the length of the abandoned UST. The abandoned UST is estimated to be approximately 4 feet in diameter and 6 feet long (approximately 550 gallons) and buried at a depth of approximately 3 feet below grade. It was not possible to fully image the abandoned UST because of the presence of the curbing and other features present on the ground surface above the UST.

The easternmost edge of the abandoned UST appears to extend slightly beyond the curb and into the trench for the electrical line (Figure 3). The electrical line is believed to be buried at a depth of approximately 3 feet below grade, however the GPR images and the response from the RF utility locating instrument were inconclusive, and the electrical line could be as shallow as 2 feet below grade. Appropriate caution and care should be taken if any excavation or soil sampling is planned in this area. There is also a propane pipe located along the west side of the curb at the ground surface and above the abandoned UST (note that it is hidden by the curb in the photograph shown on Figure 3).

In summary, no previously undocumented USTs or other buried features of potential environmental concern were identified during the geophysical investigation. An abandoned UST is located on the east side of the former library building beneath the AC units, a propane pipe, and adjacent to the electrical feed for the building.

Closing

All geophysical data and field notes collected as a part of this investigation will be archived at the AGS office. The data collection and interpretation methods used in this investigation are consistent with standard practices applied to similar geophysical investigations. The

Nicole Hastings-Bethel December 6, 2021 21-100-1CA Page 5 of 5

correlation of geophysical responses with probable subsurface features is based on the past results of similar surveys although it is possible that some variation could exist at this site. Due to the nature of geophysical data, no guarantees can be made or implied regarding the presence or absence of additional objects or targets beyond those identified.

If you have any questions regarding the results of this field investigation, please contact me at 610-722-5500. It was a pleasure working with you on this project and we look forward to being able to provide you with sub-surface imaging services in the future.

Sincerely,

Donald Jagel

Donald Jagel

Senior Scientist/Branch Manager

Advanced Geological Services, Inc. P.O. Box 349, 280½ East Main Street Chillicothe, OH 45601

Pierre Armand GP 1021 Senior Geophysicist

Noiro feel




Figures: Figure 1: Aerial Photo Showing Site Location (embedded in Report text, above)

Figure 2: Contoured Ground Conductivity EM Results

Figure 3: Photograph Showing the Location of the Abandoned UST and

a Representative GPR Image Parallel to the Length of the UST



NOTES:

- Ground conductivity EM data were collected with a Geonics EM31-MK2 instrument. EM data were recorded in a 5 ft by 5 ft grid pattern across the survey area. No previously undocumeted USTs were identified within the geophysical survey area.

 This work was not completed by a licensed surveyor, and locations of items shown should be considered approximate, and for illustrative purposes only. The items shown on this figure may not be all inclusive. AGS does not warrant the fact that additional buried features/utilities may be present which could not be identified by AGS personnel during this investigation.



1605 School Street, Suite 4 Moraga, CA 94556

Contoured Ground Conductivity Electromagnetic (EM) Results

LOCATION: 412 West Miner Street Yreka, California

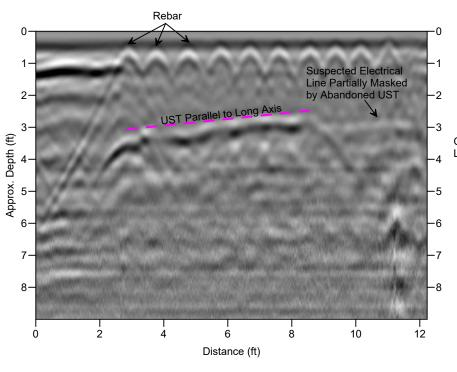
Client: Geocon Consultants, Inc. Project #: 21-100-1CA ADVANCED GEOLOGICAL SERVICES, INC. Approved By: D Jagel Drawn By: D Jagel Date: 11/12/2021

FIGURE



Photograph Showing Location of Abandoned UST Beneath

Note: The abandoned UST is estimated to be approximately 4 feet in diameter and 6 feet long (about 550 gallons), and is buried approximately 3 feet below grade. The angle of the photograph distorts the UST dimensions.



GPR Image Parallel to the Long Axis of the Abandoned UST



Photograph Showing the Location of the Abandoned UST on the East Side of the Building and a Representative GPR Image Parallel to the Length of the UST

1605 School Street, Suite 4 Moraga, CA 94556

LOCATION: 412 West Miner Street Yreka, California

Client: Geocon Consultants, Inc.

Project #: 21-100-1CA ADVANCED GEOLOGICAL SERVICES, INC. Date: 11/12/2021

Approved By: D Jagel Drawn By: D Jagel

FIGURE



PROJECT NO. S1894-07-05A PROJECT NAME Yreka Brownfields- Carnegie Library

PROJECT NO.	S1894-0)7-05A	PROJECT NAME Yreka Brownfields- Carnegie Libra	ary	
DEPTH IN FEET PENETRAT. RESIST. BLOWS/FT.	SAMPLE NO.	LITHOLOGY	BORING NO. B1 DATE DRILLED 2/16/22 WATER LEVEL (ATD) Not Encountered EQUIPMENT GEOPROBE CONTRACTOR PENECORE	SOIL (USCS)	PID (PPM)
			SOIL DESCRIPTION		
- 1 - 2 - 3 - 4 - 5 - 6 - 7 - 8 - 9 - 10 - 11 - 12 - 13 - 14 - 15 - 16 - 17 - 18 - 19 - 20 - 21 - 22 - 11 - 12 - 12 - 13 - 14 - 15 - 16 - 17 - 18 - 19 - 19 - 19 - 19 - 19 - 19 - 19	B1-4.5 B1-7.0 B1-13		CONCRETE SURFACE Concrete approximately 4 inches FILL Loose, dry, dark gray, GRAVEL with coarse sand; no odor or staining - at 1.5 feet changes to brown clay with gravel and sand - brick fragments throughout fill ALLUVIUM Dense, dry, yellowish brown 10YR 5/6, fine SAND with gravel and silt; no odor or staining - low recovery because of gravel - no recovery Soft, moist, dark yellowish brown 10YR 3/4, sandy SILT with gravel; no odor or staining - red mottling		0.0
- 23 - - 24 -			BORING TERMINATED AT 24.5 FEET, REFUSAL Groundwater not encountered		

Log of Boring B1, page 1 of 1

 $ENV_NO_WELL\ \ YREKA\ CARNEGIE\ LIBRARY.GPJ\ \ 05/25/22$

<u> </u>

PROJECT NO. S1894-07-05A PROJECT NAME Yreka Brownfields- Carnegie Library

PROJECT NO.	S1894-07-05A	PROJECT NAME Yreka Brownfields- Carnegie Library		
DEPTH IN FEET PENETRAT. RESIST. BLOWS/FT.	SAMPLE NO. LITHOLOGY	BORING NO. B2 DATE DRILLED 2/16/22 WATER LEVEL (ATD) Not Encountered EQUIPMENT GEOPROBE CONTRACTOR PENECORE	SOIL (USCS)	PID (PPM)
		SOIL DESCRIPTION		
- 6 - - 7 - - 8 - - 9 - - 10 - - 11 - - 12 - - 13 - - 14 - - 15 - - 16 - - 17 - - 18 - - 19 - - 20 - - 21 - - 22 -	B2-4.5 B2-5.5 B2-9.5 B2-22.5	CONCRETE SURFACE Concrete approximately 4 inches FILL Loose, moist (likely from water used for coring), brown, sandy GRAVEL; no odor or staining - at 3.5 feet changes to brown silty SAND with some gravel - few brick fragments throughout fill ALLUVIUM Stiff, moist, dark yellowish brown 10YR 4/3, clayey SILT; no odor or staining Stiff, dark yellowish brown, coarse sandy SILT with gray gravel; no odor or staining - red and gray gravel BORING TERMINATED AT 23 FEET, REFUSAL Groundwater not encountered		0.0 0.0 0.0 0.0

Log of Boring B2, page 1 of 1

 $ENV_NO_WELL\ \ YREKA\ CARNEGIE\ LIBRARY.GPJ\ \ 05/25/22$

<u> </u>	BORING ELEVATION: Unknown	╛	ENGINEER/GEOLOGIST:	Nicole Hastings	
----------	---------------------------	---	---------------------	-----------------	--

PROJECT NO. S1894-07-05A PROJECT NAME Yreka Brownfields- Carnegie Library

PROJECT 1	NO.	S1894-	07-05A	PROJECT NAME Yreka Brownfields- Carnegie Library	•	
DEPTH IN FEET PENETRAT.	RESIST. BLOWS/FT.	SAMPLE NO.	ГІТНОГОБУ	BORING NO. B3 DATE DRILLED 2/16/22 WATER LEVEL (ATD) Not Encountered EQUIPMENT GEOPROBE CONTRACTOR PENECORE	SOIL (USCS)	PID (PPM)
				SOIL DESCRIPTION		
- 1 2 3 4 5 6 7 8 10 11 12 13 14 15 16 17 18 -		B3-4.5 B3-6.0		CONCRETE SURFACE Concrete approximately 4 inches FILL Loose, moist (likely from water used for coring), brown, sandy GRAVEL; no odor or staining - at 3.5 feet changes to brown silty SAND - brick fragments throughout fill ALLUVIUM Stiff, moist, dark yellowish brown 10YR 4/3, clayey SILT; no odor or staining Stiff, moist, dark yellowish brown, coarse sandy SILT with gray gravel; no odor or staining - red and gray gravel		0.0
- 19 - - 20 - - 21 - - 22 - - 23 -		B3-22.5		BORING TERMINATED AT 23 FEET, REFUSAL Groundwater not encountered		0.0

Log of Boring B3, page 1 of 1

 $ENV_NO_WELL\ \ YREKA\ CARNEGIE\ LIBRARY.GPJ\ \ 05/25/22$

<u> </u>	BORING ELEVATION: Unknown	╛	ENGINEER/GEOLOGIST:	Nicole Hastings	
----------	---------------------------	---	---------------------	-----------------	--

APPENDIX F

April 20, 2022

Nicole Hastings-Bethel Geocon Consultants, Inc. 3160 Gold Valley Drive, Suite 800 Rancho Cordova, CA 95742

TEL: (916) 852-9118 FAX: (916) 852-9132

Workorder No.: N049503

RE: Yreka Carnegie Library, S1894-07-05A

Attention: Nicole Hastings-Bethel

Enclosed are the results for sample(s) received on February 18, 2022 by ASSET Laboratories. The sample(s) are tested for the parameters as indicated in the enclosed chain of custody in accordance with the applicable laboratory certifications.

This is an amended report. Please disregard all previous documentation that corresponds to the page(s) enclosed.

Thank you for the opportunity to service the needs of your company.

Please feel free to call me at (702) 307-2659 if I can be of further assistance to your company.

Sincerely,

Nancy Sibucao

Laboratory Director

The cover letter is an integral part of this analytical report. This Laboratory Report cannot be reproduced in part or in its entirety without written permission from the client and ASSET Laboratories - Las Vegas.

ASSET Laboratories

CLIENT: Geocon Consultants, Inc.

Project: Yreka Carnegie Library, S1894-07-05A

Lab Order: N049503

CASE NARRATIVE

Date: 20-Apr-22

SAMPLE RECEIVING/GENERAL COMMENTS:

All sample containers were received intact with proper chain of custody documentation.

Information on sample receipt conditions including discrepancies can be found in attached Sample Receipt Checklist Form.

Cooler temperature and sample preservation were verified upon receipt of samples if applicable.

Samples were analyzed within method holding time.

Analytical Comments for EPA 8260B:

Laboratory Control Sample (LCS) recovery biased high for some analytes. Sample results were non-detect (ND) for these analytes therefore reanalysis of the samples was not necessary.

RPD and recovery of Matrix Spike (MS) and Matrix Spike Duplicate (MSD) are outside criteria for some analytes in QC samples N049507-001-MS-MSD possibly due to matrix interference. The associated Laboratory Control Sample (LCS) recovery was acceptable.

Analytical Comments for EPA 6010B:

Matrix Spike (MS) and Matrix Spike Duplicate (MSD) are outside recovery criteria for some analytes in QC samples N049503-001A-MS/MSD possibly due to matrix interference. The associated Laboratory Control Sample (LCS) recovery was acceptable.

Analytical Comments for EPA 8015B:

Samples do not contain hydrocarbons within the kerosene range (C9-C18). Quantitation was based on a diesel standard.

ASSET Laboratories

CLIENT: Geocon Consultants, Inc.

Project: Yreka Carnegie Library, S1894-07-05A Work Order Sample Summary

Date: 20-Apr-22

Lab Order: N049503

Contract No:

Lab Sample ID Client Sample ID	Matrix	Collection Date	Date Received	Date Reported
N049503-001A B1-4.5	Solid	2/16/2022 8:58:00 AM	2/18/2022	4/20/2022
N049503-002A B1-7	Solid	2/16/2022 9:10:00 AM	2/18/2022	4/20/2022
N049503-003A B1-19.5	Solid	2/16/2022 9:40:00 AM	2/18/2022	4/20/2022
N049503-004A B2-4.5	Solid	2/16/2022 10:07:00 AM	2/18/2022	4/20/2022
N049503-005A B2-5.5	Solid	2/16/2022 10:12:00 AM	2/18/2022	4/20/2022
N049503-006A B2-9.5	Solid	2/16/2022 10:14:00 AM	2/18/2022	4/20/2022
N049503-007A B2-22.5	Solid	2/16/2022 10:20:00 AM	2/18/2022	4/20/2022
N049503-008A B2-32	Solid	2/16/2022 10:25:00 AM	2/18/2022	4/20/2022
N049503-009A B3-4.5	Solid	2/16/2022 10:34:00 AM	2/18/2022	4/20/2022
N049503-010A B3-6.0	Solid	2/16/2022 10:38:00 AM	2/18/2022	4/20/2022
N049503-011A B3-9.5	Solid	2/16/2022 10:40:00 AM	2/18/2022	4/20/2022
N049503-012A B3-22.5	Solid	2/16/2022 10:48:00 AM	2/18/2022	4/20/2022

ANALYTICAL RESULTS

Print Date: 20-Apr-22

ASSET Laboratories

CLIENT: Geocon Consultants, Inc. Client Sample ID: B1-4.5

Lab Order: N049503 **Collection Date:** 2/16/2022 8:58:00 AM

Project: Yreka Carnegie Library, S1894-07-05A Matrix: SOLID

Lab ID: N049503-001

Analyses	Result	PQL Qu	al Units	DF	Date Analyzed
VOLATILE ORGANIC COMPOU	NDS BY GC/MS				
			EPA 8260B		
RunID: NV00922-MS5_220219A	QC Batch: P22	2VS021	Prep	Date:	Analyst: DJ
1,1,1,2-Tetrachloroethane	ND	5.0	μg/Kg	1	2/19/2022 07:12 PM
1,1,1-Trichloroethane	ND	5.0	μg/Kg	1	2/19/2022 07:12 PM
1,1,2,2-Tetrachloroethane	ND	5.0	μg/Kg	1	2/19/2022 07:12 PM
1,1,2-Trichloroethane	ND	5.0	μg/Kg	1	2/19/2022 07:12 PM
1,1-Dichloroethane	ND	5.0	μg/Kg	1	2/19/2022 07:12 PM
1,1-Dichloroethene	ND	5.0	μg/Kg	1	2/19/2022 07:12 PM
1,1-Dichloropropene	ND	5.0	μg/Kg	1	2/19/2022 07:12 PM
1,2,3-Trichlorobenzene	ND	5.0	μg/Kg	1	2/19/2022 07:12 PM
1,2,3-Trichloropropane	ND	5.0	μg/Kg	1	2/19/2022 07:12 PM
1,2,4-Trichlorobenzene	ND	5.0	μg/Kg	1	2/19/2022 07:12 PM
1,2,4-Trimethylbenzene	ND	5.0	μg/Kg	1	2/19/2022 07:12 PM
1,2-Dibromo-3-chloropropane	ND	10	μg/Kg	1	2/19/2022 07:12 PM
1,2-Dibromoethane	ND	5.0	μg/Kg	1	2/19/2022 07:12 PM
1,2-Dichlorobenzene	ND	5.0	μg/Kg	1	2/19/2022 07:12 PM
1,2-Dichloroethane	ND	5.0	μg/Kg	1	2/19/2022 07:12 PM
1,2-Dichloropropane	ND	5.0	μg/Kg	1	2/19/2022 07:12 PM
1,3,5-Trimethylbenzene	ND	5.0	μg/Kg	1	2/19/2022 07:12 PM
1,3-Dichlorobenzene	ND	5.0	μg/Kg	1	2/19/2022 07:12 PM
1,3-Dichloropropane	ND	5.0	μg/Kg	1	2/19/2022 07:12 PM
1,4-Dichlorobenzene	ND	5.0	μg/Kg	1	2/19/2022 07:12 PM
2,2-Dichloropropane	ND	5.0	μg/Kg	1	2/19/2022 07:12 PM
2-Butanone	ND	50	μg/Kg	1	2/19/2022 07:12 PM
2-Chlorotoluene	ND	5.0	μg/Kg	1	2/19/2022 07:12 PM
4-Chlorotoluene	ND	5.0	μg/Kg	1	2/19/2022 07:12 PM
4-Isopropyltoluene	ND	5.0	μg/Kg	1	2/19/2022 07:12 PM
Benzene	ND	5.0	μg/Kg	1	2/19/2022 07:12 PM
Bromobenzene	ND	5.0	μg/Kg	1	2/19/2022 07:12 PM
Bromodichloromethane	ND	5.0	μg/Kg	1	2/19/2022 07:12 PM
Bromoform	ND	5.0	μg/Kg	1	2/19/2022 07:12 PM
Bromomethane	ND	5.0	μg/Kg	1	2/19/2022 07:12 PM
Carbon tetrachloride	ND	5.0	μg/Kg	1	2/19/2022 07:12 PM
Chlorobenzene	ND	5.0	μg/Kg	1	2/19/2022 07:12 PM
Chloroethane	ND	5.0	μg/Kg	1	2/19/2022 07:12 PM
Chloroform	ND	5.0	μg/Kg	1	2/19/2022 07:12 PM
Chloromethane	ND	5.0	μg/Kg	1	2/19/2022 07:12 PM
cis-1,2-Dichloroethene	ND	5.0	μg/Kg	1	2/19/2022 07:12 PM

Qualifiers: B Analyte detected in the associated Method Blank

H Holding times for preparation or analysis exceeded

S Spike/Surrogate outside of limits due to matrix interference

DO Surrogate Diluted Out

- E Value above quantitation range
- ND Not Detected at the Reporting Limit

Results are wet unless otherwise specified



CALIFORNIA | P:562.219.7435 F:562.219.7436 11110 Artesia Blvd., Ste B, Cerritos, CA 90703 ELAP Cert 2921 EPA ID CA01638

ANALYTICAL RESULTS

Print Date: 20-Apr-22

ASSET Laboratories

CLIENT: Geocon Consultants, Inc. Client Sample ID: B1-4.5

Lab Order: N049503 **Collection Date:** 2/16/2022 8:58:00 AM

Project: Yreka Carnegie Library, S1894-07-05A Matrix: SOLID

Lab ID: N049503-001

Analyses	Result	PQL Q	ual Units	DF	Date Analyzed
VOLATILE ORGANIC COMPOUN	DS BY GC/MS				
			EPA 8260B		
RunID: NV00922-MS5_220219A	QC Batch: P2	22VS021	Pre	Date:	Analyst: DJ
cis-1,3-Dichloropropene	ND	5.0	μg/Kg	1	2/19/2022 07:12 PM
Dibromochloromethane	ND	5.0	μg/Kg	1	2/19/2022 07:12 PM
Dibromomethane	ND	5.0	μg/Kg	1	2/19/2022 07:12 PM
Dichlorodifluoromethane	ND	5.0	μg/Kg	1	2/19/2022 07:12 PM
Ethylbenzene	ND	5.0	μg/Kg	1	2/19/2022 07:12 PM
Freon-113	ND	5.0	μg/Kg	1	2/19/2022 07:12 PM
Hexachlorobutadiene	ND	5.0	μg/Kg	1	2/19/2022 07:12 PM
Isopropylbenzene	ND	5.0	μg/Kg	1	2/19/2022 07:12 PM
m,p-Xylene	ND	10	μg/Kg	1	2/19/2022 07:12 PM
Methylene chloride	ND	5.0	μg/Kg	1	2/19/2022 07:12 PM
MTBE	ND	5.0	μg/Kg	1	2/19/2022 07:12 PM
n-Butylbenzene	ND	5.0	μg/Kg	1	2/19/2022 07:12 PM
n-Propylbenzene	ND	5.0	μg/Kg	1	2/19/2022 07:12 PM
Naphthalene	ND	5.0	μg/Kg	1	2/19/2022 07:12 PM
o-Xylene	ND	5.0	μg/Kg	1	2/19/2022 07:12 PM
sec-Butylbenzene	ND	5.0	μg/Kg	1	2/19/2022 07:12 PM
Styrene	ND	5.0	μg/Kg	1	2/19/2022 07:12 PM
tert-Butylbenzene	ND	5.0	μg/Kg	1	2/19/2022 07:12 PM
Tetrachloroethene	ND	5.0	μg/Kg	1	2/19/2022 07:12 PM
Toluene	ND	5.0	μg/Kg	1	2/19/2022 07:12 PM
trans-1,2-Dichloroethene	ND	5.0	μg/Kg	1	2/19/2022 07:12 PM
Trichloroethene	ND	5.0	μg/Kg	1	2/19/2022 07:12 PM
Trichlorofluoromethane	ND	5.0	μg/Kg	1	2/19/2022 07:12 PM
Vinyl chloride	ND	5.0	μg/Kg	1	2/19/2022 07:12 PM
Surr: 1,2-Dichloroethane-d4	112	62-165	%REC	1	2/19/2022 07:12 PM
Surr: 4-Bromofluorobenzene	100	71-125	%REC	1	2/19/2022 07:12 PM
Surr: Dibromofluoromethane	112	74-143	%REC	1	2/19/2022 07:12 PM
Surr: Toluene-d8	109	80-120	%REC	1	2/19/2022 07:12 PM
DIESEL & MOTOR OIL RANGE	ORGANICS BY GO	C/FID			
ı	EPA 3550B		EPA 8015B		
RunID: NV00922-GC1_220221A	QC Batch: 91	1583	Pre	Date:	2/21/2022 Analyst: MCC
DRO	ND	10	mg/Kg	1	2/22/2022 09:35 AM
ORO	ND	10	mg/Kg	1	2/22/2022 09:35 AM
Surr: p-Terphenyl	77.8	46-158	%REC	1	2/22/2022 09:35 AM

Qualifiers: B Analyte detected in the associated Method Blank

H Holding times for preparation or analysis exceeded

S Spike/Surrogate outside of limits due to matrix interference

DO Surrogate Diluted Out

E Value above quantitation range

ND Not Detected at the Reporting Limit

Results are wet unless otherwise specified



Print Date: 20-Apr-22

ASSET Laboratories

CLIENT: Geocon Consultants, Inc. Client Sample ID: B1-4.5

Lab Order: N049503 **Collection Date:** 2/16/2022 8:58:00 AM

Project: Yreka Carnegie Library, S1894-07-05A Matrix: SOLID

Lab ID: N049503-001

Analyse	s	Res	sult	PQL	Qual	Units		DF	Date Analyzed
HYDRO	CARBON CHAIN IDENT	IFICATION EPA 3550B			EP	A 8015	B(M)		
RunID:	NV00922-GC1_220221A	QC Batch:	91583				PrepDate:		2/21/2022 Analyst: MCC
T/R H	/drocarbons: C9-C18		ND	10		mg/Kg	·	1	2/22/2022 09:35 AM
	BY GC/ECD		112			g/.tg		•	LILLICOLL GO.GO TIWI
. 020 .	31 00/200	EPA 3546				EPA 80	82		
RunID:	NV00922-GC13_220222C	QC Batch:	91592				PrepDate:		2/22/2022 Analyst: HG
Aroclo	r 1016		ND	16		μg/Kg		1	2/22/2022 11:33 PM
Aroclo	r 1221		ND	33		μg/Kg		1	2/22/2022 11:33 PM
Aroclo	r 1232		ND	16		μg/Kg		1	2/22/2022 11:33 PM
Aroclo	r 1242		ND	16		μg/Kg		1	2/22/2022 11:33 PM
Aroclo	r 1248		ND	16		μg/Kg		1	2/22/2022 11:33 PM
Aroclo	r 1254		ND	16		μg/Kg		1	2/22/2022 11:33 PM
Aroclo	r 1260		ND	16		μg/Kg		1	2/22/2022 11:33 PM
Surr	: Decachlorobiphenyl		85.2	30-120		%REC		1	2/22/2022 11:33 PM
Surr	: Tetrachloro-m-xylene		79.9	26-120		%REC		1	2/22/2022 11:33 PM
GASOL	INE RANGE ORGANICS	BY GC/FID							
					E	PA 801	15B		
RunID:	NV00922-GC12_220218A	QC Batch:	Q22VS	3031			PrepDate:		Analyst: DJ
GRO			ND	1.0		mg/Kg		1	2/18/2022 12:47 PM
Surr	: Chlorobenzene - d5		105	54-144		%REC		1	2/18/2022 12:47 PM
TOTAL	METALS BY ICP								
		EPA 3050B			E	PA 601	10B		
RunID:	NV00922-ICP2_220219E	QC Batch:	91551				PrepDate:		2/18/2022 Analyst: DJ
Cadmi	um		ND	1.0		mg/Kg		1	2/19/2022 09:32 PM
Chrom	ium		130	1.0		mg/Kg		1	2/19/2022 09:32 PM
Lead			2.5	1.0		mg/Kg		1	2/19/2022 09:32 PM
Nickel			130	1.0		mg/Kg		1	2/19/2022 09:32 PM
Zinc			54	1.0		mg/Kg		1	2/19/2022 09:32 PM

Qualifiers: B Analyte detected in the associated Method Blank

H Holding times for preparation or analysis exceeded

S Spike/Surrogate outside of limits due to matrix interference

DO Surrogate Diluted Out

E Value above quantitation range

ND Not Detected at the Reporting Limit



Print Date: 20-Apr-22

ASSET Laboratories

CLIENT: Geocon Consultants, Inc. Client Sample ID: B1-7

Lab Order: N049503 **Collection Date:** 2/16/2022 9:10:00 AM

Project: Yreka Carnegie Library, S1894-07-05A Matrix: SOLID

Lab ID: N049503-002

Analyses	Result	PQL Qua	l Units	DF	Date Analyzed						
VOLATILE ORGANIC COMPOUNDS BY GC/MS EPA 8260B											
			EPA 8260B								
RunID: NV00922-MS5_220219A	QC Batch: P22	VS021	Prepl	Date:	Analyst: DJ						
1,1,1,2-Tetrachloroethane	ND	5.0	μg/Kg	1	2/19/2022 06:46 PM						
1,1,1-Trichloroethane	ND	5.0		1	2/19/2022 06:46 PM						
1,1,2,2-Tetrachloroethane	ND	5.0	μg/Kg	1	2/19/2022 06:46 PM						
1,1,2-Trichloroethane	ND	5.0	μg/Kg	1	2/19/2022 06:46 PM						
1,1-Dichloroethane	ND	5.0	μg/Kg	1	2/19/2022 06:46 PM						
1,1-Dichloroethene	ND	5.0	μg/Kg	1	2/19/2022 06:46 PM						
1,1-Dichloropropene	ND	5.0	μg/Kg	1	2/19/2022 06:46 PM						
1,2,3-Trichlorobenzene	ND	5.0	μg/Kg	1	2/19/2022 06:46 PM						
1,2,3-Trichloropropane	ND	5.0	μg/Kg	1	2/19/2022 06:46 PM						
1,2,4-Trichlorobenzene	ND	5.0	μg/Kg	1	2/19/2022 06:46 PM						
1,2,4-Trimethylbenzene	ND	5.0	μg/Kg	1	2/19/2022 06:46 PM						
1,2-Dibromo-3-chloropropane	ND	10	μg/Kg	1	2/19/2022 06:46 PM						
1,2-Dibromoethane	ND	5.0	μg/Kg	1	2/19/2022 06:46 PM						
1,2-Dichlorobenzene	ND	5.0	μg/Kg	1	2/19/2022 06:46 PM						
1,2-Dichloroethane	ND	5.0	μg/Kg	1	2/19/2022 06:46 PM						
1,2-Dichloropropane	ND	5.0	μg/Kg	1	2/19/2022 06:46 PM						
1,3,5-Trimethylbenzene	ND	5.0	μg/Kg	1	2/19/2022 06:46 PM						
1,3-Dichlorobenzene	ND	5.0	μg/Kg	1	2/19/2022 06:46 PM						
1,3-Dichloropropane	ND	5.0	μg/Kg	1	2/19/2022 06:46 PM						
1,4-Dichlorobenzene	ND	5.0	μg/Kg	1	2/19/2022 06:46 PM						
2,2-Dichloropropane	ND	5.0	μg/Kg	1	2/19/2022 06:46 PM						
2-Butanone	ND	50	μg/Kg	1	2/19/2022 06:46 PM						
2-Chlorotoluene	ND	5.0	μg/Kg	1	2/19/2022 06:46 PM						
4-Chlorotoluene	ND	5.0	μg/Kg	1	2/19/2022 06:46 PM						
4-Isopropyltoluene	ND	5.0	μg/Kg	1	2/19/2022 06:46 PM						
Benzene	ND	5.0	μg/Kg	1	2/19/2022 06:46 PM						
Bromobenzene	ND	5.0	μg/Kg	1	2/19/2022 06:46 PM						
Bromodichloromethane	ND	5.0	μg/Kg	1	2/19/2022 06:46 PM						
Bromoform	ND	5.0	μg/Kg	1	2/19/2022 06:46 PM						
Bromomethane	ND	5.0	μg/Kg	1	2/19/2022 06:46 PM						
Carbon tetrachloride	ND	5.0	μg/Kg	1	2/19/2022 06:46 PM						
Chlorobenzene	ND	5.0	μg/Kg	1	2/19/2022 06:46 PM						
Chloroethane	ND	5.0	μg/Kg	1	2/19/2022 06:46 PM						
Chloroform	ND	5.0	μg/Kg	1	2/19/2022 06:46 PM						
Chloromethane	ND	5.0	μg/Kg	1	2/19/2022 06:46 PM						
cis-1,2-Dichloroethene	ND	5.0	μg/Kg	1	2/19/2022 06:46 PM						

Qualifiers: B Analyte detected in the associated Method Blank

H Holding times for preparation or analysis exceeded

S Spike/Surrogate outside of limits due to matrix interference

DO Surrogate Diluted Out

- E Value above quantitation range
- ND Not Detected at the Reporting Limit



Print Date: 20-Apr-22

ASSET Laboratories

CLIENT: Geocon Consultants, Inc. Client Sample ID: B1-7

Lab Order: N049503 **Collection Date:** 2/16/2022 9:10:00 AM

Project: Yreka Carnegie Library, S1894-07-05A Matrix: SOLID

Lab ID: N049503-002

Analyses	Result	PQL Q	ual Units	DF	Date Analyzed
VOLATILE ORGANIC COMPOUN	DS BY GC/MS				
			EPA 8260B		
RunID: NV00922-MS5_220219A	QC Batch: P	22VS021	Pre	Date:	Analyst: DJ
cis-1,3-Dichloropropene	ND	5.0	μg/Kg	1	2/19/2022 06:46 PM
Dibromochloromethane	ND	5.0	μg/Kg	1	2/19/2022 06:46 PM
Dibromomethane	ND	5.0	μg/Kg	1	2/19/2022 06:46 PM
Dichlorodifluoromethane	ND	5.0	μg/Kg	1	2/19/2022 06:46 PM
Ethylbenzene	ND	5.0	μg/Kg	1	2/19/2022 06:46 PM
Freon-113	ND	5.0	μg/Kg	1	2/19/2022 06:46 PM
Hexachlorobutadiene	ND	5.0	μg/Kg	1	2/19/2022 06:46 PM
Isopropylbenzene	ND	5.0	μg/Kg	1	2/19/2022 06:46 PM
m,p-Xylene	ND	10	μg/Kg	1	2/19/2022 06:46 PM
Methylene chloride	ND	5.0	μg/Kg	1	2/19/2022 06:46 PM
MTBE	ND	5.0	μg/Kg	1	2/19/2022 06:46 PM
n-Butylbenzene	ND	5.0	μg/Kg	1	2/19/2022 06:46 PM
n-Propylbenzene	ND	5.0	μg/Kg	1	2/19/2022 06:46 PM
Naphthalene	ND	5.0	μg/Kg	1	2/19/2022 06:46 PM
o-Xylene	ND	5.0	μg/Kg	1	2/19/2022 06:46 PM
sec-Butylbenzene	ND	5.0	μg/Kg	1	2/19/2022 06:46 PM
Styrene	ND	5.0	μg/Kg	1	2/19/2022 06:46 PM
tert-Butylbenzene	ND	5.0	μg/Kg	1	2/19/2022 06:46 PM
Tetrachloroethene	ND	5.0	μg/Kg	1	2/19/2022 06:46 PM
Toluene	ND	5.0	μg/Kg	1	2/19/2022 06:46 PM
trans-1,2-Dichloroethene	ND	5.0	μg/Kg	1	2/19/2022 06:46 PM
Trichloroethene	ND	5.0	μg/Kg	1	2/19/2022 06:46 PM
Trichlorofluoromethane	ND	5.0	μg/Kg	1	2/19/2022 06:46 PM
Vinyl chloride	ND	5.0	μg/Kg	1	2/19/2022 06:46 PM
Surr: 1,2-Dichloroethane-d4	109	62-165	%REC	1	2/19/2022 06:46 PM
Surr: 4-Bromofluorobenzene	103	71-125	%REC	1	2/19/2022 06:46 PM
Surr: Dibromofluoromethane	112	74-143	%REC	1	2/19/2022 06:46 PM
Surr: Toluene-d8	105	80-120	%REC	1	2/19/2022 06:46 PM
DIESEL & MOTOR OIL RANGE	ORGANICS BY GO	C/FID			
E	PA 3550B		EPA 8015B		
RunID: NV00922-GC1_220217D	QC Batch: 91	1561	Pre	Date:	2/18/2022 Analyst: MCC
DRO	ND	10	mg/Kg	1	2/18/2022 11:30 PM
ORO	ND	10	mg/Kg	1	2/18/2022 11:30 PM
Surr: p-Terphenyl	91.5	46-158	%REC	1	2/18/2022 11:30 PM

Qualifiers: B Analyte detected in the associated Method Blank

H Holding times for preparation or analysis exceeded

S Spike/Surrogate outside of limits due to matrix interference

DO Surrogate Diluted Out

E Value above quantitation range

ND Not Detected at the Reporting Limit



Print Date: 20-Apr-22

Matrix: SOLID

ASSET Laboratories

Lab Order:

Geocon Consultants, Inc. **CLIENT:**

Client Sample ID: B1-7 N049503 Collection Date: 2/16/2022 9:10:00 AM

Project: Yreka Carnegie Library, S1894-07-05A

Lab ID: N049503-002

Analyses	Result	POL Qual Units	DF	Date Analyzed

Analyse	es	Res	ult	PQL	Qual Units	DF	Date Analyzed
HYDRO	CARBON CHAIN IDENT	IFICATION					
		EPA 3550B			EPA 8015	B(M)	
RunID:	NV00922-GC1_220217D	QC Batch:	91561			PrepDate:	2/18/2022 Analyst: MCC
T/R H	ydrocarbons: C9-C18		ND	10	mg/Kg	1	2/18/2022 11:30 PM
PCBS I	BY GC/ECD				0 0		
		EPA 3546			EPA 80	082	
RunID:	NV00922-GC13_220222C	QC Batch:	91592			PrepDate:	2/22/2022 Analyst: HG
Aroclo	r 1016		ND	17	μg/Kg	1	2/23/2022 12:43 AM
Aroclo	r 1221		ND	33	μg/Kg	1	2/23/2022 12:43 AM
Aroclo	r 1232		ND	17	μg/Kg	1	2/23/2022 12:43 AM
Aroclo	r 1242		ND	17	μg/Kg	1	2/23/2022 12:43 AM
Aroclo	r 1248		ND	17	μg/Kg	1	2/23/2022 12:43 AM
Aroclo	r 1254		ND	17	μg/Kg	1	2/23/2022 12:43 AM
Aroclo	r 1260		ND	17	μg/Kg	1	2/23/2022 12:43 AM
Suri	r: Decachlorobiphenyl	;	85.3	30-120	%REC	1	2/23/2022 12:43 AM
Suri	r: Tetrachloro-m-xylene	;	83.9	26-120	%REC	1	2/23/2022 12:43 AM
GASOL	LINE RANGE ORGANICS	BY GC/FID					
					EPA 80°	15B	
RunID:	NV00922-GC12_220218A	QC Batch:	Q22VS	3031		PrepDate:	Analyst: DJ
GRO			ND	1.0	mg/Kg	1	2/18/2022 02:23 PM
Surr	r: Chlorobenzene - d5		111	54-144	%REC	1	2/18/2022 02:23 PM
TOTAL	METALS BY ICP						
		EPA 3050B			EPA 60°	10B	
RunID:	NV00922-ICP2_220219E	QC Batch:	91551			PrepDate:	2/18/2022 Analyst: DJ
Cadmi	ium		ND	1.0	mg/Kg	1	2/19/2022 10:07 PM
Chrom	nium		130	1.0	mg/Kg	1	2/19/2022 10:07 PM
Lead			1.1	1.0	mg/Kg	1	2/19/2022 10:07 PM
Nickel			160	1.0	mg/Kg	1	2/19/2022 10:07 PM
Zinc			67	1.0	mg/Kg	1	2/19/2022 10:07 PM

Qualifiers: Analyte detected in the associated Method Blank

> Н Holding times for preparation or analysis exceeded

S Spike/Surrogate outside of limits due to matrix interference

DO Surrogate Diluted Out Value above quantitation range

ND Not Detected at the Reporting Limit



Print Date: 20-Apr-22

ASSET Laboratories

CLIENT: Geocon Consultants, Inc. Client Sample ID: B1-19.5

Lab Order: N049503 **Collection Date:** 2/16/2022 9:40:00 AM

Project: Yreka Carnegie Library, S1894-07-05A Matrix: SOLID

Lab ID: N049503-003

Analyses	Result	PQL Qu	al Units	DF	Date Analyzed
VOLATILE ORGANIC COMPOU	NDS BY GC/MS				
			EPA 8260B		
RunID: NV00922-MS5_220228B	QC Batch: P2	2VS026	Prep	Date:	Analyst: DJ
1,1,1,2-Tetrachloroethane	ND	5.0	μg/Kg	1	3/1/2022 01:56 AM
1,1,1-Trichloroethane	ND	5.0	μg/Kg	1	3/1/2022 01:56 AM
1,1,2,2-Tetrachloroethane	ND	5.0	μg/Kg	1	3/1/2022 01:56 AM
1,1,2-Trichloroethane	ND	5.0	μg/Kg	1	3/1/2022 01:56 AM
1,1-Dichloroethane	ND	5.0	μg/Kg	1	3/1/2022 01:56 AM
1,1-Dichloroethene	ND	5.0	μg/Kg	1	3/1/2022 01:56 AM
1,1-Dichloropropene	ND	5.0	μg/Kg	1	3/1/2022 01:56 AM
1,2,3-Trichlorobenzene	ND	5.0	μg/Kg	1	3/1/2022 01:56 AM
1,2,3-Trichloropropane	ND	5.0	μg/Kg	1	3/1/2022 01:56 AM
1,2,4-Trichlorobenzene	ND	5.0	μg/Kg	1	3/1/2022 01:56 AM
1,2,4-Trimethylbenzene	ND	5.0	μg/Kg	1	3/1/2022 01:56 AM
1,2-Dibromo-3-chloropropane	ND	10	μg/Kg	1	3/1/2022 01:56 AM
1,2-Dibromoethane	ND	5.0	μg/Kg	1	3/1/2022 01:56 AM
1,2-Dichlorobenzene	ND	5.0	μg/Kg	1	3/1/2022 01:56 AM
1,2-Dichloroethane	ND	5.0	μg/Kg	1	3/1/2022 01:56 AM
1,2-Dichloropropane	ND	5.0	μg/Kg	1	3/1/2022 01:56 AM
1,3,5-Trimethylbenzene	ND	5.0	μg/Kg	1	3/1/2022 01:56 AM
1,3-Dichlorobenzene	ND	5.0	μg/Kg	1	3/1/2022 01:56 AM
1,3-Dichloropropane	ND	5.0	μg/Kg	1	3/1/2022 01:56 AM
1,4-Dichlorobenzene	ND	5.0	μg/Kg	1	3/1/2022 01:56 AM
2,2-Dichloropropane	ND	5.0	μg/Kg	1	3/1/2022 01:56 AM
2-Butanone	ND	50	μg/Kg	1	3/1/2022 01:56 AM
2-Chlorotoluene	ND	5.0	μg/Kg	1	3/1/2022 01:56 AM
4-Chlorotoluene	ND	5.0	μg/Kg	1	3/1/2022 01:56 AM
4-Isopropyltoluene	ND	5.0	μg/Kg	1	3/1/2022 01:56 AM
Benzene	ND	5.0	μg/Kg	1	3/1/2022 01:56 AM
Bromobenzene	ND	5.0	μg/Kg	1	3/1/2022 01:56 AM
Bromodichloromethane	ND	5.0	μg/Kg	1	3/1/2022 01:56 AM
Bromoform	ND	5.0	μg/Kg	1	3/1/2022 01:56 AM
Bromomethane	ND	5.0	μg/Kg	1	3/1/2022 01:56 AM
Carbon tetrachloride	ND	5.0	μg/Kg	1	3/1/2022 01:56 AM
Chlorobenzene	ND	5.0	μg/Kg	1	3/1/2022 01:56 AM
Chloroethane	ND	5.0	μg/Kg	1	3/1/2022 01:56 AM
Chloroform	ND	5.0	μg/Kg	1	3/1/2022 01:56 AM
Chloromethane	ND	5.0	μg/Kg	1	3/1/2022 01:56 AM
cis-1,2-Dichloroethene	ND	5.0	μg/Kg	1	3/1/2022 01:56 AM

Qualifiers: B Analyte detected in the associated Method Blank

H Holding times for preparation or analysis exceeded

S Spike/Surrogate outside of limits due to matrix interference

DO Surrogate Diluted Out

E Value above quantitation range

ND Not Detected at the Reporting Limit



Print Date: 20-Apr-22

ASSET Laboratories

CLIENT: Geocon Consultants, Inc. Client Sample ID: B1-19.5

Lab Order: N049503 **Collection Date:** 2/16/2022 9:40:00 AM

Project: Yreka Carnegie Library, S1894-07-05A Matrix: SOLID

Lab ID: N049503-003

Analyse	s	Result	PQL	Qual Units	DF	Date Analyzed
VOLATI	ILE ORGANIC COMPOUN	DS BY GC/MS				
				EPA 826	60B	
RunID:	NV00922-MS5_220228B	QC Batch:	P22VS026		PrepDate:	Analyst: DJ
cis-1,3-	-Dichloropropene	NI	5.0	μg/Kg	1	3/1/2022 01:56 AM
Dibrom	ochloromethane	NI	5.0	μg/Kg	1	3/1/2022 01:56 AM
Dibrom	omethane	NI	5.0	μg/Kg	1	3/1/2022 01:56 AM
Dichlor	odifluoromethane	NI	5.0	μg/Kg	1	3/1/2022 01:56 AM
Ethylbe	enzene	NI	5.0	μg/Kg	1	3/1/2022 01:56 AM
Freon-	113	NI	5.0	μg/Kg	1	3/1/2022 01:56 AM
Hexach	nlorobutadiene	NI	5.0	μg/Kg	1	3/1/2022 01:56 AM
Isoprop	ylbenzene	NI	5.0	μg/Kg	1	3/1/2022 01:56 AM
m,p-Xy	lene	NI) 10	μg/Kg	1	3/1/2022 01:56 AM
Methyle	ene chloride	NI	5.0	μg/Kg	1	3/1/2022 01:56 AM
MTBE		NI	5.0	μg/Kg	1	3/1/2022 01:56 AM
n-Butyl	benzene	NI	5.0	μg/Kg	1	3/1/2022 01:56 AM
n-Prop	ylbenzene	NI	5.0	μg/Kg	1	3/1/2022 01:56 AM
Naphth	alene	NI	5.0	μg/Kg	1	3/1/2022 01:56 AM
o-Xyler	ne	NI	5.0	μg/Kg	1	3/1/2022 01:56 AM
sec-Bu	tylbenzene	NI	5.0	μg/Kg	1	3/1/2022 01:56 AM
Styrene	e	NI	5.0	μg/Kg	1	3/1/2022 01:56 AM
tert-Bu	tylbenzene	N	5.0	μg/Kg	1	3/1/2022 01:56 AM
Tetrach	nloroethene	NI	5.0	μg/Kg	1	3/1/2022 01:56 AM
Toluen	е	NI	5.0	μg/Kg	1	3/1/2022 01:56 AM
trans-1	,2-Dichloroethene	N	5.0	μg/Kg	1	3/1/2022 01:56 AM
Trichlo	roethene	NI	5.0	μg/Kg	1	3/1/2022 01:56 AM
Trichlo	rofluoromethane	NI	5.0	μg/Kg	1	3/1/2022 01:56 AM
Vinyl cl	hloride	NI	5.0	μg/Kg	1	3/1/2022 01:56 AM
Surr	: 1,2-Dichloroethane-d4	11-	4 62-165	%REC	1	3/1/2022 01:56 AM
Surr	: 4-Bromofluorobenzene	10	5 71-125	%REC	1	3/1/2022 01:56 AM
Surr	: Dibromofluoromethane	11:	3 74-143	%REC	1	3/1/2022 01:56 AM
Surr	: Toluene-d8	10	80-120	%REC	1	3/1/2022 01:56 AM
DIESEL	& MOTOR OIL RANGE	ORGANICS BY	GC/FID			
	!	EPA 3550B		EPA 80°	15B	
RunID:	NV00922-GC1_220217D	QC Batch:	91561		PrepDate:	2/18/2022 Analyst: MCC
DRO		NI	9.9	mg/Kg	1	2/18/2022 05:32 PM
ORO		NI	9.9		1	2/18/2022 05:32 PM
Surr	: p-Terphenyl	95.	1 46-158		1	2/18/2022 05:32 PM

Qualifiers: B Analyte detected in the associated Method Blank

H Holding times for preparation or analysis exceeded

S Spike/Surrogate outside of limits due to matrix interference

DO Surrogate Diluted Out

- E Value above quantitation range
- ND Not Detected at the Reporting Limit

 Results are wet unless otherwise specified





Print Date: 20-Apr-22

ASSET Laboratories

CLIENT: Geocon Consultants, Inc. Client Sample ID: B1-19.5

Lab Order: N049503 **Collection Date:** 2/16/2022 9:40:00 AM

Project: Yreka Carnegie Library, S1894-07-05A Matrix: SOLID

Lab ID: N049503-003

Analyse	es	Res	sult	PQL	Qual	Units		DF	Date Analyzed
HYDRO	CARBON CHAIN IDENT	FICATION							
		EPA 3550B			EF	PA 8015	B(M)		
RunID:	NV00922-GC1_220217D	QC Batch:	91561				PrepDate:		2/18/2022 Analyst: MCC
T/R H	ydrocarbons: C9-C18		ND	9.9		mg/Kg		1	2/18/2022 05:32 PM
PCBS I	BY GC/ECD					0 0			
		EPA 3546				EPA 80	82		
RunID:	NV00922-GC13_220222C	QC Batch:	91592				PrepDate:		2/22/2022 Analyst: HG
Aroclo	r 1016		ND	16		μg/Kg		1	2/23/2022 01:05 AM
Aroclo	r 1221		ND	33		μg/Kg		1	2/23/2022 01:05 AM
Aroclo	r 1232		ND	16		μg/Kg		1	2/23/2022 01:05 AM
Aroclo	r 1242		ND	16		μg/Kg		1	2/23/2022 01:05 AM
Aroclo	r 1248		ND	16		μg/Kg		1	2/23/2022 01:05 AM
Aroclo	r 1254		ND	16		μg/Kg		1	2/23/2022 01:05 AM
Aroclo	r 1260		ND	16		μg/Kg		1	2/23/2022 01:05 AM
Surr	: Decachlorobiphenyl		86.8	30-120		%REC		1	2/23/2022 01:05 AM
Surr	: Tetrachloro-m-xylene		81.3	26-120		%REC		1	2/23/2022 01:05 AM
GASOL	INE RANGE ORGANICS	BY GC/FID							
						EPA 801	15B		
RunID:	NV00922-GC12_220218A	QC Batch:	Q22VS	3031			PrepDate:		Analyst: DJ
GRO			ND	1.0		mg/Kg		1	2/18/2022 02:55 PM
Surr	: Chlorobenzene - d5		105	54-144		%REC		1	2/18/2022 02:55 PM
TOTAL	METALS BY ICP								
		EPA 3050B			i	EPA 601	10B		
RunID:	NV00922-ICP2_220219E	QC Batch:	91551				PrepDate:		2/18/2022 Analyst: DJ
Cadmi	um		ND	1.0		mg/Kg		1	2/19/2022 10:13 PM
Chrom	nium		160	1.0		mg/Kg		1	2/19/2022 10:13 PM
Lead			1.7	1.0		mg/Kg		1	2/19/2022 10:13 PM
Nickel			400	1.0		mg/Kg		1	2/19/2022 10:13 PM
Zinc			34	1.0		mg/Kg		1	2/19/2022 10:13 PM

Qualifiers: B Analyte detected in the associated Method Blank

H Holding times for preparation or analysis exceeded

S Spike/Surrogate outside of limits due to matrix interference

E Value above quantitation range

ND Not Detected at the Reporting Limit





Print Date: 20-Apr-22

ASSET Laboratories

Geocon Consultants, Inc. **CLIENT:** Client Sample ID: B2-4.5

N049503 Lab Order: **Collection Date:** 2/16/2022 10:07:00 AM

Yreka Carnegie Library, S1894-07-05A **Project:** Matrix: SOLID

N049503-004 Lab ID:

Analyses	Result	PQL	Qual Units	DF	Date Analyzed
VOLATILE ORGANIC COMPOUN	IDS BY GC/MS				
			EPA 820	60B	
RunID: NV00922-MS5_220219A	QC Batch:	P22VS021		PrepDate:	Analyst: DJ
1,1,1,2-Tetrachloroethane	ND	5.0	μg/Kg	1	2/19/2022 08:06 PM
1,1,1-Trichloroethane	ND	5.0	μg/Kg	1	2/19/2022 08:06 PM
1,1,2,2-Tetrachloroethane	ND	5.0	μg/Kg	1	2/19/2022 08:06 PM
1,1,2-Trichloroethane	ND	5.0	μg/Kg	1	2/19/2022 08:06 PM
1,1-Dichloroethane	ND	5.0	μg/Kg	1	2/19/2022 08:06 PM
1,1-Dichloroethene	ND	5.0	μg/Kg	1	2/19/2022 08:06 PM
1,1-Dichloropropene	ND	5.0	μg/Kg	1	2/19/2022 08:06 PM
1,2,3-Trichlorobenzene	ND	5.0	μg/Kg	1	2/19/2022 08:06 PM
1,2,3-Trichloropropane	ND	5.0	μg/Kg	1	2/19/2022 08:06 PM
1,2,4-Trichlorobenzene	ND	5.0	μg/Kg	1	2/19/2022 08:06 PM
1,2,4-Trimethylbenzene	ND	5.0	μg/Kg	1	2/19/2022 08:06 PM
1,2-Dibromo-3-chloropropane	ND	10	μg/Kg	1	2/19/2022 08:06 PM
1,2-Dibromoethane	ND	5.0	μg/Kg	1	2/19/2022 08:06 PM
1,2-Dichlorobenzene	ND	5.0	μg/Kg	1	2/19/2022 08:06 PM
1,2-Dichloroethane	ND	5.0	μg/Kg	1	2/19/2022 08:06 PM
1,2-Dichloropropane	ND	5.0	μg/Kg	1	2/19/2022 08:06 PM
1,3,5-Trimethylbenzene	ND	5.0	μg/Kg	1	2/19/2022 08:06 PM
1,3-Dichlorobenzene	ND	5.0	μg/Kg	1	2/19/2022 08:06 PM
1,3-Dichloropropane	ND	5.0	μg/Kg	1	2/19/2022 08:06 PM
1,4-Dichlorobenzene	ND	5.0	μg/Kg	1	2/19/2022 08:06 PM
2,2-Dichloropropane	ND	5.0	μg/Kg	1	2/19/2022 08:06 PM
2-Butanone	ND	50	μg/Kg	1	2/19/2022 08:06 PM
2-Chlorotoluene	ND	5.0	μg/Kg	1	2/19/2022 08:06 PM
4-Chlorotoluene	ND	5.0	μg/Kg	1	2/19/2022 08:06 PM
4-Isopropyltoluene	ND	5.0	μg/Kg	1	2/19/2022 08:06 PM
Benzene	ND	5.0	μg/Kg	1	2/19/2022 08:06 PM
Bromobenzene	ND	5.0	μg/Kg	1	2/19/2022 08:06 PM
Bromodichloromethane	ND	5.0	μg/Kg	1	2/19/2022 08:06 PM
Bromoform	ND	5.0	μg/Kg	1	2/19/2022 08:06 PM
Bromomethane	ND	5.0	μg/Kg	1	2/19/2022 08:06 PM
Carbon tetrachloride	ND	5.0	μg/Kg	1	2/19/2022 08:06 PM
Chlorobenzene	ND	5.0	μg/Kg	1	2/19/2022 08:06 PM
Chloroethane	ND	5.0	μg/Kg	1	2/19/2022 08:06 PM
Chloroform	ND	5.0	μg/Kg	1	2/19/2022 08:06 PM
Chloromethane	ND	5.0	μg/Kg	1	2/19/2022 08:06 PM
cis-1,2-Dichloroethene	ND	5.0	μg/Kg	1	2/19/2022 08:06 PM

Qualifiers: Analyte detected in the associated Method Blank

> Н Holding times for preparation or analysis exceeded

Spike/Surrogate outside of limits due to matrix interference S

Surrogate Diluted Out DO

- Value above quantitation range
- ND Not Detected at the Reporting Limit

Results are wet unless otherwise specified



CALIFORNIA | P:562.219.7435 F:562.219.7436 11110 Artesia Blvd., Ste B, Cerritos, CA 90703 ELAP Cert 2921 **EPA ID CA01638**

Print Date: 20-Apr-22

ASSET Laboratories

CLIENT: Geocon Consultants, Inc. Client Sample ID: B2-4.5

Lab Order: N049503 **Collection Date:** 2/16/2022 10:07:00 AM

Project: Yreka Carnegie Library, S1894-07-05A Matrix: SOLID

Lab ID: N049503-004

Analyses	Result	PQL	Qual Units	DF	Date Analyzed
VOLATILE ORGANIC COMPOUN	DS BY GC/MS				
			EPA 826	60B	
RunID: NV00922-MS5_220219A	QC Batch: F	22VS021		PrepDate:	Analyst: DJ
cis-1,3-Dichloropropene	ND	5.0	μg/Kg	1	2/19/2022 08:06 PM
Dibromochloromethane	ND	5.0	μg/Kg	1	2/19/2022 08:06 PM
Dibromomethane	ND	5.0	μg/Kg	1	2/19/2022 08:06 PM
Dichlorodifluoromethane	ND	5.0	μg/Kg	1	2/19/2022 08:06 PM
Ethylbenzene	ND	5.0	μg/Kg	1	2/19/2022 08:06 PM
Freon-113	ND	5.0	μg/Kg	1	2/19/2022 08:06 PM
Hexachlorobutadiene	ND	5.0	μg/Kg	1	2/19/2022 08:06 PM
Isopropylbenzene	ND	5.0	μg/Kg	1	2/19/2022 08:06 PM
m,p-Xylene	ND	10	μg/Kg	1	2/19/2022 08:06 PM
Methylene chloride	ND	5.0	μg/Kg	1	2/19/2022 08:06 PM
MTBE	ND	5.0	μg/Kg	1	2/19/2022 08:06 PM
n-Butylbenzene	ND	5.0	μg/Kg	1	2/19/2022 08:06 PM
n-Propylbenzene	ND	5.0	μg/Kg	1	2/19/2022 08:06 PM
Naphthalene	ND	5.0	μg/Kg	1	2/19/2022 08:06 PM
o-Xylene	ND	5.0	μg/Kg	1	2/19/2022 08:06 PM
sec-Butylbenzene	ND	5.0	μg/Kg	1	2/19/2022 08:06 PM
Styrene	ND	5.0	μg/Kg	1	2/19/2022 08:06 PM
tert-Butylbenzene	ND	5.0	μg/Kg	1	2/19/2022 08:06 PM
Tetrachloroethene	ND	5.0	μg/Kg	1	2/19/2022 08:06 PM
Toluene	ND	5.0	μg/Kg	1	2/19/2022 08:06 PM
trans-1,2-Dichloroethene	ND	5.0	μg/Kg	1	2/19/2022 08:06 PM
Trichloroethene	ND	5.0	μg/Kg	1	2/19/2022 08:06 PM
Trichlorofluoromethane	ND	5.0	μg/Kg	1	2/19/2022 08:06 PM
Vinyl chloride	ND	5.0	μg/Kg	1	2/19/2022 08:06 PM
Surr: 1,2-Dichloroethane-d4	116	62-165	%REC	1	2/19/2022 08:06 PM
Surr: 4-Bromofluorobenzene	104	71-125	%REC	1	2/19/2022 08:06 PM
Surr: Dibromofluoromethane	119	74-143	%REC	1	2/19/2022 08:06 PM
Surr: Toluene-d8	108	80-120	%REC	1	2/19/2022 08:06 PM
DIESEL & MOTOR OIL RANGE	ORGANICS BY G	C/FID			
E	PA 3550B		EPA 801	15B	
RunID: NV00922-GC1_220217D	QC Batch: 9	1561		PrepDate:	2/18/2022 Analyst: MCC
DRO	ND	9.9	mg/Kg	1	2/19/2022 12:30 AM
ORO	ND	9.9	mg/Kg	1	2/19/2022 12:30 AM
Surr: p-Terphenyl	93.7	46-158	%REC	1	2/19/2022 12:30 AM

Qualifiers: B Analyte detected in the associated Method Blank

H Holding times for preparation or analysis exceeded

S Spike/Surrogate outside of limits due to matrix interference

DO Surrogate Diluted Out

- E Value above quantitation range
- ND Not Detected at the Reporting Limit

Results are wet unless otherwise specified



CALIFORNIA | P:562.219.7435 F:562.219.7436 11110 Artesia Blvd., Ste B, Cerritos, CA 90703 ELAP Cert 2921 EPA ID CA01638

Print Date: 20-Apr-22

ASSET Laboratories

CLIENT: Geocon Consultants, Inc. Client Sample ID: B2-4.5

Lab Order: N049503 **Collection Date:** 2/16/2022 10:07:00 AM

Project: Yreka Carnegie Library, S1894-07-05A Matrix: SOLID

Lab ID: N049503-004

Analyse	s	Res	sult	PQL	Qual	Units		DF	Date Analyzed
HYDRO	CARBON CHAIN IDENT	IFICATION EPA 3550B			EP	A 8015	B(M)		
RunID:	NV00922-GC1_220217D	QC Batch:	91561				PrepDate:		2/18/2022 Analyst: MCC
T/R H	/drocarbons: C9-C18		ND	9.9		mg/Kg	•	1	2/19/2022 12:30 AM
	BY GC/ECD		ND	5.5		mg/rtg		'	2/10/2022 12.00 / NVI
r obs t	31 30/200	EPA 3546			ı	EPA 80	82		
RunID:	NV00922-GC13_220222C	QC Batch:	91592				PrepDate:		2/22/2022 Analyst: HG
Aroclo	r 1016		ND	17		μg/Kg		1	2/23/2022 01:28 AM
Aroclo	r 1221		ND	33		μg/Kg		1	2/23/2022 01:28 AM
Aroclo	r 1232		ND	17		μg/Kg		1	2/23/2022 01:28 AM
Aroclo	r 1242		ND	17		μg/Kg		1	2/23/2022 01:28 AM
Aroclo	r 1248		ND	17		μg/Kg		1	2/23/2022 01:28 AM
Aroclo	r 1254		ND	17		μg/Kg		1	2/23/2022 01:28 AM
Aroclo	r 1260		ND	17		μg/Kg		1	2/23/2022 01:28 AM
Surr	: Decachlorobiphenyl		83.4	30-120		%REC		1	2/23/2022 01:28 AM
Surr	: Tetrachloro-m-xylene		76.9	26-120		%REC		1	2/23/2022 01:28 AM
GASOL	INE RANGE ORGANICS	BY GC/FID							
					E	PA 801	15B		
RunID:	NV00922-GC12_220218A	QC Batch:	Q22V5	3031			PrepDate:		Analyst: DJ
GRO			ND	1.0		mg/Kg		1	2/18/2022 03:28 PM
Surr	: Chlorobenzene - d5		102	54-144		%REC		1	2/18/2022 03:28 PM
TOTAL	METALS BY ICP								
		EPA 3050B			E	PA 601	10B		
RunID:	NV00922-ICP2_220219E	QC Batch:	91551				PrepDate:		2/18/2022 Analyst: DJ
Cadmi	um		ND	1.0		mg/Kg		1	2/19/2022 10:19 PM
Chrom	iium		120	1.0		mg/Kg		1	2/19/2022 10:19 PM
Lead			2.9	1.0		mg/Kg		1	2/19/2022 10:19 PM
Nickel			120	1.0		mg/Kg		1	2/19/2022 10:19 PM
Zinc			56	1.0		mg/Kg		1	2/19/2022 10:19 PM

Qualifiers: B Analyte detected in the associated Method Blank

H Holding times for preparation or analysis exceeded

S Spike/Surrogate outside of limits due to matrix interference

DO Surrogate Diluted Out

- E Value above quantitation range
- ND Not Detected at the Reporting Limit



Print Date: 20-Apr-22

ASSET Laboratories

CLIENT: Geocon Consultants, Inc. Client Sample ID: B2-5.5

Lab Order: N049503 **Collection Date:** 2/16/2022 10:12:00 AM

Project: Yreka Carnegie Library, S1894-07-05A Matrix: SOLID

Lab ID: N049503-005

Analyses	Result	PQL Qu	al Units	DF	Date Analyzed
VOLATILE ORGANIC COMPOU	NDS BY GC/MS				
			EPA 8260B		
RunID: NV00922-MS5_220219A	QC Batch: P22	2VS021	Prep	Date:	Analyst: DJ
1,1,1,2-Tetrachloroethane	ND	5.0	μg/Kg	1	2/19/2022 08:33 PM
1,1,1-Trichloroethane	ND	5.0	μg/Kg	1	2/19/2022 08:33 PM
1,1,2,2-Tetrachloroethane	ND	5.0	μg/Kg	1	2/19/2022 08:33 PM
1,1,2-Trichloroethane	ND	5.0	μg/Kg	1	2/19/2022 08:33 PM
1,1-Dichloroethane	ND	5.0	μg/Kg	1	2/19/2022 08:33 PM
1,1-Dichloroethene	ND	5.0	μg/Kg	1	2/19/2022 08:33 PM
1,1-Dichloropropene	ND	5.0	μg/Kg	1	2/19/2022 08:33 PM
1,2,3-Trichlorobenzene	ND	5.0	μg/Kg	1	2/19/2022 08:33 PM
1,2,3-Trichloropropane	ND	5.0	μg/Kg	1	2/19/2022 08:33 PM
1,2,4-Trichlorobenzene	ND	5.0	μg/Kg	1	2/19/2022 08:33 PM
1,2,4-Trimethylbenzene	ND	5.0	μg/Kg	1	2/19/2022 08:33 PM
1,2-Dibromo-3-chloropropane	ND	10	μg/Kg	1	2/19/2022 08:33 PM
1,2-Dibromoethane	ND	5.0	μg/Kg	1	2/19/2022 08:33 PM
1,2-Dichlorobenzene	ND	5.0	μg/Kg	1	2/19/2022 08:33 PM
1,2-Dichloroethane	ND	5.0	μg/Kg	1	2/19/2022 08:33 PM
1,2-Dichloropropane	ND	5.0	μg/Kg	1	2/19/2022 08:33 PM
1,3,5-Trimethylbenzene	ND	5.0	μg/Kg	1	2/19/2022 08:33 PM
1,3-Dichlorobenzene	ND	5.0	μg/Kg	1	2/19/2022 08:33 PM
1,3-Dichloropropane	ND	5.0	μg/Kg	1	2/19/2022 08:33 PM
1,4-Dichlorobenzene	ND	5.0	μg/Kg	1	2/19/2022 08:33 PM
2,2-Dichloropropane	ND	5.0	μg/Kg	1	2/19/2022 08:33 PM
2-Butanone	ND	50	μg/Kg	1	2/19/2022 08:33 PM
2-Chlorotoluene	ND	5.0	μg/Kg	1	2/19/2022 08:33 PM
4-Chlorotoluene	ND	5.0	μg/Kg	1	2/19/2022 08:33 PM
4-Isopropyltoluene	ND	5.0	μg/Kg	1	2/19/2022 08:33 PM
Benzene	ND	5.0	μg/Kg	1	2/19/2022 08:33 PM
Bromobenzene	ND	5.0	μg/Kg	1	2/19/2022 08:33 PM
Bromodichloromethane	ND	5.0	μg/Kg	1	2/19/2022 08:33 PM
Bromoform	ND	5.0	μg/Kg	1	2/19/2022 08:33 PM
Bromomethane	ND	5.0	μg/Kg	1	2/19/2022 08:33 PM
Carbon tetrachloride	ND	5.0	μg/Kg	1	2/19/2022 08:33 PM
Chlorobenzene	ND	5.0	μg/Kg	1	2/19/2022 08:33 PM
Chloroethane	ND	5.0	μg/Kg	1	2/19/2022 08:33 PM
Chloroform	ND	5.0	μg/Kg	1	2/19/2022 08:33 PM
Chloromethane	ND	5.0	μg/Kg	1	2/19/2022 08:33 PM
cis-1,2-Dichloroethene	ND	5.0	μg/Kg	1	2/19/2022 08:33 PM

Qualifiers: B Analyte detected in the associated Method Blank

H Holding times for preparation or analysis exceeded

S Spike/Surrogate outside of limits due to matrix interference

DO Surrogate Diluted Out

- E Value above quantitation range
- ND Not Detected at the Reporting Limit



Print Date: 20-Apr-22

ASSET Laboratories

CLIENT: Geocon Consultants, Inc. Client Sample ID: B2-5.5

Lab Order: N049503 **Collection Date:** 2/16/2022 10:12:00 AM

Project: Yreka Carnegie Library, S1894-07-05A Matrix: SOLID

Lab ID: N049503-005

Analyses	Result	PQL Qu	al Units	DF	Date Analyzed
VOLATILE ORGANIC COMPOUN	DS BY GC/MS				
			EPA 8260B		
RunID: NV00922-MS5_220219A	QC Batch: P22	VS021	Prep	Date:	Analyst: DJ
cis-1,3-Dichloropropene	ND	5.0	μg/Kg	1	2/19/2022 08:33 PM
Dibromochloromethane	ND	5.0	μg/Kg	1	2/19/2022 08:33 PM
Dibromomethane	ND	5.0	μg/Kg	1	2/19/2022 08:33 PM
Dichlorodifluoromethane	ND	5.0	μg/Kg	1	2/19/2022 08:33 PM
Ethylbenzene	ND	5.0	μg/Kg	1	2/19/2022 08:33 PM
Freon-113	ND	5.0	μg/Kg	1	2/19/2022 08:33 PM
Hexachlorobutadiene	ND	5.0	μg/Kg	1	2/19/2022 08:33 PM
Isopropylbenzene	ND	5.0	μg/Kg	1	2/19/2022 08:33 PM
m,p-Xylene	ND	10	μg/Kg	1	2/19/2022 08:33 PM
Methylene chloride	ND	5.0	μg/Kg	1	2/19/2022 08:33 PM
MTBE	ND	5.0	μg/Kg	1	2/19/2022 08:33 PM
n-Butylbenzene	ND	5.0	μg/Kg	1	2/19/2022 08:33 PM
n-Propylbenzene	ND	5.0	μg/Kg	1	2/19/2022 08:33 PM
Naphthalene	ND	5.0	μg/Kg	1	2/19/2022 08:33 PM
o-Xylene	ND	5.0	μg/Kg	1	2/19/2022 08:33 PM
sec-Butylbenzene	ND	5.0	μg/Kg	1	2/19/2022 08:33 PM
Styrene	ND	5.0	μg/Kg	1	2/19/2022 08:33 PM
tert-Butylbenzene	ND	5.0	μg/Kg	1	2/19/2022 08:33 PM
Tetrachloroethene	ND	5.0	μg/Kg	1	2/19/2022 08:33 PM
Toluene	ND	5.0	μg/Kg	1	2/19/2022 08:33 PM
trans-1,2-Dichloroethene	ND	5.0	μg/Kg	1	2/19/2022 08:33 PM
Trichloroethene	ND	5.0	μg/Kg	1	2/19/2022 08:33 PM
Trichlorofluoromethane	ND	5.0	μg/Kg	1	2/19/2022 08:33 PM
Vinyl chloride	ND	5.0	μg/Kg	1	2/19/2022 08:33 PM
Surr: 1,2-Dichloroethane-d4	111	62-165	%REC	1	2/19/2022 08:33 PM
Surr: 4-Bromofluorobenzene	97.9	71-125	%REC	1	2/19/2022 08:33 PM
Surr: Dibromofluoromethane	112	74-143	%REC	1	2/19/2022 08:33 PM
Surr: Toluene-d8	114	80-120	%REC	1	2/19/2022 08:33 PM
DIESEL & MOTOR OIL RANGE	ORGANICS BY GC/	FID			
1	EPA 3550B		EPA 8015B		
RunID: NV00922-GC1_220217D	QC Batch: 915	61	Prep	Date:	2/18/2022 Analyst: MCC
DRO	ND	10	mg/Kg 1 2/19/2022 01:		2/19/2022 01:30 AM
ORO	ND	10	mg/Kg 1 2/19/2022 01:3		2/19/2022 01:30 AM
Surr: p-Terphenyl	87.1	46-158	%REC	1	2/19/2022 01:30 AM

Qualifiers: B Analyte detected in the associated Method Blank

H Holding times for preparation or analysis exceeded

S Spike/Surrogate outside of limits due to matrix interference DO Surrogate Diluted Out

E Value above quantitation range

ND Not Detected at the Reporting Limit

Results are wet unless otherwise specified



CALIFORNIA | P:562.219.7435 F:562.219.7436 11110 Artesia Blvd., Ste B, Cerritos, CA 90703 ELAP Cert 2921 EPA ID CA01638

Print Date: 20-Apr-22

ASSET Laboratories

CLIENT: Geocon Consultants, Inc. Client Sample ID: B2-5.5

Lab Order: N049503 **Collection Date:** 2/16/2022 10:12:00 AM

Project: Yreka Carnegie Library, S1894-07-05A Matrix: SOLID

Lab ID: N049503-005

Analyse	es	Res	ult	PQL	Qual	Units		DF	Date A	Analyzed
HYDRO	CARBON CHAIN IDENT	FICATION								
		EPA 3550B			EF	PA 8015	B(M)			
RunID:	NV00922-GC1_220217D	QC Batch:	91561				PrepDate:		2/18/2022	Analyst: MCC
T/R H	ydrocarbons: C9-C18		ND	10		mg/Kg		1	2/1	9/2022 01:30 AM
PCBS I	BY GC/ECD					0 0				
		EPA 3546				EPA 80	182			
RunID:	NV00922-GC13_220222C	QC Batch:	91592				PrepDate:		2/22/2022	Analyst: HG
Aroclo	r 1016		ND	17		μg/Kg		1	2/2	3/2022 01:51 AM
Aroclo	r 1221		ND	33		μg/Kg		1	2/2	3/2022 01:51 AM
Aroclo	r 1232		ND	17		μg/Kg		1	2/2	3/2022 01:51 AM
Aroclo	r 1242		ND	17		μg/Kg		1	2/2	3/2022 01:51 AM
Aroclo	r 1248		ND	17		μg/Kg		1	2/2	3/2022 01:51 AM
Aroclo	r 1254		ND	17		μg/Kg		1	2/2	3/2022 01:51 AM
Aroclo	r 1260		ND	17		μg/Kg		1	2/2	3/2022 01:51 AM
Surr	: Decachlorobiphenyl	:	85.0	30-120		%REC		1	2/2	3/2022 01:51 AM
Surr	: Tetrachloro-m-xylene	•	77.7	26-120		%REC		1	2/2	3/2022 01:51 AM
GASOL	INE RANGE ORGANICS	BY GC/FID								
						EPA 801	15B			
RunID:	NV00922-GC12_220218A	QC Batch:	Q22VS	8031			PrepDate:			Analyst: DJ
GRO			ND	1.0		mg/Kg		1	2/1	8/2022 04:00 PM
Surr	: Chlorobenzene - d5	!	97.8	54-144		%REC		1	2/1	8/2022 04:00 PM
TOTAL	METALS BY ICP									
		EPA 3050B			ı	EPA 601	10B			
RunID:	NV00922-ICP2_220219E	QC Batch:	91551				PrepDate:		2/18/2022	Analyst: DJ
Cadmi	um		ND	1.0		mg/Kg		1	2/1	9/2022 10:50 PM
Chrom	nium		170	1.0		mg/Kg		1	2/1	9/2022 10:50 PM
Lead			1.8	1.0		mg/Kg		1	2/1	9/2022 10:50 PM
Nickel			180	1.0		mg/Kg		1	2/1	9/2022 10:50 PM
Zinc			55	1.0		mg/Kg		1	2/1	9/2022 10:50 PM

Qualifiers: B Analyte detected in the associated Method Blank

H Holding times for preparation or analysis exceeded

S Spike/Surrogate outside of limits due to matrix interference

DO Surrogate Diluted Out

E Value above quantitation range

ND Not Detected at the Reporting Limit

Results are wet unless otherwise specified



CALIFORNIA | P:562.219.7435 F:562.219.7436 11110 Artesia Blvd., Ste B, Cerritos, CA 90703 ELAP Cert 2921 EPA ID CA01638

Print Date: 20-Apr-22

ASSET Laboratories

CLIENT: Geocon Consultants, Inc. Client Sample ID: B2-9.5

Lab Order: N049503 **Collection Date:** 2/16/2022 10:14:00 AM

Project: Yreka Carnegie Library, S1894-07-05A Matrix: SOLID

Lab ID: N049503-006

Analys	es	Result	PQL Qu	al Units	DF	Date Analyzed	
VOLAT	TILE ORGANIC COMPOUN	NDS BY GC/MS					
				EPA 8260B			
RunID:	NV00922-MS5_220219A	QC Batch: P	22VS021	Prep	Date:	Analyst: DJ	
1,1,1,	2-Tetrachloroethane	ND	5.0	μg/Kg	1	2/19/2022 09:00 PM	
1,1,1-	Trichloroethane	ND	5.0	μg/Kg	1	2/19/2022 09:00 PM	
1,1,2,	2-Tetrachloroethane	ND	5.0	μg/Kg	1	2/19/2022 09:00 PM	
1,1,2-	Trichloroethane	ND	5.0	μg/Kg	1	2/19/2022 09:00 PM	
1,1-Di	ichloroethane	ND	5.0	μg/Kg	1	2/19/2022 09:00 PM	
1,1-Di	ichloroethene	ND	5.0	μg/Kg	1	2/19/2022 09:00 PM	
1,1-Di	ichloropropene	ND	5.0	μg/Kg	1	2/19/2022 09:00 PM	
1,2,3-	Trichlorobenzene	ND	5.0	μg/Kg	1	2/19/2022 09:00 PM	
1,2,3-	Trichloropropane	ND	5.0	μg/Kg	1	2/19/2022 09:00 PM	
1,2,4-	Trichlorobenzene	ND	5.0	μg/Kg	1	2/19/2022 09:00 PM	
1,2,4-	Trimethylbenzene	ND	5.0	μg/Kg	1	2/19/2022 09:00 PM	
1,2-Di	ibromo-3-chloropropane	ND	10	μg/Kg	1	2/19/2022 09:00 PM	
1,2-Di	bromoethane	ND	5.0	μg/Kg	1	2/19/2022 09:00 PM	
1,2-Di	ichlorobenzene	ND	5.0	μg/Kg	1	2/19/2022 09:00 PM	
1,2-Di	ichloroethane	ND	5.0	μg/Kg	1	2/19/2022 09:00 PM	
1,2-Di	ichloropropane	ND	5.0	μg/Kg	1	2/19/2022 09:00 PM	
1,3,5-	Trimethylbenzene	ND	5.0	μg/Kg	1	2/19/2022 09:00 PM	
1,3-Di	ichlorobenzene	ND	5.0	μg/Kg	1	2/19/2022 09:00 PM	
1,3-Di	ichloropropane	ND	5.0	μg/Kg	1	2/19/2022 09:00 PM	
1,4-Di	ichlorobenzene	ND	5.0	μg/Kg	1	2/19/2022 09:00 PM	
2,2-Di	ichloropropane	ND	5.0	μg/Kg	1	2/19/2022 09:00 PM	
2-Buta	anone	ND	50	μg/Kg	1	2/19/2022 09:00 PM	
2-Chlo	protoluene	ND	5.0	μg/Kg	1	2/19/2022 09:00 PM	
4-Chlo	protoluene	ND	5.0	μg/Kg	1	2/19/2022 09:00 PM	
4-Isop	ropyltoluene	ND	5.0	μg/Kg	1	2/19/2022 09:00 PM	
Benze	ene	ND	5.0	μg/Kg	1	2/19/2022 09:00 PM	
Bromo	obenzene	ND	5.0	μg/Kg	1	2/19/2022 09:00 PM	
Bromo	odichloromethane	ND	5.0	μg/Kg	1	2/19/2022 09:00 PM	
Bromo	oform	ND	5.0	μg/Kg	1	2/19/2022 09:00 PM	
Bromo	omethane	ND	5.0	μg/Kg	1	2/19/2022 09:00 PM	
Carbo	n tetrachloride	ND	5.0	μg/Kg	1	2/19/2022 09:00 PM	
Chlore	obenzene	ND	5.0	μg/Kg	1	2/19/2022 09:00 PM	
Chlore	oethane	ND	5.0	μg/Kg	1	2/19/2022 09:00 PM	
Chlore	oform	ND	5.0	μg/Kg	1	2/19/2022 09:00 PM	
Chlore	omethane	ND	5.0	μg/Kg	1	2/19/2022 09:00 PM	
cis-1,2	2-Dichloroethene	ND	5.0	μg/Kg	1	2/19/2022 09:00 PM	

Qualifiers: B Analyte detected in the associated Method Blank

H Holding times for preparation or analysis exceeded

S Spike/Surrogate outside of limits due to matrix interference

DO Surrogate Diluted Out

- E Value above quantitation range
- ND Not Detected at the Reporting Limit



Print Date: 20-Apr-22

ASSET Laboratories

CLIENT: Geocon Consultants, Inc. Client Sample ID: B2-9.5

Lab Order: N049503 **Collection Date:** 2/16/2022 10:14:00 AM

Project: Yreka Carnegie Library, S1894-07-05A Matrix: SOLID

Lab ID: N049503-006

Analyses	Result	PQL Qu	al Units	DF	Date Analyzed		
VOLATILE ORGANIC COMPOUN	DS BY GC/MS						
			EPA 8260B				
RunID: NV00922-MS5_220219A	QC Batch: P2	2VS021	Prep	Date:	Analyst: DJ		
cis-1,3-Dichloropropene	ND	5.0	μg/Kg	1	2/19/2022 09:00 PM		
Dibromochloromethane	ND	5.0	μg/Kg	1	2/19/2022 09:00 PM		
Dibromomethane	ND	5.0	μg/Kg	1	2/19/2022 09:00 PM		
Dichlorodifluoromethane	ND	5.0	μg/Kg	1	2/19/2022 09:00 PM		
Ethylbenzene	ND	5.0	μg/Kg	1	2/19/2022 09:00 PM		
Freon-113	ND	5.0	μg/Kg	1	2/19/2022 09:00 PM		
Hexachlorobutadiene	ND	5.0	μg/Kg	1	2/19/2022 09:00 PM		
Isopropylbenzene	ND	5.0	μg/Kg	1	2/19/2022 09:00 PM		
m,p-Xylene	ND	10	μg/Kg	1	2/19/2022 09:00 PM		
Methylene chloride	ND	5.0	μg/Kg	1	2/19/2022 09:00 PM		
MTBE	ND	5.0	μg/Kg	1	2/19/2022 09:00 PM		
n-Butylbenzene	ND	5.0	μg/Kg	1	2/19/2022 09:00 PM		
n-Propylbenzene	ND	5.0	μg/Kg	1	2/19/2022 09:00 PM		
Naphthalene	ND	5.0	μg/Kg	1	2/19/2022 09:00 PM		
o-Xylene	ND	5.0	μg/Kg	1	2/19/2022 09:00 PM		
sec-Butylbenzene	ND	5.0	μg/Kg	1	2/19/2022 09:00 PM		
Styrene	ND	5.0	μg/Kg	1	2/19/2022 09:00 PM		
tert-Butylbenzene	ND	5.0	μg/Kg	1	2/19/2022 09:00 PM		
Tetrachloroethene	ND	5.0	μg/Kg	1	2/19/2022 09:00 PM		
Toluene	ND	5.0	μg/Kg	1	2/19/2022 09:00 PM		
trans-1,2-Dichloroethene	ND	5.0	μg/Kg	1	2/19/2022 09:00 PM		
Trichloroethene	ND	5.0	μg/Kg	1	2/19/2022 09:00 PM		
Trichlorofluoromethane	ND	5.0	μg/Kg	1	2/19/2022 09:00 PM		
Vinyl chloride	ND	5.0	μg/Kg	1	2/19/2022 09:00 PM		
Surr: 1,2-Dichloroethane-d4	113	62-165	%REC	1	2/19/2022 09:00 PM		
Surr: 4-Bromofluorobenzene	98.4	71-125	%REC	1	2/19/2022 09:00 PM		
Surr: Dibromofluoromethane	114	74-143	%REC	1	2/19/2022 09:00 PM		
Surr: Toluene-d8	110	80-120	%REC	1	2/19/2022 09:00 PM		
DIESEL & MOTOR OIL RANGE	ORGANICS BY GC	/FID					
ı	PA 3550B		EPA 8015B				
RunID: NV00922-GC1_220217D	QC Batch: 915	561	Prep	Date:	2/18/2022 Analyst: MCC		
DRO	ND	9.9	mg/Kg	mg/Kg 1 2/19/2022 01:5			
ORO	ND	9.9	mg/Kg				
Surr: p-Terphenyl	90.8	46-158	%REC	1	2/19/2022 01:59 AM		

Qualifiers: B Analyte detected in the associated Method Blank

H Holding times for preparation or analysis exceeded

S Spike/Surrogate outside of limits due to matrix interference

DO Surrogate Diluted Out

- E Value above quantitation range
- ND Not Detected at the Reporting Limit

Results are wet unless otherwise specified



CALIFORNIA | P:562.219.7435 F:562.219.7436 11110 Artesia Blvd., Ste B, Cerritos, CA 90703 ELAP Cert 2921 EPA ID CA01638

Print Date: 20-Apr-22

ASSET Laboratories

CLIENT: Geocon Consultants, Inc. Client Sample ID: B2-9.5

Lab Order: N049503 **Collection Date:** 2/16/2022 10:14:00 AM

Project: Yreka Carnegie Library, S1894-07-05A Matrix: SOLID

Lab ID: N049503-006

Analyse	es	Res	sult	PQL	Qual	Units		DF	Date Analyzed
HYDRO	CARBON CHAIN IDENT	FICATION							
		EPA 3550B			EP	A 8015	B(M)		
RunID:	NV00922-GC1_220217D	QC Batch:	91561				PrepDate:		2/18/2022 Analyst: MCC
T/R H	ydrocarbons: C9-C18		ND	9.9		mg/Kg		1	2/19/2022 01:59 AM
PCBS I	BY GC/ECD								
		EPA 3546				EPA 80	182		
RunID:	NV00922-GC13_220222C	QC Batch:	91592				PrepDate:		2/22/2022 Analyst: HG
Aroclo	r 1016		ND	17		μg/Kg		1	2/23/2022 02:14 AM
Aroclo	r 1221		ND	33		μg/Kg		1	2/23/2022 02:14 AM
Aroclo	r 1232		ND	17		μg/Kg		1	2/23/2022 02:14 AM
Aroclo	r 1242		ND	17		μg/Kg		1	2/23/2022 02:14 AM
Aroclo	r 1248		ND	17		μg/Kg		1	2/23/2022 02:14 AM
Aroclo	r 1254		ND	17		μg/Kg		1	2/23/2022 02:14 AM
Aroclo	r 1260		ND	17		μg/Kg		1	2/23/2022 02:14 AM
Suri	: Decachlorobiphenyl		79.8	30-120		%REC		1	2/23/2022 02:14 AM
Suri	: Tetrachloro-m-xylene		78.0	26-120		%REC		1	2/23/2022 02:14 AM
GASOL	INE RANGE ORGANICS	BY GC/FID							
					E	EPA 80	15B		
RunID:	NV00922-GC12_220218A	QC Batch:	Q22VS	3031			PrepDate:		Analyst: DJ
GRO			ND	1.0		mg/Kg		1	2/18/2022 04:32 PM
Surr	: Chlorobenzene - d5		102	54-144		%REC		1	2/18/2022 04:32 PM
TOTAL	METALS BY ICP								
		EPA 3050B			E	EPA 60°	10B		
RunID:	NV00922-ICP2_220219E	QC Batch:	91551				PrepDate:		2/18/2022 Analyst: DJ
Cadmi	um		ND	1.0		mg/Kg		1	2/19/2022 10:56 PM
Chrom	nium		230	1.0		mg/Kg		1	2/19/2022 10:56 PM
Lead			ND	1.0		mg/Kg		1	2/19/2022 10:56 PM
Nickel			220	1.0		mg/Kg		1	2/19/2022 10:56 PM
Zinc			63	1.0		mg/Kg		1	2/19/2022 10:56 PM

Qualifiers: B Analyte detected in the associated Method Blank

H Holding times for preparation or analysis exceeded

S Spike/Surrogate outside of limits due to matrix interference

DO Surrogate Diluted Out

- E Value above quantitation range
- ND Not Detected at the Reporting Limit



Print Date: 20-Apr-22

ASSET Laboratories

CLIENT: Geocon Consultants, Inc. Client Sample ID: B2-22.5

Lab Order: N049503 **Collection Date:** 2/16/2022 10:20:00 AM

Project: Yreka Carnegie Library, S1894-07-05A Matrix: SOLID

Lab ID: N049503-007

Analyses	Result	PQL Qu	al Units	DF	Date Analyzed
VOLATILE ORGANIC COMPOU	NDS BY GC/MS				
			EPA 8260B		
RunID: NV00922-MS5_220219A	QC Batch: P22	2VS021	Prep	Date:	Analyst: DJ
1,1,1,2-Tetrachloroethane	ND	5.0	μg/Kg	1	2/19/2022 09:27 PM
1,1,1-Trichloroethane	ND	5.0	μg/Kg	1	2/19/2022 09:27 PM
1,1,2,2-Tetrachloroethane	ND	5.0	μg/Kg	1	2/19/2022 09:27 PM
1,1,2-Trichloroethane	ND	5.0	μg/Kg	1	2/19/2022 09:27 PM
1,1-Dichloroethane	ND	5.0	μg/Kg	1	2/19/2022 09:27 PM
1,1-Dichloroethene	ND	5.0	μg/Kg	1	2/19/2022 09:27 PM
1,1-Dichloropropene	ND	5.0	μg/Kg	1	2/19/2022 09:27 PM
1,2,3-Trichlorobenzene	ND	5.0	μg/Kg	1	2/19/2022 09:27 PM
1,2,3-Trichloropropane	ND	5.0	μg/Kg	1	2/19/2022 09:27 PM
1,2,4-Trichlorobenzene	ND	5.0	μg/Kg	1	2/19/2022 09:27 PM
1,2,4-Trimethylbenzene	ND	5.0	μg/Kg	1	2/19/2022 09:27 PM
1,2-Dibromo-3-chloropropane	ND	10	μg/Kg	1	2/19/2022 09:27 PM
1,2-Dibromoethane	ND	5.0	μg/Kg	1	2/19/2022 09:27 PM
1,2-Dichlorobenzene	ND	5.0	μg/Kg	1	2/19/2022 09:27 PM
1,2-Dichloroethane	ND	5.0	μg/Kg	1	2/19/2022 09:27 PM
1,2-Dichloropropane	ND	5.0	μg/Kg	1	2/19/2022 09:27 PM
1,3,5-Trimethylbenzene	ND	5.0	μg/Kg	1	2/19/2022 09:27 PM
1,3-Dichlorobenzene	ND	5.0	μg/Kg	1	2/19/2022 09:27 PM
1,3-Dichloropropane	ND	5.0	μg/Kg	1	2/19/2022 09:27 PM
1,4-Dichlorobenzene	ND	5.0	μg/Kg	1	2/19/2022 09:27 PM
2,2-Dichloropropane	ND	5.0	μg/Kg	1	2/19/2022 09:27 PM
2-Butanone	ND	50	μg/Kg	1	2/19/2022 09:27 PM
2-Chlorotoluene	ND	5.0	μg/Kg	1	2/19/2022 09:27 PM
4-Chlorotoluene	ND	5.0	μg/Kg	1	2/19/2022 09:27 PM
4-Isopropyltoluene	ND	5.0	μg/Kg	1	2/19/2022 09:27 PM
Benzene	ND	5.0	μg/Kg	1	2/19/2022 09:27 PM
Bromobenzene	ND	5.0	μg/Kg	1	2/19/2022 09:27 PM
Bromodichloromethane	ND	5.0	μg/Kg	1	2/19/2022 09:27 PM
Bromoform	ND	5.0	μg/Kg	1	2/19/2022 09:27 PM
Bromomethane	ND	5.0	μg/Kg	1	2/19/2022 09:27 PM
Carbon tetrachloride	ND	5.0	μg/Kg	1	2/19/2022 09:27 PM
Chlorobenzene	ND	5.0	μg/Kg	1	2/19/2022 09:27 PM
Chloroethane	ND	5.0	μg/Kg	1	2/19/2022 09:27 PM
Chloroform	ND	5.0	μg/Kg	1	2/19/2022 09:27 PM
Chloromethane	ND	5.0	μg/Kg	1	2/19/2022 09:27 PM
cis-1,2-Dichloroethene	ND	5.0	μg/Kg	1	2/19/2022 09:27 PM

Qualifiers: B Analyte detected in the associated Method Blank

H Holding times for preparation or analysis exceeded

S Spike/Surrogate outside of limits due to matrix interference

DO Surrogate Diluted Out

- E Value above quantitation range
- ND Not Detected at the Reporting Limit

 Results are wet unless otherwise specified



CALIFORNIA | P:562.219.7435 F:562.219.7436 11110 Artesia Blvd., Ste B, Cerritos, CA 90703 ELAP Cert 2921 EPA ID CA01638

Print Date: 20-Apr-22

ASSET Laboratories

CLIENT: Geocon Consultants, Inc. Client Sample ID: B2-22.5

Lab Order: N049503 **Collection Date:** 2/16/2022 10:20:00 AM

Project: Yreka Carnegie Library, S1894-07-05A Matrix: SOLID

Lab ID: N049503-007

Analyses	Result	PQL Qu	al Units	DF	Date Analyzed
VOLATILE ORGANIC COMPOUN	DS BY GC/MS				
			EPA 8260B		
RunID: NV00922-MS5_220219A	QC Batch: P22	2VS021	Prep	Date:	Analyst: DJ
cis-1,3-Dichloropropene	ND	5.0	μg/Kg	1	2/19/2022 09:27 PM
Dibromochloromethane	ND	5.0	μg/Kg	1	2/19/2022 09:27 PM
Dibromomethane	ND	5.0	μg/Kg	1	2/19/2022 09:27 PM
Dichlorodifluoromethane	ND	5.0	μg/Kg	1	2/19/2022 09:27 PM
Ethylbenzene	ND	5.0	μg/Kg	1	2/19/2022 09:27 PM
Freon-113	ND	5.0	μg/Kg	1	2/19/2022 09:27 PM
Hexachlorobutadiene	ND	5.0	μg/Kg	1	2/19/2022 09:27 PM
Isopropylbenzene	ND	5.0	μg/Kg	1	2/19/2022 09:27 PM
m,p-Xylene	ND	10	μg/Kg	1	2/19/2022 09:27 PM
Methylene chloride	ND	5.0	μg/Kg	1	2/19/2022 09:27 PM
MTBE	ND	5.0	μg/Kg	1	2/19/2022 09:27 PM
n-Butylbenzene	ND	5.0	μg/Kg	1	2/19/2022 09:27 PM
n-Propylbenzene	ND	5.0	μg/Kg	1	2/19/2022 09:27 PM
Naphthalene	ND	5.0	μg/Kg	1	2/19/2022 09:27 PM
o-Xylene	ND	5.0	μg/Kg	1	2/19/2022 09:27 PM
sec-Butylbenzene	ND	5.0	μg/Kg	1	2/19/2022 09:27 PM
Styrene	ND	5.0	μg/Kg	1	2/19/2022 09:27 PM
tert-Butylbenzene	ND	5.0	μg/Kg	1	2/19/2022 09:27 PM
Tetrachloroethene	ND	5.0	μg/Kg	1	2/19/2022 09:27 PM
Toluene	ND	5.0	μg/Kg	1	2/19/2022 09:27 PM
trans-1,2-Dichloroethene	ND	5.0	μg/Kg	1	2/19/2022 09:27 PM
Trichloroethene	ND	5.0	μg/Kg	1	2/19/2022 09:27 PM
Trichlorofluoromethane	ND	5.0	μg/Kg	1	2/19/2022 09:27 PM
Vinyl chloride	ND	5.0	μg/Kg	1	2/19/2022 09:27 PM
Surr: 1,2-Dichloroethane-d4	109	62-165	%REC	1	2/19/2022 09:27 PM
Surr: 4-Bromofluorobenzene	97.2	71-125	%REC	1	2/19/2022 09:27 PM
Surr: Dibromofluoromethane	111	74-143	%REC	1	2/19/2022 09:27 PM
Surr: Toluene-d8	109	80-120	%REC	1	2/19/2022 09:27 PM
DIESEL & MOTOR OIL RANGE	ORGANICS BY GC	'FID			
E	PA 3550B		EPA 8015B		
RunID: NV00922-GC1_220217D	QC Batch: 915	661	Prep	Date:	2/18/2022 Analyst: MCC
DRO	ND	10	mg/Kg	1	2/19/2022 02:29 AM
ORO	ND	10	mg/Kg 1 2/19/2022 02:2		2/19/2022 02:29 AM
Surr: p-Terphenyl	88.7	46-158	%REC	1	2/19/2022 02:29 AM

Qualifiers: B Analyte detected in the associated Method Blank

H Holding times for preparation or analysis exceeded

S Spike/Surrogate outside of limits due to matrix interference

DO Surrogate Diluted Out

- E Value above quantitation range
- ND Not Detected at the Reporting Limit

Results are wet unless otherwise specified



CALIFORNIA | P:562.219.7435 F:562.219.7436 11110 Artesia Blvd., Ste B, Cerritos, CA 90703 ELAP Cert 2921 EPA ID CA01638

Print Date: 20-Apr-22

ASSET Laboratories

CLIENT: Geocon Consultants, Inc. Client Sample ID: B2-22.5

Lab Order: N049503 **Collection Date:** 2/16/2022 10:20:00 AM

Project: Yreka Carnegie Library, S1894-07-05A Matrix: SOLID

Lab ID: N049503-007

Analyse	es	Resu	lt	PQL	Qual	Units		DF	Date	Analyzed
HYDRO	CARBON CHAIN IDENT	FICATION								
		EPA 3550B			EF	PA 8015	B(M)			
RunID:	NV00922-GC1_220217D	QC Batch:	91561				PrepDate:		2/18/2022	Analyst: MCC
T/R H	ydrocarbons: C9-C18	ı	ND	10		mg/Kg		1	2/1	19/2022 02:29 AM
PCBS I	BY GC/ECD									
		EPA 3546				EPA 80	182			
RunID:	NV00922-GC13_220222C	QC Batch:	91592				PrepDate:		2/22/2022	Analyst: HG
Aroclo	r 1016	1	ND	16		μg/Kg		1	2/2	23/2022 02:37 AM
Aroclo	r 1221	1	ND	33		μg/Kg		1	2/2	23/2022 02:37 AM
Aroclo	r 1232	1	ND	16		μg/Kg		1	2/2	23/2022 02:37 AM
Aroclo	r 1242	ı	ND	16		μg/Kg		1	2/2	23/2022 02:37 AM
Aroclo	r 1248	1	ND	16		μg/Kg		1	2/2	23/2022 02:37 AM
Aroclo	r 1254	1	ND	16		μg/Kg		1	2/2	23/2022 02:37 AM
Aroclo	r 1260	1	ND	16		μg/Kg		1	2/2	23/2022 02:37 AM
Surr	: Decachlorobiphenyl	6	0.9	30-120		%REC		1	2/2	23/2022 02:37 AM
Surr	: Tetrachloro-m-xylene	50	0.5	26-120		%REC		1	2/2	23/2022 02:37 AM
GASOL	INE RANGE ORGANICS	BY GC/FID								
					ı	EPA 801	15B			
RunID:	NV00922-GC12_220218A	QC Batch:	Q22VS	3031			PrepDate:			Analyst: DJ
GRO		1	ND	1.0		mg/Kg		1	2/1	18/2022 05:05 PM
Surr	: Chlorobenzene - d5	9.	7.4	54-144		%REC		1	2/1	18/2022 05:05 PM
TOTAL	METALS BY ICP									
		EPA 3050B			I	EPA 601	10B			
RunID:	NV00922-ICP2_220219E	QC Batch:	91551				PrepDate:		2/18/2022	Analyst: DJ
Cadmi	um	1	ND	1.0		mg/Kg		1	2/1	19/2022 11:02 PM
Chrom	nium	2	250	1.0		mg/Kg		1	2/1	19/2022 11:02 PM
Lead		1	ND	1.0		mg/Kg		1	2/1	19/2022 11:02 PM
Nickel		7	'50	1.0		mg/Kg		1	2/1	19/2022 11:02 PM
Zinc			38	1.0		mg/Kg		1	2/1	19/2022 11:02 PM

Qualifiers: B Analyte detected in the associated Method Blank

H Holding times for preparation or analysis exceeded

S Spike/Surrogate outside of limits due to matrix interference

DO Surrogate Diluted Out

- E Value above quantitation range
- ND Not Detected at the Reporting Limit
 Results are wet unless otherwise specified



ELAP Cert 2921 EPA ID CA01638

Print Date: 20-Apr-22

ASSET Laboratories

CLIENT: Geocon Consultants, Inc. Client Sample ID: B2-32

Lab Order: N049503 **Collection Date:** 2/16/2022 10:25:00 AM

Project: Yreka Carnegie Library, S1894-07-05A Matrix: SOLID

Lab ID: N049503-008

Analyses	Result	PQL Qu	al Units	DF	Date Analyzed
VOLATILE ORGANIC COMPOUN	NDS BY GC/MS				
			EPA 8260B		
RunID: NV00922-MS5_220219A	QC Batch: P22	2VS021	Prep	Date:	Analyst: DJ
1,1,1,2-Tetrachloroethane	ND	5.0	μg/Kg	1	2/19/2022 09:54 PM
1,1,1-Trichloroethane	ND	5.0	μg/Kg	1	2/19/2022 09:54 PM
1,1,2,2-Tetrachloroethane	ND	5.0	μg/Kg	1	2/19/2022 09:54 PM
1,1,2-Trichloroethane	ND	5.0	μg/Kg	1	2/19/2022 09:54 PM
1,1-Dichloroethane	ND	5.0	μg/Kg	1	2/19/2022 09:54 PM
1,1-Dichloroethene	ND	5.0	μg/Kg	1	2/19/2022 09:54 PM
1,1-Dichloropropene	ND	5.0	μg/Kg	1	2/19/2022 09:54 PM
1,2,3-Trichlorobenzene	ND	5.0	μg/Kg	1	2/19/2022 09:54 PM
1,2,3-Trichloropropane	ND	5.0	μg/Kg	1	2/19/2022 09:54 PM
1,2,4-Trichlorobenzene	ND	5.0	μg/Kg	1	2/19/2022 09:54 PM
1,2,4-Trimethylbenzene	ND	5.0	μg/Kg	1	2/19/2022 09:54 PM
1,2-Dibromo-3-chloropropane	ND	10	μg/Kg	1	2/19/2022 09:54 PM
1,2-Dibromoethane	ND	5.0	μg/Kg	1	2/19/2022 09:54 PM
1,2-Dichlorobenzene	ND	5.0	μg/Kg	1	2/19/2022 09:54 PM
1,2-Dichloroethane	ND	5.0	μg/Kg	1	2/19/2022 09:54 PM
1,2-Dichloropropane	ND	5.0	μg/Kg	1	2/19/2022 09:54 PM
1,3,5-Trimethylbenzene	ND	5.0	μg/Kg	1	2/19/2022 09:54 PM
1,3-Dichlorobenzene	ND	5.0	μg/Kg	1	2/19/2022 09:54 PM
1,3-Dichloropropane	ND	5.0	μg/Kg	1	2/19/2022 09:54 PM
1,4-Dichlorobenzene	ND	5.0	μg/Kg	1	2/19/2022 09:54 PM
2,2-Dichloropropane	ND	5.0	μg/Kg	1	2/19/2022 09:54 PM
2-Butanone	ND	50	μg/Kg	1	2/19/2022 09:54 PM
2-Chlorotoluene	ND	5.0	μg/Kg	1	2/19/2022 09:54 PM
4-Chlorotoluene	ND	5.0	μg/Kg	1	2/19/2022 09:54 PM
4-Isopropyltoluene	ND	5.0	μg/Kg	1	2/19/2022 09:54 PM
Benzene	ND	5.0	μg/Kg	1	2/19/2022 09:54 PM
Bromobenzene	ND	5.0	μg/Kg	1	2/19/2022 09:54 PM
Bromodichloromethane	ND	5.0	μg/Kg	1	2/19/2022 09:54 PM
Bromoform	ND	5.0	μg/Kg	1	2/19/2022 09:54 PM
Bromomethane	ND	5.0	μg/Kg	1	2/19/2022 09:54 PM
Carbon tetrachloride	ND	5.0	μg/Kg	1	2/19/2022 09:54 PM
Chlorobenzene	ND	5.0	μg/Kg	1	2/19/2022 09:54 PM
Chloroethane	ND	5.0	μg/Kg	1	2/19/2022 09:54 PM
Chloroform	ND	5.0	μg/Kg	1	2/19/2022 09:54 PM
Chloromethane	ND	5.0	μg/Kg	1	2/19/2022 09:54 PM
cis-1,2-Dichloroethene	ND	5.0	μg/Kg	1	2/19/2022 09:54 PM

Qualifiers: B Analyte detected in the associated Method Blank

H Holding times for preparation or analysis exceeded

S Spike/Surrogate outside of limits due to matrix interference

DO Surrogate Diluted Out

- E Value above quantitation range
- ND Not Detected at the Reporting Limit



Print Date: 20-Apr-22

ASSET Laboratories

Geocon Consultants, Inc. **CLIENT:** Client Sample ID: B2-32

N049503 Lab Order: Collection Date: 2/16/2022 10:25:00 AM

Project: Yreka Carnegie Library, S1894-07-05A Matrix: SOLID

Lab ID: N049503-008

Analyses	Result	PQL	Qual Units	DF	Date Analyzed
VOLATILE ORGANIC COMPOU	INDS BY GC/MS				
			EPA 826	60B	
RunID: NV00922-MS5_220219A	QC Batch:	P22VS021		PrepDate:	Analyst: DJ
cis-1,3-Dichloropropene	ND	5.0	μg/Kg	1	2/19/2022 09:54 PM
Dibromochloromethane	ND	5.0	μg/Kg	1	2/19/2022 09:54 PM
Dibromomethane	ND	5.0	μg/Kg	1	2/19/2022 09:54 PM
Dichlorodifluoromethane	ND	5.0	μg/Kg	1	2/19/2022 09:54 PM
Ethylbenzene	ND	5.0	μg/Kg	1	2/19/2022 09:54 PM
Freon-113	ND	5.0	μg/Kg	1	2/19/2022 09:54 PM
Hexachlorobutadiene	ND	5.0	μg/Kg	1	2/19/2022 09:54 PM
Isopropylbenzene	ND	5.0	μg/Kg	1	2/19/2022 09:54 PM
m,p-Xylene	ND	10	μg/Kg	1	2/19/2022 09:54 PM
Methylene chloride	ND	5.0	μg/Kg	1	2/19/2022 09:54 PM
MTBE	ND	5.0	μg/Kg	1	2/19/2022 09:54 PM
n-Butylbenzene	ND	5.0		1	2/19/2022 09:54 PM
n-Propylbenzene	ND	5.0	μg/Kg	1	2/19/2022 09:54 PM
Naphthalene	ND	5.0	μg/Kg	1	2/19/2022 09:54 PM
o-Xylene	ND	5.0	μg/Kg	1	2/19/2022 09:54 PM
sec-Butylbenzene	ND	5.0	μg/Kg	1	2/19/2022 09:54 PM
Styrene	ND	5.0	μg/Kg	1	2/19/2022 09:54 PM
tert-Butylbenzene	ND	5.0	μg/Kg	1	2/19/2022 09:54 PM
Tetrachloroethene	ND	5.0	μg/Kg	1	2/19/2022 09:54 PM
Toluene	ND	5.0	μg/Kg	1	2/19/2022 09:54 PM
trans-1,2-Dichloroethene	ND	5.0	μg/Kg	1	2/19/2022 09:54 PM
Trichloroethene	ND	5.0	μg/Kg	1	2/19/2022 09:54 PM
Trichlorofluoromethane	ND	5.0	μg/Kg	1	2/19/2022 09:54 PM
Vinyl chloride	ND	5.0	μg/Kg	1	2/19/2022 09:54 PM
Surr: 1,2-Dichloroethane-d4	110	62-165	%REC	1	2/19/2022 09:54 PM
Surr: 4-Bromofluorobenzene	99.8	71-125	%REC	1	2/19/2022 09:54 PM
Surr: Dibromofluoromethane	117	74-143	%REC	1	2/19/2022 09:54 PM
Surr: Toluene-d8	111	80-120	%REC	1	2/19/2022 09:54 PM
DIESEL & MOTOR OIL RANGI	E ORGANICS BY	C/FID			
	EPA 3550B		EPA 801	15B	
RunID: NV00922-GC1_220217D	QC Batch:	91561		PrepDate:	2/18/2022 Analyst: MCC
DRO	ND	10	mg/Kg	1	2/19/2022 02:59 AM
ORO	ND	10	5 5	1	2/19/2022 02:59 AM
Surr: p-Terphenyl	90.5	46-158	%REC	1	2/19/2022 02:59 AM

Qualifiers: Analyte detected in the associated Method Blank

> Н Holding times for preparation or analysis exceeded

S Spike/Surrogate outside of limits due to matrix interference

DO Surrogate Diluted Out

- Value above quantitation range
- ND Not Detected at the Reporting Limit Results are wet unless otherwise specified





CALIFORNIA | P:562.219.7435 F:562.219.7436 11110 Artesia Blvd., Ste B, Cerritos, CA 90703 ELAP Cert 2921 **EPA ID CA01638**

Print Date: 20-Apr-22

ASSET Laboratories

CLIENT: Geocon Consultants, Inc. Client Sample ID: B2-32

Lab Order: N049503 **Collection Date:** 2/16/2022 10:25:00 AM

Project: Yreka Carnegie Library, S1894-07-05A Matrix: SOLID

Lab ID: N049503-008

Analyse	es	Res	sult	PQL	Qual	Units		DF	Date	Analyzed
HYDRO	CARBON CHAIN IDENTI	FICATION								
		EPA 3550B			EP	PA 8015	B(M)			
RunID:	NV00922-GC1_220217D	QC Batch:	91561				PrepDate:		2/18/2022	Analyst: MCC
T/R H	ydrocarbons: C9-C18		ND	10		mg/Kg		1	2/1	9/2022 02:59 AM
PCBS	BY GC/ECD									
		EPA 3546				EPA 80	82			
RunID:	NV00922-GC13_220222C	QC Batch:	91592				PrepDate:		2/22/2022	Analyst: HG
Aroclo	r 1016		ND	17		μg/Kg		1	2/2	23/2022 03:00 AM
Aroclo	r 1221		ND	33		μg/Kg		1	2/2	23/2022 03:00 AM
Aroclo	r 1232		ND	17		μg/Kg		1	2/2	23/2022 03:00 AM
Aroclo	r 1242		ND	17		μg/Kg		1	2/2	23/2022 03:00 AM
Aroclo	r 1248		ND	17		μg/Kg		1	2/2	23/2022 03:00 AM
Aroclo	r 1254		ND	17		μg/Kg		1	2/2	23/2022 03:00 AM
Aroclo	r 1260		ND	17		μg/Kg		1	2/2	23/2022 03:00 AM
Sur	r: Decachlorobiphenyl		93.3	30-120		%REC		1	2/23/2022 03:00 AI	
Sur	r: Tetrachloro-m-xylene		87.2	26-120		%REC		1	2/2	23/2022 03:00 AM
GASOI	LINE RANGE ORGANICS	BY GC/FID								
					E	EPA 801	5B			
RunID:	NV00922-GC12_220218A	QC Batch:	Q22VS	3031			PrepDate:			Analyst: DJ
GRO			ND	1.0		mg/Kg		1	2/1	8/2022 06:18 PM
Sur	r: Chlorobenzene - d5		102	54-144		%REC		1	2/1	8/2022 06:18 PM
TOTAL	METALS BY ICP									
		EPA 3050B			E	EPA 601	0B			
RunID:	NV00922-ICP2_220219E	QC Batch:	91551				PrepDate:		2/18/2022	Analyst: DJ
Cadm	ium		ND	1.0		mg/Kg		1	2/1	9/2022 11:09 PM
Chrom	nium		300	1.0		mg/Kg		1	2/1	9/2022 11:09 PM
Lead			1.5	1.0		mg/Kg		1	2/1	9/2022 11:09 PM
Nickel			920	1.0		mg/Kg		1	2/1	9/2022 11:09 PM
Zinc			31	1.0		mg/Kg		1	2/1	9/2022 11:09 PM

Qualifiers: B Analyte detected in the associated Method Blank

H Holding times for preparation or analysis exceeded

S Spike/Surrogate outside of limits due to matrix interference

DO Surrogate Diluted Out

E Value above quantitation range

ND Not Detected at the Reporting Limit

Results are wet unless otherwise specified



CALIFORNIA | P:562.219.7435 F:562.219.7436 11110 Artesia Blvd., Ste B, Cerritos, CA 90703 ELAP Cert 2921 EPA ID CA01638

Print Date: 20-Apr-22

ASSET Laboratories

CLIENT: Geocon Consultants, Inc. Client Sample ID: B3-4.5

Lab Order: N049503 **Collection Date:** 2/16/2022 10:34:00 AM

Project: Yreka Carnegie Library, S1894-07-05A Matrix: SOLID

Lab ID: N049503-009

Analys	es	Result	PQL Qu	al Units	DF	Date Analyzed	
VOLAT	TILE ORGANIC COMPOUN	NDS BY GC/MS	-				
				EPA 8260B			
RunID:	NV00922-MS5_220219A	QC Batch: P	22VS021	Prep	Date:	Analyst: DJ	
1,1,1,	2-Tetrachloroethane	ND	5.0	μg/Kg	1	2/19/2022 10:21 PM	
1,1,1-	Trichloroethane	ND	5.0	μg/Kg	1	2/19/2022 10:21 PM	
1,1,2,	2-Tetrachloroethane	ND	5.0	μg/Kg	1	2/19/2022 10:21 PM	
1,1,2-	Trichloroethane	ND	5.0	μg/Kg	1	2/19/2022 10:21 PM	
1,1-Di	ichloroethane	ND	5.0	μg/Kg	1	2/19/2022 10:21 PM	
1,1-Di	ichloroethene	ND	5.0	μg/Kg	1	2/19/2022 10:21 PM	
1,1-Di	ichloropropene	ND	5.0	μg/Kg	1	2/19/2022 10:21 PM	
1,2,3-	Trichlorobenzene	ND	5.0	μg/Kg	1	2/19/2022 10:21 PM	
1,2,3-	Trichloropropane	ND	5.0	μg/Kg	1	2/19/2022 10:21 PM	
1,2,4-	Trichlorobenzene	ND	5.0	μg/Kg	1	2/19/2022 10:21 PM	
1,2,4-	Trimethylbenzene	ND	5.0	μg/Kg	1	2/19/2022 10:21 PM	
1,2-Di	ibromo-3-chloropropane	ND	10	μg/Kg	1	2/19/2022 10:21 PM	
1,2-Di	bromoethane	ND	5.0	μg/Kg	1	2/19/2022 10:21 PM	
1,2-Di	ichlorobenzene	ND	5.0	μg/Kg	1	2/19/2022 10:21 PM	
1,2-Di	ichloroethane	ND	5.0	μg/Kg	1	2/19/2022 10:21 PM	
1,2-Di	ichloropropane	ND	5.0	μg/Kg	1	2/19/2022 10:21 PM	
1,3,5-	Trimethylbenzene	ND	5.0	μg/Kg	1	2/19/2022 10:21 PM	
1,3-Di	ichlorobenzene	ND	5.0	μg/Kg	1	2/19/2022 10:21 PM	
1,3-Di	ichloropropane	ND	5.0	μg/Kg	1	2/19/2022 10:21 PM	
1,4-Di	ichlorobenzene	ND	5.0	μg/Kg	1	2/19/2022 10:21 PM	
2,2-Di	ichloropropane	ND	5.0	μg/Kg	1	2/19/2022 10:21 PM	
2-Buta	anone	ND	50	μg/Kg	1	2/19/2022 10:21 PM	
2-Chlo	orotoluene	ND	5.0	μg/Kg	1	2/19/2022 10:21 PM	
4-Chlo	protoluene	ND	5.0	μg/Kg	1	2/19/2022 10:21 PM	
4-Isop	ropyltoluene	ND	5.0	μg/Kg	1	2/19/2022 10:21 PM	
Benze	ene	ND	5.0	μg/Kg	1	2/19/2022 10:21 PM	
Bromo	obenzene	ND	5.0	μg/Kg	1	2/19/2022 10:21 PM	
Bromo	odichloromethane	ND	5.0	μg/Kg	1	2/19/2022 10:21 PM	
Bromo	oform	ND	5.0	μg/Kg	1	2/19/2022 10:21 PM	
Bromo	omethane	ND	5.0	μg/Kg	1	2/19/2022 10:21 PM	
Carbo	n tetrachloride	ND	5.0	μg/Kg	1	2/19/2022 10:21 PM	
Chlore	obenzene	ND	5.0	μg/Kg	1	2/19/2022 10:21 PM	
Chlore	oethane	ND	5.0	μg/Kg	1	2/19/2022 10:21 PM	
Chlore	oform	ND	5.0	μg/Kg	1	2/19/2022 10:21 PM	
Chlore	omethane	ND	5.0	μg/Kg	1	2/19/2022 10:21 PM	
cis-1,2	2-Dichloroethene	ND	5.0	μg/Kg	1	2/19/2022 10:21 PM	

Qualifiers: B Analyte detected in the associated Method Blank

H Holding times for preparation or analysis exceeded

S Spike/Surrogate outside of limits due to matrix interference

DO Surrogate Diluted Out

- E Value above quantitation range
- ND Not Detected at the Reporting Limit

Results are wet unless otherwise specified



CALIFORNIA | P:562.219.7435 F:562.219.7436 11110 Artesia Blvd., Ste B, Cerritos, CA 90703 ELAP Cert 2921 'EPA ID CA01638

Print Date: 20-Apr-22

ASSET Laboratories

CLIENT: Geocon Consultants, Inc. Client Sample ID: B3-4.5

Lab Order: N049503 **Collection Date:** 2/16/2022 10:34:00 AM

Project: Yreka Carnegie Library, S1894-07-05A Matrix: SOLID

Lab ID: N049503-009

Analyses	Result	PQL Q	ual Units	DF	Date Analyzed
VOLATILE ORGANIC COMPOUN	DS BY GC/MS				
			EPA 8260B		
RunID: NV00922-MS5_220219A	QC Batch: P	22VS021	Prep	Date:	Analyst: DJ
cis-1,3-Dichloropropene	ND	5.0	μg/Kg	1	2/19/2022 10:21 PM
Dibromochloromethane	ND	5.0	μg/Kg	1	2/19/2022 10:21 PM
Dibromomethane	ND	5.0	μg/Kg	1	2/19/2022 10:21 PM
Dichlorodifluoromethane	ND	5.0	μg/Kg	1	2/19/2022 10:21 PM
Ethylbenzene	ND	5.0	μg/Kg	1	2/19/2022 10:21 PM
Freon-113	ND	5.0	μg/Kg	1	2/19/2022 10:21 PM
Hexachlorobutadiene	ND	5.0	μg/Kg	1	2/19/2022 10:21 PM
Isopropylbenzene	ND	5.0	μg/Kg	1	2/19/2022 10:21 PM
m,p-Xylene	ND	10	μg/Kg	1	2/19/2022 10:21 PM
Methylene chloride	ND	5.0	μg/Kg	1	2/19/2022 10:21 PM
MTBE	ND	5.0	μg/Kg	1	2/19/2022 10:21 PM
n-Butylbenzene	ND	5.0	μg/Kg	1	2/19/2022 10:21 PM
n-Propylbenzene	ND	5.0	μg/Kg	1	2/19/2022 10:21 PM
Naphthalene	ND	5.0	μg/Kg	1	2/19/2022 10:21 PM
o-Xylene	ND	5.0	μg/Kg	1	2/19/2022 10:21 PM
sec-Butylbenzene	ND	5.0	μg/Kg	1	2/19/2022 10:21 PM
Styrene	ND	5.0	μg/Kg	1	2/19/2022 10:21 PM
tert-Butylbenzene	ND	5.0	μg/Kg	1	2/19/2022 10:21 PM
Tetrachloroethene	ND	5.0	μg/Kg	1	2/19/2022 10:21 PM
Toluene	ND	5.0	μg/Kg	1	2/19/2022 10:21 PM
trans-1,2-Dichloroethene	ND	5.0	μg/Kg	1	2/19/2022 10:21 PM
Trichloroethene	ND	5.0	μg/Kg	1	2/19/2022 10:21 PM
Trichlorofluoromethane	ND	5.0	μg/Kg	1	2/19/2022 10:21 PM
Vinyl chloride	ND	5.0	μg/Kg	1	2/19/2022 10:21 PM
Surr: 1,2-Dichloroethane-d4	117	62-165	%REC	1	2/19/2022 10:21 PM
Surr: 4-Bromofluorobenzene	102	71-125	%REC	1	2/19/2022 10:21 PM
Surr: Dibromofluoromethane	121	74-143	%REC	1	2/19/2022 10:21 PM
Surr: Toluene-d8	107	80-120	%REC	1	2/19/2022 10:21 PM
DIESEL & MOTOR OIL RANGE	ORGANICS BY GO	C/FID			
E	PA 3550B		EPA 8015B		
RunID: NV00922-GC1_220217D	QC Batch: 91	1561	Prep	Date:	2/18/2022 Analyst: MCC
DRO	ND	10	mg/Kg	1	2/19/2022 03:29 AM
ORO	ND	10	mg/Kg	1	2/19/2022 03:29 AM
Surr: p-Terphenyl	94.3	46-158	%REC	1	2/19/2022 03:29 AM

Qualifiers: B Analyte detected in the associated Method Blank

H Holding times for preparation or analysis exceeded

S Spike/Surrogate outside of limits due to matrix interference

DO Surrogate Diluted Out

- E Value above quantitation range
- ND Not Detected at the Reporting Limit

 Results are wet unless otherwise specified

reference Results are wet unless otherwise spec



Print Date: 20-Apr-22

ASSET Laboratories

CLIENT: Geocon Consultants, Inc. Client Sample ID: B3-4.5

Lab Order: N049503 **Collection Date:** 2/16/2022 10:34:00 AM

Project: Yreka Carnegie Library, S1894-07-05A Matrix: SOLID

Lab ID: N049503-009

Analyse	es	Res	ult	PQL	Qual	Units		DF	Date	Analyzed
HYDRO	CARBON CHAIN IDENTI	FICATION								
		EPA 3550B			EP	A 8015	B(M)			
RunID:	NV00922-GC1_220217D	QC Batch:	91561				PrepDate:		2/18/2022	Analyst: MCC
T/R H	ydrocarbons: C9-C18		ND	10		mg/Kg		1	2/1	9/2022 03:29 AM
PCBS	BY GC/ECD									
		EPA 3546				EPA 80	82			
RunID:	NV00922-GC13_220222C	QC Batch:	91592				PrepDate:		2/22/2022	Analyst: HG
Aroclo	r 1016		ND	16		μg/Kg		1	2/2	23/2022 03:23 AM
Aroclo	r 1221		ND	33		μg/Kg		1	2/2	23/2022 03:23 AM
Aroclo	r 1232		ND	16		μg/Kg		1	2/2	23/2022 03:23 AM
Aroclo	r 1242		ND	16		μg/Kg		1	2/2	23/2022 03:23 AM
Aroclo	r 1248		ND	16		μg/Kg		1	2/2	23/2022 03:23 AM
Aroclo	r 1254		ND	16		μg/Kg		1	2/2	23/2022 03:23 AM
Aroclo	r 1260		ND	16		μg/Kg		1	2/2	23/2022 03:23 AM
Suri	r: Decachlorobiphenyl		86.5	30-120		%REC		1	2/2	23/2022 03:23 AM
Suri	r: Tetrachloro-m-xylene		82.4	26-120		%REC		1	2/2	23/2022 03:23 AM
GASOL	LINE RANGE ORGANICS	BY GC/FID								
					E	EPA 801	15B			
RunID:	NV00922-GC12_220218A	QC Batch:	Q22VS	3031			PrepDate:			Analyst: DJ
GRO			ND	1.0		mg/Kg		1	2/1	8/2022 06:50 PM
Suri	r: Chlorobenzene - d5		96.5	54-144		%REC		1	2/1	8/2022 06:50 PM
TOTAL	METALS BY ICP									
		EPA 3050B			E	PA 601	10B			
RunID:	NV00922-ICP2_220219E	QC Batch:	91551				PrepDate:		2/18/2022	Analyst: DJ
Cadmi	ium		ND	1.0		mg/Kg		1	2/1	9/2022 11:15 PM
Chrom	nium		130	1.0		mg/Kg		1	2/1	9/2022 11:15 PM
Lead			2.7	1.0		mg/Kg		1	2/1	9/2022 11:15 PM
Nickel			140	1.0		mg/Kg		1	2/1	9/2022 11:15 PM
Zinc			53	1.0		mg/Kg		1	2/1	9/2022 11:15 PM

Qualifiers: B Analyte detected in the associated Method Blank

H Holding times for preparation or analysis exceeded

S Spike/Surrogate outside of limits due to matrix interference

DO Surrogate Diluted Out

- E Value above quantitation range
- ND Not Detected at the Reporting Limit



Print Date: 20-Apr-22

ASSET Laboratories

CLIENT: Geocon Consultants, Inc. Client Sample ID: B3-6.0

Lab Order: N049503 **Collection Date:** 2/16/2022 10:38:00 AM

Project: Yreka Carnegie Library, S1894-07-05A Matrix: SOLID

Lab ID: N049503-010

Analyses	Result	PQL Qu	al Units	DF	Date Analyzed
VOLATILE ORGANIC COMPOUN	NDS BY GC/MS				
			EPA 8260B		
RunID: NV00922-MS5_220219A	QC Batch: P22	2VS021	Prep	Date:	Analyst: DJ
1,1,1,2-Tetrachloroethane	ND	5.0	μg/Kg	1	2/19/2022 10:47 PM
1,1,1-Trichloroethane	ND	5.0	μg/Kg	1	2/19/2022 10:47 PM
1,1,2,2-Tetrachloroethane	ND	5.0	μg/Kg	1	2/19/2022 10:47 PM
1,1,2-Trichloroethane	ND	5.0	μg/Kg	1	2/19/2022 10:47 PM
1,1-Dichloroethane	ND	5.0	μg/Kg	1	2/19/2022 10:47 PM
1,1-Dichloroethene	ND	5.0	μg/Kg	1	2/19/2022 10:47 PM
1,1-Dichloropropene	ND	5.0	μg/Kg	1	2/19/2022 10:47 PM
1,2,3-Trichlorobenzene	ND	5.0	μg/Kg	1	2/19/2022 10:47 PM
1,2,3-Trichloropropane	ND	5.0	μg/Kg	1	2/19/2022 10:47 PM
1,2,4-Trichlorobenzene	ND	5.0	μg/Kg	1	2/19/2022 10:47 PM
1,2,4-Trimethylbenzene	ND	5.0	μg/Kg	1	2/19/2022 10:47 PM
1,2-Dibromo-3-chloropropane	ND	10	μg/Kg	1	2/19/2022 10:47 PM
1,2-Dibromoethane	ND	5.0	μg/Kg	1	2/19/2022 10:47 PM
1,2-Dichlorobenzene	ND	5.0	μg/Kg	1	2/19/2022 10:47 PM
1,2-Dichloroethane	ND	5.0	μg/Kg	1	2/19/2022 10:47 PM
1,2-Dichloropropane	ND	5.0	μg/Kg	1	2/19/2022 10:47 PM
1,3,5-Trimethylbenzene	ND	5.0	μg/Kg	1	2/19/2022 10:47 PM
1,3-Dichlorobenzene	ND	5.0	μg/Kg	1	2/19/2022 10:47 PM
1,3-Dichloropropane	ND	5.0	μg/Kg	1	2/19/2022 10:47 PM
1,4-Dichlorobenzene	ND	5.0	μg/Kg	1	2/19/2022 10:47 PM
2,2-Dichloropropane	ND	5.0	μg/Kg	1	2/19/2022 10:47 PM
2-Butanone	ND	50	μg/Kg	1	2/19/2022 10:47 PM
2-Chlorotoluene	ND	5.0	μg/Kg	1	2/19/2022 10:47 PM
4-Chlorotoluene	ND	5.0	μg/Kg	1	2/19/2022 10:47 PM
4-Isopropyltoluene	ND	5.0	μg/Kg	1	2/19/2022 10:47 PM
Benzene	ND	5.0	μg/Kg	1	2/19/2022 10:47 PM
Bromobenzene	ND	5.0	μg/Kg	1	2/19/2022 10:47 PM
Bromodichloromethane	ND	5.0	μg/Kg	1	2/19/2022 10:47 PM
Bromoform	ND	5.0	μg/Kg	1	2/19/2022 10:47 PM
Bromomethane	ND	5.0	μg/Kg	1	2/19/2022 10:47 PM
Carbon tetrachloride	ND	5.0	μg/Kg	1	2/19/2022 10:47 PM
Chlorobenzene	ND	5.0	μg/Kg	1	2/19/2022 10:47 PM
Chloroethane	ND	5.0	μg/Kg	1	2/19/2022 10:47 PM
Chloroform	ND	5.0	μg/Kg	1	2/19/2022 10:47 PM
Chloromethane	ND	5.0	μg/Kg	1	2/19/2022 10:47 PM
cis-1,2-Dichloroethene	ND	5.0	μg/Kg	1	2/19/2022 10:47 PM

Qualifiers: B Analyte detected in the associated Method Blank

H Holding times for preparation or analysis exceeded

S Spike/Surrogate outside of limits due to matrix interference

DO Surrogate Diluted Out

- E Value above quantitation range
- ND Not Detected at the Reporting Limit



Print Date: 20-Apr-22

ASSET Laboratories

CLIENT: Geocon Consultants, Inc. Client Sample ID: B3-6.0

Lab Order: N049503 **Collection Date:** 2/16/2022 10:38:00 AM

Project: Yreka Carnegie Library, S1894-07-05A Matrix: SOLID

Lab ID: N049503-010

Analyse	es	Resu	lt	PQL (Qual	Units	DI	Date	Analyzed
VOLAT	ILE ORGANIC COMPOUN	IDS BY GC/M	s						
					EI	PA 826	60B		
RunID:	NV00922-MS5_220219A	QC Batch:	Р	22VS021			PrepDate:		Analyst: DJ
cis-1,3	3-Dichloropropene		ND	5.0		μg/Kg	1	2/	19/2022 10:47 PM
Dibron	nochloromethane		ND	5.0		μg/Kg	1	2/	19/2022 10:47 PM
Dibron	nomethane		ND	5.0		μg/Kg	1	2/	19/2022 10:47 PM
Dichlo	rodifluoromethane		ND	5.0		μg/Kg	1	2/	19/2022 10:47 PM
Ethylb	enzene		ND	5.0		μg/Kg	1	2/	19/2022 10:47 PM
Freon-	-113		ND	5.0		μg/Kg	1	2/	19/2022 10:47 PM
Hexac	hlorobutadiene		ND	5.0		μg/Kg	1	2/	19/2022 10:47 PM
Isopro	pylbenzene		ND	5.0		μg/Kg	1	2/	19/2022 10:47 PM
m,p-Xy	ylene		ND	10		μg/Kg	1	2/	19/2022 10:47 PM
Methyl	ene chloride		ND	5.0		μg/Kg	1	2/	19/2022 10:47 PM
MTBE			ND	5.0		μg/Kg	1	2/	19/2022 10:47 PM
n-Buty	lbenzene		ND	5.0		μg/Kg	1	2/	19/2022 10:47 PM
n-Prop	pylbenzene		ND	5.0		μg/Kg	1	2/	19/2022 10:47 PM
Naphtl	halene		ND	5.0		μg/Kg	1	2/	19/2022 10:47 PM
o-Xyle	ne		ND	5.0		μg/Kg	1	2/	19/2022 10:47 PM
sec-Bu	utylbenzene		ND	5.0		μg/Kg	1	2/	19/2022 10:47 PM
Styren	e		ND	5.0		μg/Kg	1	2/	19/2022 10:47 PM
tert-Bu	ıtylbenzene		ND	5.0		μg/Kg	1	2/	19/2022 10:47 PM
Tetrac	hloroethene		ND	5.0		μg/Kg	1	2/	19/2022 10:47 PM
Toluer	ne		ND	5.0		μg/Kg	1	2/	19/2022 10:47 PM
trans-1	1,2-Dichloroethene		ND	5.0		μg/Kg	1	2/	19/2022 10:47 PM
Trichlo	proethene		ND	5.0		μg/Kg	1	2/	19/2022 10:47 PM
Trichlo	orofluorometh ane		ND	5.0		μg/Kg	1	2/	19/2022 10:47 PM
Vinyl o	chloride		ND	5.0		μg/Kg	1	2/	19/2022 10:47 PM
Suri	r: 1,2-Dichloroethane-d4	1	114	62-165		%REC	1	2/	19/2022 10:47 PM
Suri	r: 4-Bromofluorobenzene	1	102	71-125		%REC	1	2/	19/2022 10:47 PM
Suri	r: Dibromofluoromethane	1	120	74-143		%REC	1	2/	19/2022 10:47 PM
Surr	r: Toluene-d8	1	110	80-120		%REC	1	2/	19/2022 10:47 PM
DIESEL	& MOTOR OIL RANGE	ORGANICS B	ΥG	C/FID					
		EPA 3550B			EI	PA 801	5B		
RunID:	NV00922-GC1_220217D	QC Batch:	9	1561			PrepDate:	2/18/2022	Analyst: MCC
DRO			ND	9.9		mg/Kg	1	2/	19/2022 03:59 AM
ORO			ND	9.9		mg/Kg	1		19/2022 03:59 AM
Suri	r: p-Terphenyl	8	4.3	46-158		%REC	1		19/2022 03:59 AM

Qualifiers: B Analyte detected in the associated Method Blank

H Holding times for preparation or analysis exceeded

S Spike/Surrogate outside of limits due to matrix interference

E Value above quantitation range

ND Not Detected at the Reporting Limit

Results are wet unless otherwise specified

DO Surrogate Diluted Out



CALIFORNIA | P:562.219.7435 F:562.219.7436 11110 Artesia Blvd., Ste B, Cerritos, CA 90703 ELAP Cert 2921 EPA ID CA01638

Print Date: 20-Apr-22

ASSET Laboratories

CLIENT: Geocon Consultants, Inc. Client Sample ID: B3-6.0

Lab Order: N049503 **Collection Date:** 2/16/2022 10:38:00 AM

Project: Yreka Carnegie Library, S1894-07-05A Matrix: SOLID

Lab ID: N049503-010

Analyse	s	Res	ult	PQL	Qual	Units		DF	Date	Analyzed
HYDRO	CARBON CHAIN IDENT	IFICATION EPA 3550B			E 0	PA 8015	D/M)			
		EFA 3330B				A 0013	D(IVI)			
RunID:	NV00922-GC1_220217D	QC Batch:	91561				PrepDate:		2/18/2022	Analyst: MCC
T/R Hy	ydrocarbons: C9-C18		ND	9.9		mg/Kg		1	2/1	9/2022 03:59 AM
PCBS E	BY GC/ECD									
		EPA 3546				EPA 80	82			
RunID:	NV00922-GC13_220222C	QC Batch:	91592				PrepDate:		2/22/2022	Analyst: HG
Aroclo	r 1016		ND	16		μg/Kg		1	2/2	3/2022 03:45 AM
Aroclo	r 1221		ND	33		μg/Kg		1	2/2	3/2022 03:45 AM
Aroclo	r 1232		ND	16		μg/Kg		1	2/2	3/2022 03:45 AM
Aroclo	r 1242		ND	16		μg/Kg		1	2/2	3/2022 03:45 AM
Aroclo	r 1248		ND	16		μg/Kg		1	2/2	3/2022 03:45 AM
Aroclo	r 1254		ND	16		μg/Kg		1	2/2	3/2022 03:45 AM
Aroclo	r 1260		ND	16		μg/Kg		1	2/2	3/2022 03:45 AM
Surr	: Decachlorobiphenyl		83.7	30-120		%REC		1	2/2	3/2022 03:45 AM
Surr	: Tetrachloro-m-xylene		76.5	26-120		%REC		1	2/2	3/2022 03:45 AM
GASOL	INE RANGE ORGANICS	BY GC/FID								
					ı	EPA 801	15B			
RunID:	NV00922-GC12_220218A	QC Batch:	Q22VS	8031			PrepDate:			Analyst: DJ
GRO			ND	1.0		mg/Kg		1	2/1	8/2022 07:22 PM
Surr	: Chlorobenzene - d5		89.4	54-144		%REC		1	2/1	8/2022 07:22 PM
TOTAL	METALS BY ICP									
		EPA 3050B			ı	EPA 601	10B			
RunID:	NV00922-ICP2_220219E	QC Batch:	91551				PrepDate:		2/18/2022	Analyst: DJ
Cadmi	um		ND	1.0		mg/Kg		1	2/1	9/2022 11:22 PM
Chrom	iium		140	1.0		mg/Kg		1	2/1	9/2022 11:22 PM
Lead			1.8	1.0		mg/Kg		1	2/1	9/2022 11:22 PM
Nickel			180	1.0		mg/Kg		1	2/1	9/2022 11:22 PM
Zinc			71	1.0		mg/Kg		1	2/1	9/2022 11:22 PM

Qualifiers: B Analyte detected in the associated Method Blank

H Holding times for preparation or analysis exceeded

S Spike/Surrogate outside of limits due to matrix interference

DO Surrogate Diluted Out

E Value above quantitation range

ND Not Detected at the Reporting Limit



Print Date: 20-Apr-22

ASSET Laboratories

CLIENT: Geocon Consultants, Inc. Client Sample ID: B3-22.5

Lab Order: N049503 **Collection Date:** 2/16/2022 10:48:00 AM

Project: Yreka Carnegie Library, S1894-07-05A Matrix: SOLID

Lab ID: N049503-012

Analyses	Result	PQL Qu	al Units	DF	Date Analyzed
VOLATILE ORGANIC COMPO	UNDS BY GC/MS				
			EPA 8260B		
RunID: NV00922-MS5_220219A	QC Batch: P2	2VS021	Prep	Date:	Analyst: DJ
1,1,1,2-Tetrachloroethane	ND	5.0	μg/Kg	1	2/19/2022 11:41 PM
1,1,1-Trichloroethane	ND	5.0	μg/Kg	1	2/19/2022 11:41 PM
1,1,2,2-Tetrachloroethane	ND	5.0	μg/Kg	1	2/19/2022 11:41 PM
1,1,2-Trichloroethane	ND	5.0	μg/Kg	1	2/19/2022 11:41 PM
1,1-Dichloroethane	ND	5.0	μg/Kg	1	2/19/2022 11:41 PM
1,1-Dichloroethene	ND	5.0	μg/Kg	1	2/19/2022 11:41 PM
1,1-Dichloropropene	ND	5.0	μg/Kg	1	2/19/2022 11:41 PM
1,2,3-Trichlorobenzene	ND	5.0	μg/Kg	1	2/19/2022 11:41 PM
1,2,3-Trichloropropane	ND	5.0	μg/Kg	1	2/19/2022 11:41 PM
1,2,4-Trichlorobenzene	ND	5.0	μg/Kg	1	2/19/2022 11:41 PM
1,2,4-Trimethylbenzene	ND	5.0	μg/Kg	1	2/19/2022 11:41 PM
1,2-Dibromo-3-chloropropane	ND	10	μg/Kg	1	2/19/2022 11:41 PM
1,2-Dibromoethane	ND	5.0	μg/Kg	1	2/19/2022 11:41 PM
1,2-Dichlorobenzene	ND	5.0	μg/Kg	1	2/19/2022 11:41 PM
1,2-Dichloroethane	ND	5.0	μg/Kg	1	2/19/2022 11:41 PM
1,2-Dichloropropane	ND	5.0	μg/Kg	1	2/19/2022 11:41 PM
1,3,5-Trimethylbenzene	ND	5.0	μg/Kg	1	2/19/2022 11:41 PM
1,3-Dichlorobenzene	ND	5.0	μg/Kg	1	2/19/2022 11:41 PM
1,3-Dichloropropane	ND	5.0	μg/Kg	1	2/19/2022 11:41 PM
1,4-Dichlorobenzene	ND	5.0	μg/Kg	1	2/19/2022 11:41 PM
2,2-Dichloropropane	ND	5.0	μg/Kg	1	2/19/2022 11:41 PM
2-Butanone	ND	50	μg/Kg	1	2/19/2022 11:41 PM
2-Chlorotoluene	ND	5.0	μg/Kg	1	2/19/2022 11:41 PM
4-Chlorotoluene	ND	5.0	μg/Kg	1	2/19/2022 11:41 PM
4-Isopropyltoluene	ND	5.0	μg/Kg	1	2/19/2022 11:41 PM
Benzene	ND	5.0	μg/Kg	1	2/19/2022 11:41 PM
Bromobenzene	ND	5.0	μg/Kg	1	2/19/2022 11:41 PM
Bromodichloromethane	ND	5.0	μg/Kg	1	2/19/2022 11:41 PM
Bromoform	ND	5.0	μg/Kg	1	2/19/2022 11:41 PM
Bromomethane	ND	5.0	μg/Kg	1	2/19/2022 11:41 PM
Carbon tetrachloride	ND	5.0	μg/Kg	1	2/19/2022 11:41 PM
Chlorobenzene	ND	5.0	μg/Kg	1	2/19/2022 11:41 PM
Chloroethane	ND	5.0	μg/Kg	1	2/19/2022 11:41 PM
Chloroform	ND	5.0	μg/Kg	1	2/19/2022 11:41 PM
Chloromethane	ND	5.0	μg/Kg	1	2/19/2022 11:41 PM
cis-1,2-Dichloroethene	ND	5.0	μg/Kg	1	2/19/2022 11:41 PM

Qualifiers: B Analyte detected in the associated Method Blank

H Holding times for preparation or analysis exceeded

S Spike/Surrogate outside of limits due to matrix interference

DO Surrogate Diluted Out

- E Value above quantitation range
- ND Not Detected at the Reporting Limit

Results are wet unless otherwise specified



CALIFORNIA | P:562.219.7435 F:562.219.7436 11110 Artesia Blvd., Ste B, Cerritos, CA 90703 ELAP Cert 2921 EPA ID CA01638

Print Date: 20-Apr-22

ASSET Laboratories

CLIENT: Geocon Consultants, Inc. Client Sample ID: B3-22.5

Lab Order: N049503 **Collection Date:** 2/16/2022 10:48:00 AM

Project: Yreka Carnegie Library, S1894-07-05A Matrix: SOLID

Lab ID: N049503-012

Analyses	Result	PQL Qu	al Units	DF	Date Analyzed
VOLATILE ORGANIC COMPOUN	DS BY GC/MS				
			EPA 8260B		
RunID: NV00922-MS5_220219A	QC Batch: P22	2VS021	Prep	Date:	Analyst: DJ
cis-1,3-Dichloropropene	ND	5.0	μg/Kg	1	2/19/2022 11:41 PM
Dibromochloromethane	ND	5.0	μg/Kg	1	2/19/2022 11:41 PM
Dibromomethane	ND	5.0	μg/Kg	1	2/19/2022 11:41 PM
Dichlorodifluoromethane	ND	5.0	μg/Kg	1	2/19/2022 11:41 PM
Ethylbenzene	ND	5.0	μg/Kg	1	2/19/2022 11:41 PM
Freon-113	ND	5.0	μg/Kg	1	2/19/2022 11:41 PM
Hexachlorobutadiene	ND	5.0	μg/Kg	1	2/19/2022 11:41 PM
Isopropylbenzene	ND	5.0	μg/Kg	1	2/19/2022 11:41 PM
m,p-Xylene	ND	10	μg/Kg	1	2/19/2022 11:41 PM
Methylene chloride	ND	5.0	μg/Kg	1	2/19/2022 11:41 PM
MTBE	ND	5.0	μg/Kg	1	2/19/2022 11:41 PM
n-Butylbenzene	ND	5.0	μg/Kg	1	2/19/2022 11:41 PM
n-Propylbenzene	ND	5.0	μg/Kg	1	2/19/2022 11:41 PM
Naphthalene	ND	5.0	μg/Kg	1	2/19/2022 11:41 PM
o-Xylene	ND	5.0	μg/Kg	1	2/19/2022 11:41 PM
sec-Butylbenzene	ND	5.0	μg/Kg	1	2/19/2022 11:41 PM
Styrene	ND	5.0	μg/Kg	1	2/19/2022 11:41 PM
tert-Butylbenzene	ND	5.0	μg/Kg	1	2/19/2022 11:41 PM
Tetrachloroethene	ND	5.0	μg/Kg	1	2/19/2022 11:41 PM
Toluene	ND	5.0	μg/Kg	1	2/19/2022 11:41 PM
trans-1,2-Dichloroethene	ND	5.0	μg/Kg	1	2/19/2022 11:41 PM
Trichloroethene	ND	5.0	μg/Kg	1	2/19/2022 11:41 PM
Trichlorofluoromethane	ND	5.0	μg/Kg	1	2/19/2022 11:41 PM
Vinyl chloride	ND	5.0	μg/Kg	1	2/19/2022 11:41 PM
Surr: 1,2-Dichloroethane-d4	113	62-165	%REC	1	2/19/2022 11:41 PM
Surr: 4-Bromofluorobenzene	97.8	71-125	%REC	1	2/19/2022 11:41 PM
Surr: Dibromofluoromethane	119	74-143	%REC	1	2/19/2022 11:41 PM
Surr: Toluene-d8	108	80-120	%REC	1	2/19/2022 11:41 PM
DIESEL & MOTOR OIL RANGE	ORGANICS BY GC	/FID			
ı	PA 3550B		EPA 8015B		
RunID: NV00922-GC1_220217D	QC Batch: 915	561	Prep	Date:	2/18/2022 Analyst: MCC
DRO	ND	9.9	mg/Kg	1	2/19/2022 04:28 AM
ORO	ND	9.9	mg/Kg	1	2/19/2022 04:28 AM
Surr: p-Terphenyl	95.0	46-158	%REC	1	2/19/2022 04:28 AM

Qualifiers: B Analyte detected in the associated Method Blank

H Holding times for preparation or analysis exceeded

S Spike/Surrogate outside of limits due to matrix interference

DO Surrogate Diluted Out

- E Value above quantitation range
- ND Not Detected at the Reporting Limit



Print Date: 20-Apr-22

ASSET Laboratories

CLIENT: Geocon Consultants, Inc. Client Sample ID: B3-22.5

Lab Order: N049503 **Collection Date:** 2/16/2022 10:48:00 AM

Project: Yreka Carnegie Library, S1894-07-05A Matrix: SOLID

Lab ID: N049503-012

Analyse	s	Res	ult	PQL	Qual	Units		DF	Date Analyzed
HYDRO	CARBON CHAIN IDENT	IFICATION EPA 3550B			EF	PA 8015	B(M)		
RunID:	NV00922-GC1 220217D	QC Batch:	91561				PrepDate:		2/18/2022 Analyst: MCC
	ydrocarbons: C9-C18		ND	9.9		mg/Kg		1	2/19/2022 04:28 AM
	BY GC/ECD		ND	3.3		mg/kg		'	2/19/2022 04.20 AW
T CD3 I	31 GG/LGD	EPA 3546				EPA 80	82		
RunID:	NV00922-GC13_220222C	QC Batch:	91592				PrepDate:		2/22/2022 Analyst: HG
Aroclo	r 1016		ND	16		μg/Kg		1	2/23/2022 04:08 AM
Aroclo	r 1221		ND	33		μg/Kg		1	2/23/2022 04:08 AM
Aroclo	r 1232		ND	16		μg/Kg		1	2/23/2022 04:08 AM
Aroclo	r 1242		ND	16		μg/Kg		1	2/23/2022 04:08 AM
Aroclo	r 1248		ND	16		μg/Kg		1	2/23/2022 04:08 AM
Aroclo	r 1254		ND	16		μg/Kg		1	2/23/2022 04:08 AM
Aroclo	r 1260		ND	16		μg/Kg		1	2/23/2022 04:08 AM
Surr	: Decachlorobiphenyl		86.6	30-120		%REC		1	2/23/2022 04:08 AM
Surr	: Tetrachloro-m-xylene		84.3	26-120		%REC		1	2/23/2022 04:08 AM
GASOL	INE RANGE ORGANICS	BY GC/FID							
					E	EPA 801	15B		
RunID:	NV00922-GC12_220218A	QC Batch:	Q22VS	8031			PrepDate:		Analyst: DJ
GRO			ND	1.0		mg/Kg		1	2/18/2022 08:26 PM
Surr	: Chlorobenzene - d5		93.6	54-144		%REC		1	2/18/2022 08:26 PM
TOTAL	METALS BY ICP								
		EPA 3050B				EPA 601	10B		
RunID:	NV00922-ICP2_220219E	QC Batch:	91551				PrepDate:		2/18/2022 Analyst: DJ
Cadmi	um		ND	1.0		mg/Kg		1	2/19/2022 11:28 PM
Chrom	iium		220	1.0		mg/Kg		1	2/19/2022 11:28 PM
Lead			ND	1.0		mg/Kg		1	2/19/2022 11:28 PM
Nickel			440	1.0		mg/Kg		1	2/19/2022 11:28 PM
Zinc			43	1.0		mg/Kg		1	2/19/2022 11:28 PM

Qualifiers: B Analyte detected in the associated Method Blank

H Holding times for preparation or analysis exceeded

S Spike/Surrogate outside of limits due to matrix interference

DO Surrogate Diluted Out

E Value above quantitation range

ND Not Detected at the Reporting Limit

Results are wet unless otherwise specified



CALIFORNIA | P:562.219.7435 F:562.219.7436 11110 Artesia Blvd., Ste B, Cerritos, CA 90703 ELAP Cert 2921 EPA ID CA01638

ASSET Laboratories

Date: 20-Apr-22

CLIENT: Geocon Consultants, Inc.

ANALYTICAL QC SUMMARY REPORT

Work Order: N049503

Project: Yreka Carnegie Library, S1894-07-05A TestCode: 6010_S

Sample ID: MB1-91551	SampType: MBLK	TestCode: 6010_S	Units: mg/Kg		Prep Date: 2/18/2022	RunNo: 160348
Client ID: PBS	Batch ID: 91551	TestNo: EPA 6010B	EPA 3050B	А	Analysis Date: 2/19/2022	SeqNo: 4539619
	2000			,		224
Analyte	Result	PQL SPK value	SPK Ref Val	%REC	LowLimit HighLimit RPD Ref Val	%RPD RPDLimit Qual
Cadmium	ND	1.0				
Chromium	ND	1.0				
Lead	ND	1.0				
Nickel	ND	1.0				
Zinc	ND	1.0				
Sample ID: MB2-91551	SampType: MBLK	TestCode: 6010_S	Units: mg/Kg		Prep Date: 2/18/2022	RunNo: 160348
Client ID: PBS	Batch ID: 91551	TestNo: EPA 6010B	EPA 3050B	А	Analysis Date: 2/19/2022	SeqNo: 4539620
Analyte	Result	PQL SPK value	SPK Ref Val	%REC	LowLimit HighLimit RPD Ref Val	%RPD RPDLimit Qual
Cadmium	ND	1.0				
Chromium	ND	1.0				
Lead	ND	1.0				
Nickel	ND	1.0				
Zinc	ND	1.0				
Sample ID: LCS-91551	SampType: LCS	TestCode: 6010_S	Units: mg/Kg		Prep Date: 2/18/2022	RunNo: 160348
Client ID: LCSS	Batch ID: 91551	TestNo: EPA 6010B	EPA 3050B	А	Analysis Date: 2/19/2022	SeqNo: 4539621
Analyte	Result	PQL SPK value	SPK Ref Val	%REC	LowLimit HighLimit RPD Ref Val	%RPD RPDLimit Qual
Cadmium	27.134	1.0 25.00	0	109	80 120	
Chromium	25.521	1.0 25.00	0	102	80 120	
Lead	25.033	1.0 25.00	0	100	80 120	
Nickel	25.632	1.0 25.00	0	103	80 120	
Zinc	26.728	1.0 25.00	0	107	80 120	

Qualifiers:

- B Analyte detected in the associated Method Blank
- ND Not Detected at the Reporting Limit
- DO Surrogate Diluted Out

- E Value above quantitation range
- R RPD outside accepted recovery limits
 Calculations are based on raw values

- H Holding times for preparation or analysis exceeded
- S Spike/Surrogate outside of limits due to matrix interference



CALIFORNIA | P:562.219.7435 F:562.219.7436 11110 Artesia Blvd., Ste B, Cerritos, CA 90703 ELAP Cert 2921 "EPA ID CA01638

CLIENT: Geocon Consultants, Inc. N049503

Work Order:

Yreka Carnegie Library, S1894-07-05A Project:

ANALYTICAL QC SUMMARY REPORT

TestCode: 6010_S

H Holding times for preparation or analysis exceeded

Spike/Surrogate outside of limits due to matrix interference

Sample ID: N049503-001A-DUP	SampType: DUP	TestCode	e: 6010_S	Units: mg/Kg		Prep Dat	te: 2/18/20	22	RunNo: 160	348	
Client ID: ZZZZZZ	Batch ID: 91551	TestNo	o: EPA 6010 E	B EPA 3050B		Analysis Da	te: 2/19/20	22	SeqNo: 453	39626	
Analyte	Result	PQL	SPK value	SPK Ref Val	%REC	LowLimit	HighLimit	RPD Ref Val	%RPD	RPDLimit	Qual
Cadmium	0.561	1.0						0.5021	0	20	
Chromium	141.145	1.0						128.8	9.15	20	
Lead	2.909	1.0						2.464	16.6	20	
Nickel	155.529	1.0						130.5	17.5	20	
Zinc	58.887	1.0						53.63	9.34	20	
Sample ID: N049503-001A-MS	SampType: MS	TestCode	e: 6010_S	Units: mg/Kg		Prep Dat	te: 2/18/20	22	RunNo: 160)348	
Client ID: ZZZZZZ	Batch ID: 91551	TestNo	o: EPA 6010E	B EPA 3050B		Analysis Da	te: 2/19/20	22	SeqNo: 453	39628	
Analyte	Result	PQL	SPK value	SPK Ref Val	%REC	LowLimit	HighLimit	RPD Ref Val	%RPD	RPDLimit	Qual
Cadmium	42.690	1.0	24.99	0.5021	169	75	125				S
Chromium	182.076	1.0	24.99	128.8	213	75	125				S
Lead	43.742	1.0	24.99	2.464	165	75	125				S
Nickel	178.987	1.0	24.99	130.5	194	75	125				S
Zinc	96.565	1.0	24.99	53.63	172	75	125				S
Sample ID: N049503-001A-MSD	SampType: MSD	TestCode	e: 6010_S	Units: mg/Kg		Prep Dat	te: 2/18/20	22	RunNo: 160)348	
Client ID: ZZZZZZ	Batch ID: 91551	TestNo	o: EPA 6010E	B EPA 3050B		Analysis Da	te: 2/19/20	22	SeqNo: 453	39629	
Analyte	Result	PQL	SPK value	SPK Ref Val	%REC	LowLimit	HighLimit	RPD Ref Val	%RPD	RPDLimit	Qual
Cadmium	42.557	1.0	25.00	0.5021	168	75	125	42.69	0.314	20	S
Chromium	182.072	1.0	25.00	128.8	213	75	125	182.1	0.00196	20	S
Lead	43.471	1.0	25.00	2.464	164	75	125	43.74	0.620	20	S
Nickel	177.496	1.0	25.00	130.5	188	75	125	179.0	0.836	20	S
Zinc	95.013	1.0	25.00	53.63	166	75	125	96.57	1.62	20	S

Qualifiers:

- B Analyte detected in the associated Method Blank
- ND Not Detected at the Reporting Limit
- DO Surrogate Diluted Out

- Value above quantitation range
- RPD outside accepted recovery limits

Calculations are based on raw values

NEVADA | P:702.307.2659 F:702.307.2691

3151 W. Post Rd., Las Vegas, NV 89118 ELAP Cert 2676 | NV Cert NV00922 ORELAP/NELAP Cert 4046

CALIFORNIA | P:562.219.7435 F:562.219.7436

11110 Artesia Blvd., Ste B, Cerritos, CA 90703

CLIENT: Geocon Consultants, Inc. N049503

Work Order:

Yreka Carnegie Library, S1894-07-05A Project:

ANALYTICAL QC SUMMARY REPORT

TestCode: 6010_S

Sample ID: N049503-012A-DUP Client ID: ZZZZZZ	SampType: DUP Batch ID: 91551		le: 6010_S lo: EPA 6010E	Units: mg/Kg EPA 3050B		Prep Da	te: 2/18/20 te: 2/19/20		RunNo: 160 SeqNo: 453		
Analyte	Result	PQL	SPK value	SPK Ref Val	%REC	LowLimit	HighLimit	RPD Ref Val	%RPD	RPDLimit	Qual
Cadmium	0.682	1.0						0.6113	0	20	
Chromium	227.065	1.0						219.3	3.47	20	
Lead	ND	1.0						0.4200	0	20	
Nickel	496.161	1.0						444.3	11.0	20	
Zinc	43.005	1.0						43.20	0.457	20	
	SampType: MS		le: 6010_S	Units: mg/Kg		Prep Da	te: 2/18/20		RunNo: 160	0348	
Sample ID: N049503-012A-MS Client ID: ZZZZZZ	SampType: MS Batch ID: 91551	TestCod	le: 6010_S lo: EPA 6010E			Prep Da)22	RunNo: 160 SeqNo: 45 3		
Sample ID: N049503-012A-MS		TestCod		B EPA 3050B	%REC	•	te: 2/19/2 0)22			Qual
Sample ID: N049503-012A-MS Client ID: ZZZZZZ	Batch ID: 91551	TestCod TestN	lo: EPA 6010E	B EPA 3050B	%REC	Analysis Da	te: 2/19/2 0	22	SeqNo: 453	39645	Qual S
Sample ID: N049503-012A-MS Client ID: ZZZZZZ Analyte	Batch ID: 91551 Result	TestCod TestN PQL	lo: EPA 6010E SPK value	SPK Ref Val		Analysis Da	te: 2/19/20 HighLimit	22	SeqNo: 453	39645	
Sample ID: N049503-012A-MS Client ID: ZZZZZZ Analyte Cadmium	Batch ID: 91551 Result 42.114	TestCod TestN PQL 1.0	SPK value 24.95	SPK Ref Val 0.6113	166	Analysis Da LowLimit 75	te: 2/19/20 HighLimit	22	SeqNo: 453	39645	S
Sample ID: N049503-012A-MS Client ID: ZZZZZZ Analyte Cadmium Chromium	Batch ID: 91551 Result 42.114 281.236	TestCod TestN PQL 1.0 1.0	o: EPA 6010E SPK value 24.95 24.95	SPK Ref Val 0.6113 219.3	166 248	Analysis Da LowLimit 75 75	HighLimit 125 125	22	SeqNo: 453	39645	S S

Qualifiers:

B Analyte detected in the associated Method Blank

ND Not Detected at the Reporting Limit

DO Surrogate Diluted Out

- RPD outside accepted recovery limits

Calculations are based on raw values

CALIFORNIA | P:562.219.7435 F:562.219.7436

- NEVADA | P:702.307.2659 F:702.307.2691 3151 W. Post Rd., Las Vegas, NV 89118 ELAP Cert 2676 | NV Cert NV00922 ORELAP/NELAP Cert 4046
- Value above quantitation range

Spike/Surrogate outside of limits due to matrix interference

H Holding times for preparation or analysis exceeded



CLIENT: Geocon Consultants, Inc.

Work Order:

N049503

Yreka Carnegie Library, S1894-07-05A Project:

ANALYTICAL QC SUMMARY REPORT

TestCode: 8015_S_DM H

H Holding times for preparation or analysis exceeded

Spike/Surrogate outside of limits due to matrix interference

Sample ID: MB-91561	SampType: MBLK	TestCode: 8015_S_DM H Units: mg/Kg	Prep Date: 2/18/2022	RunNo: 160341
Client ID: PBS	Batch ID: 91561	TestNo: EPA 8015B EPA 3550B	Analysis Date: 2/18/2022	SeqNo: 4538743
Analyte	Result	PQL SPK value SPK Ref Val	%REC LowLimit HighLimit RPD Ref Val	%RPD RPDLimit Qual
DRO	6.709	10		
ORO	6.872	10		
Surr: p-Terphenyl	73.646	80.00	92.1 46 158	
Sample ID: MB2-91561	SampType: MBLK	TestCode: 8015_S_DM H Units: mg/Kg	Prep Date: 2/18/2022	RunNo: 160341
Client ID: PBS	Batch ID: 91561	TestNo: EPA 8015B EPA 3550B	Analysis Date: 2/18/2022	SeqNo: 4538744
Analyte	Result	PQL SPK value SPK Ref Val	%REC LowLimit HighLimit RPD Ref Val	%RPD RPDLimit Qual
DRO	8.711	10		
ORO	9.376	10		
Surr: p-Terphenyl	64.885	80.00	81.1 46 158	
Sample ID: LCS-91561	SampType: LCS	TestCode: 8015_S_DM H Units: mg/Kg	Prep Date: 2/18/2022	RunNo: 160341
Client ID: LCSS	Batch ID: 91561	TestNo: EPA 8015B EPA 3550B	Analysis Date: 2/18/2022	SeqNo: 4538745
Analyte	Result	PQL SPK value SPK Ref Val	%REC LowLimit HighLimit RPD Ref Val	%RPD RPDLimit Qual
DRO	942.774	10 1000 0	94.3 70 130	
Surr: p-Terphenyl	79.024	80.00	98.8 46 158	
Sample ID: N049503-001A-MS	SampType: MS	TestCode: 8015_S_DM H Units: mg/Kg	Prep Date: 2/18/2022	RunNo: 160341
Client ID: ZZZZZZ	Batch ID: 91561	TestNo: EPA 8015B EPA 3550B	Analysis Date: 2/18/2022	SeqNo: 4538747
Analyte	Result	PQL SPK value SPK Ref Val	%REC LowLimit HighLimit RPD Ref Val	%RPD RPDLimit Qual
DRO	900.957	9.9 994.0 6.882	89.9 42 157	
Surr: p-Terphenyl	54.553	79.52	68.6 46 158	

Qualifiers:

- B Analyte detected in the associated Method Blank
- ND Not Detected at the Reporting Limit
- DO Surrogate Diluted Out

ASSET LABORATORIES

- RPD outside accepted recovery limits

Calculations are based on raw values

NEVADA | P:702.307.2659 F:702.307.2691 3151 W. Post Rd., Las Vegas, NV 89118 ELAP Cert 2676 | NV Cert NV00922 ORELAP/NELAP Cert 4046

- Value above quantitation range

11110 Artesia Blvd., Ste B, Cerritos, CA 90703 ELAP Cert 2921 EPA ID CA01638

CALIFORNIA | P:562.219.7435 F:562.219.7436

CLIENT: Geocon Consultants, Inc.

Work Order: N049503

Project: Yreka Carnegie Library, S1894-07-05A

ANALYTICAL QC SUMMARY REPORT

TestCode: 8015_S_DM H

Sample ID: N049503-001A-MSD	SampType: MSD	TestCode: 8015_S_DM H Units: mg/Kg	Prep Date: 2/18/2022	RunNo: 160341
Client ID: ZZZZZZ	Batch ID: 91561	TestNo: EPA 8015B EPA 3550B	Analysis Date: 2/18/2022	SeqNo: 4538748
Analyte	Result	PQL SPK value SPK Ref Val	%REC LowLimit HighLimit RPD Ref Val	%RPD RPDLimit Qual
DRO	943.403	10 1000 6.882	93.7 42 157 901.0	4.60 20
Surr: p-Terphenyl	70.791	80.00	88.5 46 158	0
Sample ID: N049503-003A-MS	SampType: MS	TestCode: 8015_S_DM H Units: mg/Kg	Prep Date: 2/18/2022	RunNo: 160341
Client ID: ZZZZZZ	Batch ID: 91561	TestNo: EPA 8015B EPA 3550B	Analysis Date: 2/18/2022	SeqNo: 4538750
Analyte	Result	PQL SPK value SPK Ref Val	%REC LowLimit HighLimit RPD Ref Val	%RPD RPDLimit Qual
DRO	884.173	10 995.0 7.363	88.1 42 157	
Surr: p-Terphenyl	75.517	79.60	94.9 46 158	
Sample ID: N049503-002A-DUP	SampType: DUP	TestCode: 8015_S_DM H Units: mg/Kg	Prep Date: 2/18/2022	RunNo: 160341
Client ID: ZZZZZZ	Batch ID: 91561	TestNo: EPA 8015B EPA 3550B	Analysis Date: 2/19/2022	SeqNo: 4538791
Analyte	Result	PQL SPK value SPK Ref Val	%REC LowLimit HighLimit RPD Ref Val	%RPD RPDLimit Qual
DRO	7.181	10	7.684	0 20
ORO	7.939	10	8.166	0 20
Surr: p-Terphenyl	74.435	80.81	92.1 46 158	0
Sample ID: N049503-004A-DUP	SampType: DUP	TestCode: 8015_S_DM H Units: mg/Kg	Prep Date: 2/18/2022	RunNo: 160341
Client ID: ZZZZZZ	Batch ID: 91561	TestNo: EPA 8015B EPA 3550B	Analysis Date: 2/19/2022	SeqNo: 4538793
Analyte	Result	PQL SPK value SPK Ref Val	%REC LowLimit HighLimit RPD Ref Val	%RPD RPDLimit Qual
•	7.475	10	8.191	0 20
DRO	7.475			
DRO ORO	7.955	10	7.797	0 20

Qualifiers:

- B Analyte detected in the associated Method Blank
- ND Not Detected at the Reporting Limit
- DO Surrogate Diluted Out

- E Value above quantitation range
- R RPD outside accepted recovery limits
 Calculations are based on raw values

- H Holding times for preparation or analysis exceeded
- S Spike/Surrogate outside of limits due to matrix interference



CALIFORNIA | P:562.219.7435 F:562.219.7436 11110 Artesia Blvd., Ste B, Cerritos, CA 90703 ELAP Cert 2921 "EPA ID CA01638

Work Order:

N049503

Project: Yreka Carnegie Library, S1894-07-05A

ANALYTICAL QC SUMMARY REPORT

TestCode: 8015_S_DM H

Sample ID: MB-91583	SampType: MBLK	TestCode: 8015_S_DM H Units: mg/Kg	Prep Date: 2/21/2022	RunNo: 160368
Client ID: PBS	Batch ID: 91583	TestNo: EPA 8015B EPA 3550B	Analysis Date: 2/21/2022	SeqNo: 4540660
Analyte	Result	PQL SPK value SPK Ref Val	%REC LowLimit HighLimit RPD Ref Val	%RPD RPDLimit Qual
DRO	6.642	10		
ORO	5.593	10		
Surr: p-Terphenyl	69.189	80.00	86.5 46 158	
Sample ID: MB2-91583	SampType: MBLK	TestCode: 8015_S_DM H Units: mg/Kg	Prep Date: 2/21/2022	RunNo: 160368
Client ID: PBS	Batch ID: 91583	TestNo: EPA 8015B EPA 3550B	Analysis Date: 2/21/2022	SeqNo: 4540661
Analyte	Result	PQL SPK value SPK Ref Val	%REC LowLimit HighLimit RPD Ref Val	%RPD RPDLimit Qual
DRO	6.348	10		
ORO	6.001	10		
Surr: p-Terphenyl	70.004	80.00	87.5 46 158	
Sample ID: LCS-91583	SampType: LCS	TestCode: 8015_S_DM H Units: mg/Kg	Prep Date: 2/21/2022	RunNo: 160368
Client ID: LCSS	Batch ID: 91583	TestNo: EPA 8015B EPA 3550B	Analysis Date: 2/21/2022	SeqNo: 4540662
Analyte	Result	PQL SPK value SPK Ref Val	%REC LowLimit HighLimit RPD Ref Val	%RPD RPDLimit Qual
DRO	912.647	10 1000 0	91.3 70 130	
Surr: p-Terphenyl	68.922	80.00	86.2 46 158	
Sample ID: N049519-035A-MS	SampType: MS	TestCode: 8015_S_DM H Units: mg/Kg	Prep Date: 2/21/2022	RunNo: 160368
Client ID: ZZZZZZ	Batch ID: 91583	TestNo: EPA 8015B EPA 3550B	Analysis Date: 2/21/2022	SeqNo: 4540664
Analyte	Result	PQL SPK value SPK Ref Val	%REC LowLimit HighLimit RPD Ref Val	%RPD RPDLimit Qual
DRO	944.718	9.9 994.0 6.509	94.4 42 157	

Qualifiers:

- B Analyte detected in the associated Method Blank
- ND Not Detected at the Reporting Limit
- DO Surrogate Diluted Out

- E Value above quantitation range
- R RPD outside accepted recovery limits

Calculations are based on raw values

H Holding times for preparation or analysis exceeded
 S pike/Surrogate outside of limits due to matrix interference

nons are based on raw values

NEVADA | P: 702 307 2659 F: 702 30



CALIFORNIA | P:562.219.7435 F:562.219.7436 11110 Artesia Blvd., Ste B, Cerritos, CA 90703 ELAP Cert 2921 EPA ID CA01638

Work Order: N049503

Yreka Carnegie Library, S1894-07-05A Project:

ANALYTICAL QC SUMMARY REPORT

TestCode: 8015_S_DM H

Sample ID: N049519-035A-MSD	SampType: MSD	TestCode: 8015_S_DM H Units: mg/Kg		Prep Date:	2/21/2022	RunNo: 160368	
Client ID: ZZZZZZ	Batch ID: 91583	TestNo: EPA 8015B		Analysis Date:		SeqNo: 4540665	
CHERLID. ZZZZZZ	Datch ID. 31303	Testino. EFA 60 136 EFA 33306		Analysis Date.	2/21/2022	3eq140. 4340003	
Analyte	Result	PQL SPK value SPK Ref Val	%REC	LowLimit Hig	hLimit RPD Ref Val	%RPD RPDLimit	Qual
DRO	932.941	10 1001 6.509	92.6	42	157 944.7	1.25 20	
Surr: p-Terphenyl	72.319	80.08	90.3	46	158	0	
Sample ID: N049520-003A-DUP	SampType: DUP	TestCode: 8015_S_DM H Units: mg/Kg		Prep Date:	2/21/2022	RunNo: 160368	
Client ID: ZZZZZZ	Batch ID: 91583	TestNo: EPA 8015B EPA 3550B		Analysis Date:	2/21/2022	SeqNo: 4540667	
Analyte	Result	PQL SPK value SPK Ref Val	%REC	LowLimit Hig	ghLimit RPD Ref Val	%RPD RPDLimit	Qual
DRO	9.473	9.9			9.037	0 20	
ORO	9.542	9.9			9.688	0 20	
Surr: p-Terphenyl	69.360	79.21	87.6	46	158	0	
Sample ID: N049520-004A-MS	SampType: MS	TestCode: 8015_S_DM H Units: mg/Kg		Prep Date:	2/21/2022	RunNo: 160368	
Sample ID: N049520-004A-MS Client ID: ZZZZZZ	SampType: MS Batch ID: 91583	TestCode: 8015_S_DM H Units: mg/Kg TestNo: EPA 8015B EPA 3550B		Prep Date: Analysis Date:		RunNo: 160368 SeqNo: 4540669	
·			%REC	Analysis Date:			Qual
Client ID: ZZZZZZ	Batch ID: 91583	TestNo: EPA 8015B EPA 3550B	%REC 89.6	Analysis Date:	2/21/2022	SeqNo: 4540669	Qual
Client ID: ZZZZZZ Analyte	Batch ID: 91583 Result	TestNo: EPA 8015B EPA 3550B PQL SPK value SPK Ref Val		Analysis Date:	2/21/2022 ghLimit RPD Ref Val	SeqNo: 4540669	Qual
Client ID: ZZZZZZ Analyte DRO	Batch ID: 91583 Result 907.899	TestNo: EPA 8015B EPA 3550B PQL SPK value SPK Ref Val 10 1000 11.48	89.6	Analysis Date: LowLimit Hig	2/21/2022 ghLimit RPD Ref Val 157 158	SeqNo: 4540669	Qual
Client ID: ZZZZZZ Analyte DRO Surr: p-Terphenyl	Batch ID: 91583 Result 907.899 68.613	TestNo: EPA 8015B	89.6	Analysis Date: LowLimit Hig 42 46	2/21/2022 ghLimit RPD Ref Val 157 158 2/21/2022	SeqNo: 4540669 %RPD RPDLimit	Qual
Client ID: ZZZZZZ Analyte DRO Surr: p-Terphenyl Sample ID: N049520-005A-DUP	Batch ID: 91583 Result 907.899 68.613 SampType: DUP	TestNo: EPA 8015B EPA 3550B PQL SPK value SPK Ref Val 10 1000 11.48 80.00 TestCode: 8015_S_DM H Units: mg/Kg	89.6	Analysis Date: LowLimit Hig 42 46 Prep Date: Analysis Date:	2/21/2022 ghLimit RPD Ref Val 157 158 2/21/2022	SeqNo: 4540669 %RPD RPDLimit RunNo: 160368	Qual
Client ID: ZZZZZZ Analyte DRO Surr: p-Terphenyl Sample ID: N049520-005A-DUP Client ID: ZZZZZZ	Batch ID: 91583 Result 907.899 68.613 SampType: DUP Batch ID: 91583	TestNo: EPA 8015B EPA 3550B PQL SPK value SPK Ref Val 10 1000 11.48 80.00 TestCode: 8015_S_DM H Units: mg/Kg TestNo: EPA 8015B EPA 3550B	89.6 85.8	Analysis Date: LowLimit Hig 42 46 Prep Date: Analysis Date:	2/21/2022 ghLimit RPD Ref Val 157 158 2/21/2022 2/21/2022	SeqNo: 4540669 %RPD RPDLimit RunNo: 160368 SeqNo: 4541140	
Client ID: ZZZZZZ Analyte DRO Surr: p-Terphenyl Sample ID: N049520-005A-DUP Client ID: ZZZZZZ Analyte	Batch ID: 91583 Result 907.899 68.613 SampType: DUP Batch ID: 91583 Result	TestNo: EPA 8015B EPA 3550B PQL SPK value SPK Ref Val 10 1000 11.48 80.00 11.48 TestCode: 8015_S_DM H Units: mg/Kg TestNo: EPA 8015B EPA 3550B PQL SPK value SPK Ref Val	89.6 85.8	Analysis Date: LowLimit Hig 42 46 Prep Date: Analysis Date:	2/21/2022 ghLimit RPD Ref Val 157 158 2/21/2022 2/21/2022 ghLimit RPD Ref Val	SeqNo: 4540669 %RPD RPDLimit RunNo: 160368 SeqNo: 4541140 %RPD RPDLimit	

Qualifiers:

- B Analyte detected in the associated Method Blank
- ND Not Detected at the Reporting Limit
- DO Surrogate Diluted Out

- Value above quantitation range
- RPD outside accepted recovery limits
 - Calculations are based on raw values

H Holding times for preparation or analysis exceeded Spike/Surrogate outside of limits due to matrix interference



Work Order: N049503

Project: Yreka Carnegie Library, S1894-07-05A

ANALYTICAL QC SUMMARY REPORT

TestCode: 8015GAS_S

Sample ID: Q220218LCS Client ID: LCSS	SampType: LCS Batch ID: Q22VS031	TestCode: 8015GAS_S Units: mg/Kg TestNo: EPA 8015B	Prep Date: Analysis Date: 2/18/2022	RunNo: 160333 SeqNo: 4538500
Analyte	Result	PQL SPK value SPK Ref Val	%REC LowLimit HighLimit RPD Ref Val	%RPD RPDLimit Qual
GRO Surr: Chlorobenzene - d5	5.876 107.954	1.0 5.000 0 100.0	118 73 134 108 54 144	
Sample ID: Q220218MB Client ID: PBS	SampType: MBLK Batch ID: Q22VS031	TestCode: 8015GAS_S Units: mg/Kg TestNo: EPA 8015B	Prep Date: Analysis Date: 2/18/2022	RunNo: 160333 SeqNo: 4538501
Analyte	Result	PQL SPK value SPK Ref Val	%REC LowLimit HighLimit RPD Ref Val	%RPD RPDLimit Qual
GRO Surr: Chlorobenzene - d5	ND 106.574	1.0	107 54 144	
Sample ID: N049503-001AMS	SampType: MS	TestCode: 8015GAS_S Units: mg/Kg	Prep Date:	RunNo: 160333
Sample ID: N049503-001AMS Client ID: ZZZZZZ	SampType: MS Batch ID: Q22VS031	TestCode: 8015GAS_S Units: mg/Kg TestNo: EPA 8015B	Prep Date: Analysis Date: 2/18/2022	RunNo: 160333 SeqNo: 4538503
'	. ,,	_	•	SeqNo: 4538503
Client ID: ZZZZZZ	Batch ID: Q22VS031	TestNo: EPA 8015B	Analysis Date: 2/18/2022	SeqNo: 4538503
Client ID: ZZZZZZ Analyte GRO	Batch ID: Q22VS031 Result 5.010	TestNo: EPA 8015B PQL SPK value SPK Ref Val 1.0 5.000 0	Analysis Date: 2/18/2022 %REC LowLimit HighLimit RPD Ref Val 100 31 165 104 54 144	SeqNo: 4538503
Client ID: ZZZZZZ Analyte GRO Surr: Chlorobenzene - d5 Sample ID: N049503-001AMSD	Batch ID: Q22VS031 Result 5.010 103.802 SampType: MSD	TestNo: EPA 8015B PQL SPK value SPK Ref Val 1.0 5.000 0 100.0 TestCode: 8015GAS_S Units: mg/Kg	Analysis Date: 2/18/2022 %REC LowLimit HighLimit RPD Ref Val 100 31 165 104 54 144 Prep Date:	SeqNo: 4538503 %RPD RPDLimit Qual RunNo: 160333 SeqNo: 4538504

Qualifiers:

- B Analyte detected in the associated Method Blank
- ND Not Detected at the Reporting Limit
- DO Surrogate Diluted Out

- E Value above quantitation range
- R RPD outside accepted recovery limits

Calculations are based on raw values

- H Holding times for preparation or analysis exceeded
- S Spike/Surrogate outside of limits due to matrix interference



CALIFORNIA | P:562.219.7435 F:562.219.7436 11110 Artesia Blvd., Ste B, Cerritos, CA 90703 ELAP Cert 2921 EPA ID CA01638

Work Order: N049503

Yreka Carnegie Library, S1894-07-05A Project:

ANALYTICAL QC SUMMARY REPORT

TestCode: 8082SOIL_M

H Holding times for preparation or analysis exceeded

Spike/Surrogate outside of limits due to matrix interference

Sample ID: LCS-91592	SampType: LCS	TestCod	de: 8082SOIL	_M Units: μg/Kg		Prep Da	te: 2/22/20	22	RunNo: 160	0413	
Client ID: LCSS	Batch ID: 91592	TestN	lo: EPA 8082	EPA 3546		Analysis Da	te: 2/22/20	22	SeqNo: 454	43080	
Analyte	Result	PQL	SPK value	SPK Ref Val	%REC	LowLimit	HighLimit	RPD Ref Val	%RPD	RPDLimit	Qual
Aroclor 1016	146.351	16	166.7	0	87.8	40	120				
Aroclor 1260	157.319	16	166.7	0	94.4	48	120				
Surr: Decachlorobiphenyl	14.335		16.67		86.0	30	120				
Surr: Tetrachloro-m-xylene	13.727		16.67		82.3	26	120				
Sample ID: MB-91592	SampType: MBLK	TestCod	de: 8082SOIL	_M Units: μg/Kg		Prep Da	te: 2/22/20	22	RunNo: 160	0413	
Client ID: PBS	Batch ID: 91592	TestN	lo: EPA 8082	EPA 3546		Analysis Da	te: 2/22/20	22	SeqNo: 454	43081	
Analyte	Result	PQL	SPK value	SPK Ref Val	%REC	LowLimit	HighLimit	RPD Ref Val	%RPD	RPDLimit	Qual
Aroclor 1016	ND	16									
Aroclor 1221	ND	33									
Aroclor 1232	ND	16									
Aroclor 1242	ND	16									
Aroclor 1248	ND	16									
Aroclor 1254	ND	16									
Aroclor 1260	ND	16									
Surr: Decachlorobiphenyl	15.037		16.67		90.2	30	120				
Surr: Tetrachloro-m-xylene	14.441		16.67		86.6	26	120				
Sample ID: N049503-001A-MS	SampType: MS	TestCod	de: 8082SOIL	_M Units: μg/Kg		Prep Da	te: 2/22/20	22	RunNo: 160	0413	
Client ID: ZZZZZZ	Batch ID: 91592	TestN	lo: EPA 8082	EPA 3546		Analysis Da	te: 2/22/20	22	SeqNo: 454	43083	
Analyte	Result	PQL	SPK value	SPK Ref Val	%REC	LowLimit	HighLimit	RPD Ref Val	%RPD	RPDLimit	Qual
Aroclor 1016	139.141	16	166.4	0	83.6	21	120				
Aroclor 1260	141.768	16	166.4	0	85.2	22	123				
Surr: Decachlorobiphenyl	13.386		16.65		80.4	30	120				
Surr: Tetrachloro-m-xylene	12.682		16.65		76.2	26	120				

Qualifiers:

- B Analyte detected in the associated Method Blank
- ND Not Detected at the Reporting Limit
- DO Surrogate Diluted Out

- RPD outside accepted recovery limits

Calculations are based on raw values

NEVADA | P:702.307.2659 F:702.307.2691 3151 W. Post Rd., Las Vegas, NV 89118 ELAP Cert 2676 | NV Cert NV00922 ORELAP/NELAP Cert 4046

- Value above quantitation range

CALIFORNIA | P:562.219.7435 F:562.219.7436

11110 Artesia Blvd., Ste B, Cerritos, CA 90703

ELAP Cert 2921

Work Order: N049503

Project: Yreka Carnegie Library, S1894-07-05A

ANALYTICAL QC SUMMARY REPORT

TestCode: 8082SOIL_M

Sample ID: N049503-001A-MSD	SampType: MSD	TestCod	de: 8082SOIL _	M Units: μg/Kg		Prep Dat	e: 2/22/20	22	RunNo: 160	1413	
Client ID: ZZZZZZ	Batch ID: 91592	TestN	lo: EPA 8082	EPA 3546		Analysis Dat	e: 2/23/20	22	SeqNo: 454	3084	
Analyte	Result	PQL	SPK value	SPK Ref Val	%REC	LowLimit	HighLimit	RPD Ref Val	%RPD	RPDLimit	Qual
Aroclor 1016	146.796	16	166.1	0	88.4	21	120	139.1	5.35	20	
Aroclor 1260	150.082	16	166.1	0	90.3	22	123	141.8	5.70	20	
Surr: Decachlorobiphenyl	13.514		16.61		81.3	30	120		0		
Surr: Tetrachloro-m-xylene	12.726		16.61		76.6	26	120		0		

Qualifiers:

B Analyte detected in the associated Method Blank

ND Not Detected at the Reporting Limit

DO Surrogate Diluted Out

- E Value above quantitation range
- R RPD outside accepted recovery limits

Calculations are based on raw values

CALIFORNIA | P:562.219.7435 F:562.219.7436 11110 Artesia Blvd., Ste B, Cerritos, CA 90703 ELAP Cert 2921 EPA ID CA01638

- H Holding times for preparation or analysis exceeded
- S Spike/Surrogate outside of limits due to matrix interference

Work Order: N049503

Yreka Carnegie Library, S1894-07-05A Project:

ANALYTICAL QC SUMMARY REPORT

TestCode: 8260SOIL

H Holding times for preparation or analysis exceeded

Spike/Surrogate outside of limits due to matrix interference

Sample ID: P220219LCS	SampType: LCS		de: 8260SOIL	Units: µg/Kg		Prep Da			RunNo: 160		
Client ID: LCSS	Batch ID: P22VS021	TestN	lo: EPA 8260 E	3		Analysis Da	te: 2/19/20	22	SeqNo: 453	9803	
Analyte	Result	PQL	SPK value	SPK Ref Val	%REC	LowLimit	HighLimit	RPD Ref Val	%RPD	RPDLimit	Qual
1,1,1,2-Tetrachloroethane	44.960	5.0	40.00	0	112	71	132				
1,1,1-Trichloroethane	45.830	5.0	40.00	0	115	76	139				
1,1,2,2-Tetrachloroethane	38.930	5.0	40.00	0	97.3	74	123				
1,1,2-Trichloroethane	43.990	5.0	40.00	0	110	78	118				
1,1-Dichloroethane	43.420	5.0	40.00	0	109	73	129				
1,1-Dichloroethene	46.140	5.0	40.00	0	115	68	127				
1,1-Dichloropropene	45.910	5.0	40.00	0	115	80	133				
1,2,3-Trichlorobenzene	53.360	5.0	40.00	0	133	79	120				S
1,2,3-Trichloropropane	40.040	5.0	40.00	0	100	76	127				
1,2,4-Trichlorobenzene	49.520	5.0	40.00	0	124	78	120				S
1,2,4-Trimethylbenzene	48.280	5.0	40.00	0	121	80	125				
1,2-Dibromo-3-chloropropane	51.540	10	40.00	0	129	60	132				
1,2-Dibromoethane	45.500	5.0	40.00	0	114	69	132				
1,2-Dichlorobenzene	45.790	5.0	40.00	0	114	80	120				
1,2-Dichloroethane	47.020	5.0	40.00	0	118	74	125				
1,2-Dichloropropane	43.230	5.0	40.00	0	108	78	120				
1,3,5-Trimethylbenzene	46.780	5.0	40.00	0	117	80	127				
1,3-Dichlorobenzene	47.260	5.0	40.00	0	118	80	120				
1,3-Dichloropropane	41.290	5.0	40.00	0	103	80	120				
1,4-Dichlorobenzene	44.320	5.0	40.00	0	111	80	120				
2,2-Dichloropropane	50.190	5.0	40.00	0	125	57	158				
2-Butanone	414.480	50	400.0	0	104	44	162				
2-Chlorotoluene	44.100	5.0	40.00	0	110	80	121				
4-Chlorotoluene	43.620	5.0	40.00	0	109	80	123				
4-Isopropyltoluene	47.840	5.0	40.00	0	120	78	125				
Benzene	43.990	5.0	40.00	0	110	80	120				
Bromobenzene	43.010	5.0	40.00	0	108	80	120				
Bromodichloromethane	44.470	5.0	40.00	0	111	72	123				
Bromoform	47.820	5.0	40.00	0	120	68	129				
Bromomethane	52.530	5.0	40.00	0	131	42	155				

Qualifiers:

- B Analyte detected in the associated Method Blank
- ND Not Detected at the Reporting Limit
- DO Surrogate Diluted Out

- Value above quantitation range
- RPD outside accepted recovery limits

Calculations are based on raw values

3151 W. Post Rd., Las Vegas, NV 89118

- CALIFORNIA | P:562.219.7435 F:562.219.7436
- 11110 Artesia Blvd., Ste B, Cerritos, CA 90703 ELAP Cert 2921 "Serving Clients with Passion and Professionalism" EPA ID CA01638

NEVADA | P:702.307.2659 F:702.307.2691 ELAP Cert 2676 | NV Cert NV00922 ORELAP/NELAP Cert 4046

47 of 68

Work Order: N049503

Yreka Carnegie Library, S1894-07-05A Project:

ANALYTICAL QC SUMMARY REPORT

TestCode: 8260SOIL

H Holding times for preparation or analysis exceeded

Spike/Surrogate outside of limits due to matrix interference

Sample ID: P220219LCS	SampType: LCS		de: 8260SOIL	Units: µg/Kg		Prep Da			RunNo: 160		
Client ID: LCSS	Batch ID: P22VS021	TestN	lo: EPA 8260 E	3		Analysis Da	te: 2/19/20	22	SeqNo: 453	9803	
Analyte	Result	PQL	SPK value	SPK Ref Val	%REC	LowLimit	HighLimit	RPD Ref Val	%RPD	RPDLimit	Qual
Carbon tetrachloride	49.260	5.0	40.00	0	123	68	146				
Chlorobenzene	42.350	5.0	40.00	0	106	80	120				
Chloroethane	49.180	5.0	40.00	0	123	55	143				
Chloroform	44.800	5.0	40.00	0	112	76	128				
Chloromethane	46.250	5.0	40.00	0	116	60	132				
cis-1,2-Dichloroethene	44.250	5.0	40.00	0	111	74	122				
cis-1,3-Dichloropropene	44.430	5.0	40.00	0	111	77	126				
Dibromochloromethane	45.170	5.0	40.00	0	113	76	124				
Dibromomethane	44.850	5.0	40.00	0	112	74	121				
Dichlorodifluoromethane	53.930	5.0	40.00	0	135	44	140				
Ethylbenzene	41.720	5.0	40.00	0	104	80	121				
Freon-113	47.260	5.0	40.00	0	118	57	151				
Hexachlorobutadiene	50.030	5.0	40.00	0	125	75	126				
Isopropylbenzene	43.030	5.0	40.00	0	108	80	124				
m,p-Xylene	91.890	10	80.00	0	115	68	147				
Methylene chloride	46.370	5.0	40.00	0	116	66	124				
MTBE	41.080	5.0	40.00	0	103	63	131				
n-Butylbenzene	45.810	5.0	40.00	0	115	80	138				
n-Propylbenzene	42.420	5.0	40.00	0	106	80	128				
Naphthalene	46.440	5.0	40.00	0	116	63	123				
o-Xylene	45.720	5.0	40.00	0	114	80	120				
sec-Butylbenzene	44.770	5.0	40.00	0	112	78	128				
Styrene	46.670	5.0	40.00	0	117	80	120				
tert-Butylbenzene	44.310	5.0	40.00	0	111	73	134				
Tetrachloroethene	44.660	5.0	40.00	0	112	75	129				
Toluene	42.390	5.0	40.00	0	106	80	120				
trans-1,2-Dichloroethene	51.290	5.0	40.00	0	128	70	124				S
Trichloroethene	48.360	5.0	40.00	0	121	80	123				
Trichlorofluoromethane	51.970	5.0	40.00	0	130	67	151				
Vinyl chloride	47.490	5.0	40.00	0	119	58	141				

Qualifiers:

- B Analyte detected in the associated Method Blank
- ND Not Detected at the Reporting Limit
- DO Surrogate Diluted Out

- Value above quantitation range
- RPD outside accepted recovery limits

Calculations are based on raw values



Work Order: N049503

Yreka Carnegie Library, S1894-07-05A Project:

ANALYTICAL QC SUMMARY REPORT

TestCode: 8260SOIL

H Holding times for preparation or analysis exceeded

Spike/Surrogate outside of limits due to matrix interference

Sample ID: P220219LCS	SampType: LCS	TestCod	de: 8260SOIL	Units: µg/Kg		Prep Da	te:		RunNo: 160	350	
Client ID: LCSS	Batch ID: P22VS021	TestN	lo: EPA 8260 I	3		Analysis Da	te: 2/19/20	22	SeqNo: 453	39803	
Analyte	Result	PQL	SPK value	SPK Ref Val	%REC	LowLimit	HighLimit	RPD Ref Val	%RPD	RPDLimit	Qual
Surr: 1,2-Dichloroethane-d4	53.600		50.00		107	62	165				
Surr: 4-Bromofluorobenzene	53.740		50.00		107	71	125				
Surr: Dibromofluoromethane	56.170		50.00		112	74	143				
Surr: Toluene-d8	53.670		50.00		107	80	120				
Sample ID: N049503-002AMS	SampType: MS	TestCod	de: 8260SOIL	Units: µg/Kg		Prep Da	te:		RunNo: 160	350	
Client ID: ZZZZZZ	Batch ID: P22VS021	TestN	lo: EPA 8260 I	3		Analysis Da	te: 2/19/20	22	SeqNo: 453	39804	
Analyte	Result	PQL	SPK value	SPK Ref Val	%REC	LowLimit	HighLimit	RPD Ref Val	%RPD	RPDLimit	Qual
1,1,1,2-Tetrachloroethane	47.440	5.0	40.00	0	119	48	152				
1,1,1-Trichloroethane	44.350	5.0	40.00	0	111	42	175				
1,1,2,2-Tetrachloroethane	39.560	5.0	40.00	0	98.9	26	179				
1,1,2-Trichloroethane	44.690	5.0	40.00	0	112	29	188				
1,1-Dichloroethane	42.760	5.0	40.00	0	107	41	166				
1,1-Dichloroethene	42.880	5.0	40.00	0	107	36	161				
1,1-Dichloropropene	44.520	5.0	40.00	0	111	51	157				
1,2,3-Trichlorobenzene	50.650	5.0	40.00	0	127	41	151				
1,2,3-Trichloropropane	40.210	5.0	40.00	0	101	62	156				
1,2,4-Trichlorobenzene	48.570	5.0	40.00	0	121	41	145				
1,2,4-Trimethylbenzene	45.270	5.0	40.00	0	113	54	139				
1,2-Dibromo-3-chloropropane	46.490	10	40.00	0	116	44	171				
1,2-Dibromoethane	45.090	5.0	40.00	0	113	48	174				
1,2-Dichlorobenzene	45.430	5.0	40.00	0	114	64	130				
1,2-Dichloroethane	49.010	5.0	40.00	0	123	52	160				
1,2-Dichloropropane	42.350	5.0	40.00	0	106	54	146				
1,3,5-Trimethylbenzene	43.060	5.0	40.00	0	108	54	138				
1,3-Dichlorobenzene	45.060	5.0	40.00	0	113	62	125				
1,3-Dichloropropane	42.500	5.0	40.00	0	106	68	142				
1,4-Dichlorobenzene	43.140	5.0	40.00	0	108	63	126				
2,2-Dichloropropane	48.330	5.0	40.00	0	121	27	193				

Qualifiers:

- B Analyte detected in the associated Method Blank
- ND Not Detected at the Reporting Limit
- DO Surrogate Diluted Out

- Value above quantitation range
- RPD outside accepted recovery limits

Calculations are based on raw values



Work Order: N049503

Project: Yreka Carnegie Library, S1894-07-05A

ANALYTICAL QC SUMMARY REPORT

TestCode: 8260SOIL

Sample ID: N049503-002AMS	SampType: MS	TestCod	de: 8260SOIL	Units: µg/Kg		Prep Da	te:		RunNo: 160		
Client ID: ZZZZZZ	Batch ID: P22VS021	TestN	No: EPA 8260	3		Analysis Da	te: 2/19/20	22	SeqNo: 453	39804	
Analyte	Result	PQL	SPK value	SPK Ref Val	%REC	LowLimit	HighLimit	RPD Ref Val	%RPD	RPDLimit	Qual
2-Butanone	430.870	50	400.0	0	108	16	229				
2-Chlorotoluene	41.680	5.0	40.00	0	104	59	135				
4-Chlorotoluene	42.890	5.0	40.00	0	107	61	134				
4-Isopropyltoluene	45.820	5.0	40.00	0	115	45	137				
Benzene	45.220	5.0	40.00	0	113	56	141				
Bromobenzene	43.090	5.0	40.00	0	108	64	131				
Bromodichloromethane	46.690	5.0	40.00	0	117	52	148				
Bromoform	51.620	5.0	40.00	0	129	54	156				
Bromomethane	48.760	5.0	40.00	0	122	28	166				
Carbon tetrachloride	49.930	5.0	40.00	0	125	45	162				
Chlorobenzene	44.110	5.0	40.00	0	110	63	128				
Chloroethane	45.960	5.0	40.00	0	115	4	182				
Chloroform	42.420	5.0	40.00	0	106	45	165				
Chloromethane	44.480	5.0	40.00	0	111	33	162				
cis-1,2-Dichloroethene	43.330	5.0	40.00	0	108	50	152				
cis-1,3-Dichloropropene	44.820	5.0	40.00	0	112	53	158				
Dibromochloromethane	46.520	5.0	40.00	0	116	59	150				
Dibromomethane	46.620	5.0	40.00	0	117	54	155				
Dichlorodifluoromethane	50.450	5.0	40.00	0	126	28	152				
Ethylbenzene	42.930	5.0	40.00	0	107	60	132				
Freon-113	48.620	5.0	40.00	0	122	26	181				
Hexachlorobutadiene	48.880	5.0	40.00	0	122	31	142				
Isopropylbenzene	42.370	5.0	40.00	0	106	50	138				
m,p-Xylene	93.460	10	80.00	0	117	57	142				
Methylene chloride	44.440	5.0	40.00	0	111	46	154				
МТВЕ	42.180	5.0	40.00	0	105	52	165				
n-Butylbenzene	44.170	5.0	40.00	0	110	42	152				
n-Propylbenzene	41.290	5.0	40.00	0	103	53	140				
Naphthalene	46.280	5.0	40.00	0	116	37	158				
o-Xylene	45.990	5.0	40.00	0	115	59	130				

Qualifiers:

- B Analyte detected in the associated Method Blank
- ND Not Detected at the Reporting Limit
- DO Surrogate Diluted Out

- E Value above quantitation range
- R RPD outside accepted recovery limits

Calculations are based on raw values

CALIFORNIA | P:562.219.7435 F:562.219.7436 11110 Artesia Blvd., Ste B, Cerritos, CA 90703 ELAP Cert 2921 "EPA ID CA01638

- H Holding times for preparation or analysis exceeded
- S Spike/Surrogate outside of limits due to matrix interference

Work Order: N049503

Project: Yreka Carnegie Library, S1894-07-05A

ANALYTICAL QC SUMMARY REPORT

TestCode: 8260SOIL

Sample ID: N049503-002AMS	SampType: MS	TestCod	de: 8260SOIL	Units: µg/Kg		Prep Da	te:		RunNo: 160	350	
Client ID: ZZZZZZ	Batch ID: P22VS021	TestNo: EPA 8260B			Analysis Date: 2/19/2022			22	SeqNo: 4539804		
Analyte	Result	PQL	SPK value	SPK Ref Val	%REC	LowLimit	HighLimit	RPD Ref Val	%RPD	RPDLimit	Qual
sec-Butylbenzene	42.290	5.0	40.00	0	106	48	137				
Styrene	46.750	5.0	40.00	0	117	60	133				
tert-Butylbenzene	43.030	5.0	40.00	0	108	49	139				
Tetrachloroethene	45.790	5.0	40.00	0	114	50	141				
Toluene	44.100	5.0	40.00	0	110	47	148				
trans-1,2-Dichloroethene	51.480	5.0	40.00	0	129	43	151				
Trichloroethene	47.050	5.0	40.00	0	118	25	184				
Trichlorofluoromethane	50.210	5.0	40.00	0	126	31	186				
Vinyl chloride	44.490	5.0	40.00	0	111	28	174				
Surr: 1,2-Dichloroethane-d4	52.190		50.00		104	62	165				
Surr: 4-Bromofluorobenzene	53.230		50.00		106	71	125				
Surr: Dibromofluoromethane	53.060		50.00		106	74	143				
Surr: Toluene-d8	54.450		50.00		109	80	120				

Sample ID: N049503-002AMSD	SampType: MSD	TestCod	de: 8260SOIL	Units: µg/Kg		Prep Da	te:		RunNo: 160	0350	
Client ID: ZZZZZZ	Batch ID: P22VS021	TestN	lo: EPA 8260	3		Analysis Da	te: 2/19/20	22	SeqNo: 453	39805	
Analyte	Result	PQL	SPK value	SPK Ref Val	%REC	LowLimit	HighLimit	RPD Ref Val	%RPD	RPDLimit	Qual
1,1,1,2-Tetrachloroethane	45.930	5.0	40.00	0	115	48	152	47.44	3.23	20	
1,1,1-Trichloroethane	46.300	5.0	40.00	0	116	42	175	44.35	4.30	20	
1,1,2,2-Tetrachloroethane	38.760	5.0	40.00	0	96.9	26	179	39.56	2.04	20	
1,1,2-Trichloroethane	43.380	5.0	40.00	0	108	29	188	44.69	2.97	20	
1,1-Dichloroethane	44.190	5.0	40.00	0	110	41	166	42.76	3.29	20	
1,1-Dichloroethene	46.940	5.0	40.00	0	117	36	161	42.88	9.04	20	
1,1-Dichloropropene	44.510	5.0	40.00	0	111	51	157	44.52	0.0225	20	
1,2,3-Trichlorobenzene	52.760	5.0	40.00	0	132	41	151	50.65	4.08	20	
1,2,3-Trichloropropane	40.090	5.0	40.00	0	100	62	156	40.21	0.299	20	
1,2,4-Trichlorobenzene	51.660	5.0	40.00	0	129	41	145	48.57	6.17	20	
1,2,4-Trimethylbenzene	47.670	5.0	40.00	0	119	54	139	45.27	5.16	20	
1,2-Dibromo-3-chloropropane	46.360	10	40.00	0	116	44	171	46.49	0.280	20	

Qualifiers:

- B Analyte detected in the associated Method Blank
- ND Not Detected at the Reporting Limit
- DO Surrogate Diluted Out

- E Value above quantitation range
- R RPD outside accepted recovery limits

Calculations are based on raw values

CALIFORNIA | P:562.219.7435 F:562.219.7436 11110 Artesia Blvd., Ste B, Cerritos, CA 90703 ELAP Cert 2921 EPA ID CA01638

- H Holding times for preparation or analysis exceeded
- S Spike/Surrogate outside of limits due to matrix interference

Work Order: N049503

Project: Yreka Carnegie Library, S1894-07-05A

ANALYTICAL QC SUMMARY REPORT

TestCode: 8260SOIL

Sample ID: N049503-002AMSD	SampType: MSD	TestCod	de: 8260SOIL	Units: µg/Kg		Prep Da	te:		RunNo: 160	350	
Client ID: ZZZZZZ	Batch ID: P22VS021	TestN	lo: EPA 8260	3		Analysis Da	te: 2/19/20	22	SeqNo: 453	39805	
Analyte	Result	PQL	SPK value	SPK Ref Val	%REC	LowLimit	HighLimit	RPD Ref Val	%RPD	RPDLimit	Qual
1,2-Dibromoethane	44.950	5.0	40.00	0	112	48	174	45.09	0.311	20	
1,2-Dichlorobenzene	46.040	5.0	40.00	0	115	64	130	45.43	1.33	20	
1,2-Dichloroethane	44.460	5.0	40.00	0	111	52	160	49.01	9.74	20	
1,2-Dichloropropane	42.150	5.0	40.00	0	105	54	146	42.35	0.473	20	
1,3,5-Trimethylbenzene	45.480	5.0	40.00	0	114	54	138	43.06	5.47	20	
1,3-Dichlorobenzene	45.880	5.0	40.00	0	115	62	125	45.06	1.80	20	
1,3-Dichloropropane	40.760	5.0	40.00	0	102	68	142	42.50	4.18	20	
1,4-Dichlorobenzene	45.260	5.0	40.00	0	113	63	126	43.14	4.80	20	
2,2-Dichloropropane	52.420	5.0	40.00	0	131	27	193	48.33	8.12	20	
2-Butanone	416.220	50	400.0	0	104	16	229	430.9	3.46	20	
2-Chlorotoluene	43.680	5.0	40.00	0	109	59	135	41.68	4.69	20	
4-Chlorotoluene	44.840	5.0	40.00	0	112	61	134	42.89	4.45	20	
4-Isopropyltoluene	46.510	5.0	40.00	0	116	45	137	45.82	1.49	20	
Benzene	43.570	5.0	40.00	0	109	56	141	45.22	3.72	20	
Bromobenzene	43.750	5.0	40.00	0	109	64	131	43.09	1.52	20	
Bromodichloromethane	47.310	5.0	40.00	0	118	52	148	46.69	1.32	20	
Bromoform	50.420	5.0	40.00	0	126	54	156	51.62	2.35	20	
Bromomethane	54.160	5.0	40.00	0	135	28	166	48.76	10.5	20	
Carbon tetrachloride	48.730	5.0	40.00	0	122	45	162	49.93	2.43	20	
Chlorobenzene	44.500	5.0	40.00	0	111	63	128	44.11	0.880	20	
Chloroethane	4.160	5.0	40.00	0	10.4	4	182	45.96	0	20	
Chloroform	45.800	5.0	40.00	0	114	45	165	42.42	7.66	20	
Chloromethane	48.450	5.0	40.00	0	121	33	162	44.48	8.54	20	
cis-1,2-Dichloroethene	46.550	5.0	40.00	0	116	50	152	43.33	7.17	20	
cis-1,3-Dichloropropene	42.720	5.0	40.00	0	107	53	158	44.82	4.80	20	
Dibromochloromethane	44.090	5.0	40.00	0	110	59	150	46.52	5.36	20	
Dibromomethane	45.940	5.0	40.00	0	115	54	155	46.62	1.47	20	
Dichlorodifluoromethane	51.200	5.0	40.00	0	128	28	152	50.45	1.48	20	
Ethylbenzene	43.080	5.0	40.00	0	108	60	132	42.93	0.349	20	
Freon-113	51.390	5.0	40.00	0	128	26	181	48.62	5.54	20	

Qualifiers:

- B Analyte detected in the associated Method Blank
- ND Not Detected at the Reporting Limit
- DO Surrogate Diluted Out

- E Value above quantitation range
- R RPD outside accepted recovery limits

Calculations are based on raw values

CALIFORNIA | P:562.219.7435 F:562.219.7436
11110 Artesia Blvd., Ste B, Cerritos, CA 90703
ELAP Cert 2921
EPA ID CA01638

- H Holding times for preparation or analysis exceeded
- S Spike/Surrogate outside of limits due to matrix interference

Work Order:

Yreka Carnegie Library, S1894-07-05A Project:

ANALYTICAL QC SUMMARY REPORT

TestCode: 8260SOIL

Sample ID: N049503-002AMSD	SampType: MSD	TestCod	de: 8260SOIL	Units: µg/Kg		Prep Da	te:		RunNo: 160	350	
Client ID: ZZZZZZ	Batch ID: P22VS021	TestN	No: EPA 8260E	3		Analysis Da	te: 2/19/20	22	SeqNo: 453	39805	
Analyte	Result	PQL	SPK value	SPK Ref Val	%REC	LowLimit	HighLimit	RPD Ref Val	%RPD	RPDLimit	Qual
Hexachlorobutadiene	49.580	5.0	40.00	0	124	31	142	48.88	1.42	20	
Isopropylbenzene	43.520	5.0	40.00	0	109	50	138	42.37	2.68	20	
m,p-Xylene	94.780	10	80.00	0	118	57	142	93.46	1.40	20	
Methylene chloride	47.630	5.0	40.00	0	119	46	154	44.44	6.93	20	
MTBE	42.460	5.0	40.00	0	106	52	165	42.18	0.662	20	
n-Butylbenzene	46.500	5.0	40.00	0	116	42	152	44.17	5.14	20	
n-Propylbenzene	41.450	5.0	40.00	0	104	53	140	41.29	0.387	20	
Naphthalene	44.470	5.0	40.00	0	111	37	158	46.28	3.99	20	
o-Xylene	47.030	5.0	40.00	0	118	59	130	45.99	2.24	20	
sec-Butylbenzene	44.410	5.0	40.00	0	111	48	137	42.29	4.89	20	
Styrene	48.540	5.0	40.00	0	121	60	133	46.75	3.76	20	
tert-Butylbenzene	44.650	5.0	40.00	0	112	49	139	43.03	3.70	20	
Tetrachloroethene	46.360	5.0	40.00	0	116	50	141	45.79	1.24	20	
Toluene	43.540	5.0	40.00	0	109	47	148	44.10	1.28	20	
trans-1,2-Dichloroethene	56.190	5.0	40.00	0	140	43	151	51.48	8.75	20	
Trichloroethene	45.350	5.0	40.00	0	113	25	184	47.05	3.68	20	
Trichlorofluoromethane	52.420	5.0	40.00	0	131	31	186	50.21	4.31	20	
Vinyl chloride	46.750	5.0	40.00	0	117	28	174	44.49	4.95	20	
Surr: 1,2-Dichloroethane-d4	55.020		50.00		110	62	165		0		
Surr: 4-Bromofluorobenzene	54.690		50.00		109	71	125		0		
Surr: Dibromofluoromethane	55.260		50.00		111	74	143		0		
Surr: Toluene-d8	53.060		50.00		106	80	120		0		

Sample ID: P220219MB2	SampType: MBLK	TestCode	e: 8260SOIL	Units: µg/Kg	Prep Date:				RunNo: 16	0350	
Client ID: PBS	Batch ID: P22VS021	TestNo	o: EPA 8260 E	3	Analysis Date: 2/19/2022				SeqNo: 45		
Analyte	Result	PQL	SPK value	SPK Ref Val	%REC	LowLimit	HighLimit	RPD Ref Val	%RPD	RPDLimit	Qual
1,1,1,2-Tetrachloroethane	ND	5.0									
1,1,1-Trichloroethane	ND	5.0									

Qualifiers:

1,1,2,2-Tetrachloroethane

- B Analyte detected in the associated Method Blank
- ND Not Detected at the Reporting Limit
- DO Surrogate Diluted Out

- Value above quantitation range
- RPD outside accepted recovery limits
 - Calculations are based on raw values

- H Holding times for preparation or analysis exceeded
- Spike/Surrogate outside of limits due to matrix interference



CALIFORNIA | P:562.219.7435 F:562.219.7436 11110 Artesia Blvd., Ste B, Cerritos, CA 90703 ELAP Cert 2921 EPA ID CA01638

5.0

ND

Work Order:

Yreka Carnegie Library, S1894-07-05A Project:

ANALYTICAL QC SUMMARY REPORT

TestCode: 8260SOIL

Sample ID: P220219MB2	SampType: MBLK	TestCod	le: 8260SOIL	Units: µg/Kg					RunNo: 160	350	
Client ID: PBS	Batch ID: P22VS021	TestN	lo: EPA 8260 I	3		Analysis Da	te: 2/19/2 0)22	SeqNo: 453	9807	
Analyte	Result	PQL	SPK value	SPK Ref Val	%REC	LowLimit	HighLimit	RPD Ref Val	%RPD	RPDLimit	Qual
1,1,2-Trichloroethane	ND	5.0									
1,1-Dichloroethane	ND	5.0									
1,1-Dichloroethene	ND	5.0									
1,1-Dichloropropene	ND	5.0									
1,2,3-Trichlorobenzene	ND	5.0									
1,2,3-Trichloropropane	ND	5.0									
1,2,4-Trichlorobenzene	ND	5.0									
1,2,4-Trimethylbenzene	ND	5.0									
1,2-Dibromo-3-chloropropane	ND	10									
1,2-Dibromoethane	ND	5.0									
1,2-Dichlorobenzene	ND	5.0									
1,2-Dichloroethane	ND	5.0									
1,2-Dichloropropane	ND	5.0									
1,3,5-Trimethylbenzene	ND	5.0									
1,3-Dichlorobenzene	ND	5.0									
1,3-Dichloropropane	ND	5.0									
1,4-Dichlorobenzene	ND	5.0									
2,2-Dichloropropane	ND	5.0									
2-Butanone	ND	50									
2-Chlorotoluene	ND	5.0									
4-Chlorotoluene	ND	5.0									
4-Isopropyltoluene	ND	5.0									
Benzene	ND	5.0									
Bromobenzene	ND	5.0									
Bromodichloromethane	ND	5.0									
Bromoform	ND	5.0									
Bromomethane	ND	5.0									
Carbon tetrachloride	ND	5.0									
Chlorobenzene	ND	5.0									
Chloroethane	ND	5.0									

Qualifiers:

- B Analyte detected in the associated Method Blank
- ND Not Detected at the Reporting Limit
- DO Surrogate Diluted Out

- Value above quantitation range
- RPD outside accepted recovery limits

Calculations are based on raw values

CALIFORNIA | P:562.219.7435 F:562.219.7436 11110 Artesia Blvd., Ste B, Cerritos, CA 90703 ELAP Cert 2921 EPA ID CA01638

- H Holding times for preparation or analysis exceeded
- Spike/Surrogate outside of limits due to matrix interference

ANALYTICAL QC SUMMARY REPORT

H Holding times for preparation or analysis exceeded

Spike/Surrogate outside of limits due to matrix interference

Work Order: N049503

TestCode: 8260SOIL Yreka Carnegie Library, S1894-07-05A Project:

Sample ID: P220219MB2	SampType: MBLK	TestCod	e: 8260SOIL	Units: µg/Kg		Prep Da	te:		RunNo: 160	350	
Client ID: PBS	Batch ID: P22VS021	TestN	o: EPA 8260 I	В		Analysis Da	te: 2/19/2 0)22	SeqNo: 453	39807	
Analyte	Result	PQL	SPK value	SPK Ref Val	%REC	LowLimit	HighLimit	RPD Ref Val	%RPD	RPDLimit	Qual
Chloroform	ND	5.0									
Chloromethane	ND	5.0									
cis-1,2-Dichloroethene	ND	5.0									
cis-1,3-Dichloropropene	ND	5.0									
Dibromochloromethane	ND	5.0									
Dibromomethane	ND	5.0									
Dichlorodifluoromethane	ND	5.0									
Ethylbenzene	ND	5.0									
Freon-113	ND	5.0									
Hexachlorobutadiene	ND	5.0									
Isopropylbenzene	ND	5.0									
m,p-Xylene	ND	10									
Methylene chloride	ND	5.0									
MTBE	ND	5.0									
n-Butylbenzene	ND	5.0									
n-Propylbenzene	ND	5.0									
Naphthalene	ND	5.0									
o-Xylene	ND	5.0									
sec-Butylbenzene	ND	5.0									
Styrene	ND	5.0									
tert-Butylbenzene	ND	5.0									
Tetrachloroethene	ND	5.0									
Toluene	ND	5.0									
trans-1,2-Dichloroethene	ND	5.0									
Trichloroethene	ND	5.0									
Trichlorofluoromethane	ND	5.0									
Vinyl chloride	ND	5.0									
Surr: 1,2-Dichloroethane-d4	51.660		50.00		103	62	165				
Surr: 4-Bromofluorobenzene	51.410		50.00		103	71	125				
Surr: Dibromofluoromethane	56.270		50.00		113	74	143				

Qualifiers:

- B Analyte detected in the associated Method Blank
- ND Not Detected at the Reporting Limit
- DO Surrogate Diluted Out

- RPD outside accepted recovery limits

Calculations are based on raw values

- Value above quantitation range



"Serving Clients with Passion and Professionalism"

CALIFORNIA | P:562.219.7435 F:562.219.7436 11110 Artesia Blvd., Ste B, Cerritos, CA 90703 ELAP Cert 2921 **EPA ID CA01638**

Work Order:

N049503

Yreka Carnegie Library, S1894-07-05A Project:

ANALYTICAL QC SUMMARY REPORT

TestCode: 8260SOIL

H Holding times for preparation or analysis exceeded

Spike/Surrogate outside of limits due to matrix interference

Sample ID: P220219MB2	SampType: MBLK	TestCod	TestCode: 8260SOIL			Prep Date:			RunNo: 160		
Client ID: PBS	Batch ID: P22VS021	TestN	o: EPA 8260 I	3		Analysis Da	te: 2/19/20	22	SeqNo: 453	39807	
Analyte	Result	PQL	SPK value	SPK Ref Val	%REC	LowLimit	HighLimit	RPD Ref Val	%RPD	RPDLimit	Qual
Surr: Toluene-d8	55 000		50.00		110	80	120				

Qualifiers:

- B Analyte detected in the associated Method Blank
- ND Not Detected at the Reporting Limit
- DO Surrogate Diluted Out

- RPD outside accepted recovery limits

Calculations are based on raw values

NEVADA | P:702.307.2659 F:702.307.2691 3151 W. Post Rd., Las Vegas, NV 89118

- Value above quantitation range

CALIFORNIA | P:562.219.7435 F:562.219.7436 11110 Artesia Blvd., Ste B, Cerritos, CA 90703 ELAP Cert 2921 **EPA ID CA01638**

ELAP Cert 2676 | NV Cert NV00922 ORELAP/NELAP Cert 4046

Work Order: N049503

Yreka Carnegie Library, S1894-07-05A Project:

ANALYTICAL QC SUMMARY REPORT

TestCode: 8260SOIL

Sample ID: P220228LCS	SampType: LCS	TestCod	de: 8260SOIL	Units: µg/Kg		Prep Da	te:		RunNo: 160		_
Client ID: LCSS	Batch ID: P22VS026	TestN	lo: EPA 8260 E	3		Analysis Da	te: 2/28/20	22	SeqNo: 454	16742	
Analyte	Result	PQL	SPK value	SPK Ref Val	%REC	LowLimit	HighLimit	RPD Ref Val	%RPD	RPDLimit	Qual
1,1,1,2-Tetrachloroethane	47.740	5.0	40.00	0	119	71	132				
1,1,1-Trichloroethane	48.000	5.0	40.00	0	120	76	139				
1,1,2,2-Tetrachloroethane	47.110	5.0	40.00	0	118	74	123				
1,1,2-Trichloroethane	43.520	5.0	40.00	0	109	78	118				
1,1-Dichloroethane	46.150	5.0	40.00	0	115	73	129				
1,1-Dichloroethene	42.650	5.0	40.00	0	107	68	127				
1,1-Dichloropropene	46.980	5.0	40.00	0	117	80	133				
1,2,3-Trichlorobenzene	47.010	5.0	40.00	0	118	79	120				
1,2,3-Trichloropropane	45.310	5.0	40.00	0	113	76	127				
1,2,4-Trichlorobenzene	47.520	5.0	40.00	0	119	78	120				
1,2,4-Trimethylbenzene	46.360	5.0	40.00	0	116	80	125				
1,2-Dibromo-3-chloropropane	42.620	10	40.00	0	107	60	132				
1,2-Dibromoethane	45.910	5.0	40.00	0	115	69	132				
1,2-Dichlorobenzene	45.500	5.0	40.00	0	114	80	120				
1,2-Dichloroethane	45.900	5.0	40.00	0	115	74	125				
1,2-Dichloropropane	45.600	5.0	40.00	0	114	78	120				
1,3,5-Trimethylbenzene	46.510	5.0	40.00	0	116	80	127				
1,3-Dichlorobenzene	45.690	5.0	40.00	0	114	80	120				
1,3-Dichloropropane	46.450	5.0	40.00	0	116	80	120				
1,4-Dichlorobenzene	44.760	5.0	40.00	0	112	80	120				
2,2-Dichloropropane	52.770	5.0	40.00	0	132	57	158				
2-Butanone	470.550	50	400.0	0	118	44	162				
2-Chlorotoluene	45.240	5.0	40.00	0	113	80	121				
4-Chlorotoluene	47.890	5.0	40.00	0	120	80	123				
4-Isopropyltoluene	48.130	5.0	40.00	0	120	78	125				
Benzene	47.200	5.0	40.00	0	118	80	120				
Bromobenzene	46.000	5.0	40.00	0	115	80	120				
Bromodichloromethane	48.920	5.0	40.00	0	122	72	123				
Bromoform	44.700	5.0	40.00	0	112	68	129				
Bromomethane	40.140	5.0	40.00	0	100	42	155				

Qualifiers:

- B Analyte detected in the associated Method Blank
- ND Not Detected at the Reporting Limit
- DO Surrogate Diluted Out

- Value above quantitation range
- RPD outside accepted recovery limits

Calculations are based on raw values

CALIFORNIA | P:562.219.7435 F:562.219.7436 11110 Artesia Blvd., Ste B, Cerritos, CA 90703 ELAP Cert 2921 EPA ID CA01638

- H Holding times for preparation or analysis exceeded
- Spike/Surrogate outside of limits due to matrix interference

Work Order: N049503

Yreka Carnegie Library, S1894-07-05A Project:

ANALYTICAL QC SUMMARY REPORT

TestCode: 8260SOIL

Sample ID: P220228LCS	SampType: LCS	TestCod	de: 8260SOIL	Units: µg/Kg		Prep Da	te:		RunNo: 160	503	
Client ID: LCSS	Batch ID: P22VS026	TestN	lo: EPA 8260	3		Analysis Da	te: 2/28/20	22	SeqNo: 454	6742	
Analyte	Result	PQL	SPK value	SPK Ref Val	%REC	LowLimit	HighLimit	RPD Ref Val	%RPD	RPDLimit	Qual
Carbon tetrachloride	44.550	5.0	40.00	0	111	68	146				
Chlorobenzene	46.460	5.0	40.00	0	116	80	120				
Chloroethane	42.990	5.0	40.00	0	107	55	143				
Chloroform	46.810	5.0	40.00	0	117	76	128				
Chloromethane	46.200	5.0	40.00	0	116	60	132				
cis-1,2-Dichloroethene	44.350	5.0	40.00	0	111	74	122				
cis-1,3-Dichloropropene	47.550	5.0	40.00	0	119	77	126				
Dibromochloromethane	48.690	5.0	40.00	0	122	76	124				
Dibromomethane	47.680	5.0	40.00	0	119	74	121				
Dichlorodifluoromethane	48.120	5.0	40.00	0	120	44	140				
Ethylbenzene	47.160	5.0	40.00	0	118	80	121				
Freon-113	45.900	5.0	40.00	0	115	57	151				
Hexachlorobutadiene	43.670	5.0	40.00	0	109	75	126				
Isopropylbenzene	46.740	5.0	40.00	0	117	80	124				
m,p-Xylene	93.670	10	80.00	0	117	68	147				
Methylene chloride	45.510	5.0	40.00	0	114	66	124				
MTBE	48.410	5.0	40.00	0	121	63	131				
n-Butylbenzene	46.120	5.0	40.00	0	115	80	138				
n-Propylbenzene	46.280	5.0	40.00	0	116	80	128				
Naphthalene	46.230	5.0	40.00	0	116	63	123				
o-Xylene	47.610	5.0	40.00	0	119	80	120				
sec-Butylbenzene	47.030	5.0	40.00	0	118	78	128				
Styrene	47.220	5.0	40.00	0	118	80	120				
tert-Butylbenzene	47.230	5.0	40.00	0	118	73	134				
Tetrachloroethene	46.160	5.0	40.00	0	115	75	129				
Toluene	46.240	5.0	40.00	0	116	80	120				
trans-1,2-Dichloroethene	44.040	5.0	40.00	0	110	70	124				
Trichloroethene	48.140	5.0	40.00	0	120	80	123				
Trichlorofluoromethane	45.610	5.0	40.00	0	114	67	151				
Vinyl chloride	43.270	5.0	40.00	0	108	58	141				

Qualifiers:

- B Analyte detected in the associated Method Blank
- ND Not Detected at the Reporting Limit
- DO Surrogate Diluted Out

- Value above quantitation range
- RPD outside accepted recovery limits

Calculations are based on raw values

NEVADA | P:702.307.2659 F:702.307.2691 3151 W. Post Rd., Las Vegas, NV 89118 ELAP Cert 2676 | NV Cert NV00922 ORELAP/NELAP Cert 4046



CALIFORNIA | P:562.219.7435 F:562.219.7436 11110 Artesia Blvd., Ste B, Cerritos, CA 90703 ELAP Cert 2921 EPA ID CA01638

H Holding times for preparation or analysis exceeded

Spike/Surrogate outside of limits due to matrix interference

Work Order:

N049503

Yreka Carnegie Library, S1894-07-05A Project:

ANALYTICAL QC SUMMARY REPORT

TestCode: 8260SOIL

Sample ID: P220228LCS	SampType: LCS	TestCode:	8260SOIL	Units: µg/Kg		Prep Da	te:		RunNo: 160	0503	
Client ID: LCSS	Batch ID: P22VS026	TestNo:	EPA 8260E	3		Analysis Da	te: 2/28/20	22	SeqNo: 454	16742	
Analyte	Result	PQL S	SPK value	SPK Ref Val	%REC	LowLimit	HighLimit	RPD Ref Val	%RPD	RPDLimit	Qual
Surr: 1,2-Dichloroethane-d4	52.510		50.00		105	62	165				
Surr: 4-Bromofluorobenzene	53.220		50.00		106	71	125				
Surr: Dibromofluoromethane	49.630		50.00		99.3	74	143				
Surr: Toluene-d8	52.870		50.00		106	80	120				
Sample ID: P220228MB3	SampType: MBLK	TestCode:	8260SOIL	Units: µg/Kg		Prep Da	te:		RunNo: 160	0503	
Client ID: PBS	Batch ID: P22VS026	TestNo:	EPA 8260E	3		Analysis Da	te: 2/28/20	22	SeqNo: 454	16743	
Analyte	Result	PQL S	SPK value	SPK Ref Val	%REC	LowLimit	HighLimit	RPD Ref Val	%RPD	RPDLimit	Qual
1,1,1,2-Tetrachloroethane	ND	5.0									
1,1,1-Trichloroethane	ND	5.0									
1,1,2,2-Tetrachloroethane	ND	5.0									
1,1,2-Trichloroethane	ND	5.0									
1,1-Dichloroethane	ND	5.0									
1,1-Dichloroethene	ND	5.0									
1,1-Dichloropropene	ND	5.0									
1,2,3-Trichlorobenzene	ND	5.0									
1,2,3-Trichloropropane	ND	5.0									
1,2,4-Trichlorobenzene	ND	5.0									
1,2,4-Trimethylbenzene	ND	5.0									
1,2-Dibromo-3-chloropropane	ND	10									
1,2-Dibromoethane	ND	5.0									
1,2-Dichlorobenzene	ND	5.0									
1,2-Dichloroethane	ND	5.0									
1,2-Dichloropropane	ND	5.0									
1,3,5-Trimethylbenzene	ND	5.0									
1,3-Dichlorobenzene	ND	5.0									
1,3-Dichloropropane	ND	5.0									
1,4-Dichlorobenzene	ND	5.0									
2,2-Dichloropropane	ND	5.0									

Qualifiers:

- B Analyte detected in the associated Method Blank
- ND Not Detected at the Reporting Limit
- DO Surrogate Diluted Out

- Value above quantitation range
- RPD outside accepted recovery limits

Calculations are based on raw values

CALIFORNIA | P:562.219.7435 F:562.219.7436 11110 Artesia Blvd., Ste B, Cerritos, CA 90703 ELAP Cert 2921 EPA ID CA01638

- H Holding times for preparation or analysis exceeded
- Spike/Surrogate outside of limits due to matrix interference

Work Order:

Yreka Carnegie Library, S1894-07-05A Project:

ANALYTICAL QC SUMMARY REPORT

TestCode: 8260SOIL

Sample ID: P220228MB3	SampType: MBLK	TestCod	e: 8260SOIL	Units: µg/Kg		Prep Da	ite:		RunNo: 160	0503	
Client ID: PBS	Batch ID: P22VS026	TestN	o: EPA 8260 I	В		Analysis Da	ite: 2/28/20	22	SeqNo: 454	16743	
Analyte	Result	PQL	SPK value	SPK Ref Val	%REC	LowLimit	HighLimit	RPD Ref Val	%RPD	RPDLimit	Qual
2-Butanone	ND	50									
2-Chlorotoluene	ND	5.0									
4-Chlorotoluene	ND	5.0									
4-Isopropyltoluene	ND	5.0									
Benzene	ND	5.0									
Bromobenzene	ND	5.0									
Bromodichloromethane	ND	5.0									
Bromoform	ND	5.0									
Bromomethane	ND	5.0									
Carbon tetrachloride	ND	5.0									
Chlorobenzene	ND	5.0									
Chloroethane	ND	5.0									
Chloroform	ND	5.0									
Chloromethane	ND	5.0									
cis-1,2-Dichloroethene	ND	5.0									
cis-1,3-Dichloropropene	ND	5.0									
Dibromochloromethane	ND	5.0									
Dibromomethane	ND	5.0									
Dichlorodifluoromethane	ND	5.0									
Ethylbenzene	ND	5.0									
Freon-113	ND	5.0									
Hexachlorobutadiene	ND	5.0									
Isopropylbenzene	ND	5.0									
m,p-Xylene	ND	10									
Methylene chloride	ND	5.0									
MTBE	ND	5.0									
n-Butylbenzene	ND	5.0									
n-Propylbenzene	ND	5.0									
Naphthalene	ND	5.0									
o-Xylene	ND	5.0									

Qualifiers:

- B Analyte detected in the associated Method Blank
- ND Not Detected at the Reporting Limit
- DO Surrogate Diluted Out

- Value above quantitation range
- RPD outside accepted recovery limits

Calculations are based on raw values

"Serving Clients with Passion and Professionalism"

CALIFORNIA | P:562.219.7435 F:562.219.7436 11110 Artesia Blvd., Ste B, Cerritos, CA 90703 ELAP Cert 2921 EPA ID CA01638

- H Holding times for preparation or analysis exceeded
- Spike/Surrogate outside of limits due to matrix interference

Work Order:

Yreka Carnegie Library, S1894-07-05A Project:

ANALYTICAL QC SUMMARY REPORT

TestCode: 8260SOIL

Sample ID: P220228MB3	SampType: MBLK	TestCo	de: 8260SOIL	Units: µg/Kg		Prep Da	te:		RunNo: 160	503	
Client ID: PBS	Batch ID: P22VS026	Test	lo: EPA 8260 I	3		Analysis Da	te: 2/28/20	22	SeqNo: 454	6743	
Analyte	Result	PQL	SPK value	SPK Ref Val	%REC	LowLimit	HighLimit	RPD Ref Val	%RPD	RPDLimit	Qual
sec-Butylbenzene	ND	5.0									
Styrene	ND	5.0									
tert-Butylbenzene	ND	5.0									
Tetrachloroethene	ND	5.0									
Toluene	ND	5.0									
trans-1,2-Dichloroethene	ND	5.0									
Trichloroethene	ND	5.0									
Trichlorofluoromethane	ND	5.0									
Vinyl chloride	ND	5.0									
Surr: 1,2-Dichloroethane-d4	51.720		50.00		103	62	165				
Surr: 4-Bromofluorobenzene	49.420		50.00		98.8	71	125				
Surr: Dibromofluoromethane	51.770		50.00		104	74	143				
Surr: Toluene-d8	53.140		50.00		106	80	120				
Sample ID: N049507-001CMS	SampType: MS	TestCo	de: 8260SOIL	Units: µg/Kg		Prep Da	te:		RunNo: 160	503	
Client ID: ZZZZZZ	Batch ID: P22VS026	Test	lo: EPA 8260 I	3		Analysis Da	te: 3/1/202	2	SeqNo: 454	6746	
Analyte	Result	PQL	SPK value	SPK Ref Val	%REC	LowLimit	HighLimit	RPD Ref Val	%RPD	RPDLimit	Qua
1,1,1,2-Tetrachloroethane	55.920	5.0	40.00	0	140	48	152				
		5.0	40.00	0	124	42	175				
1,1,1-Trichloroethane	49.460	5.0									
	49.460 65.890	5.0	40.00	0	165	26	179				
1,1,2,2-Tetrachloroethane				0 0	165 145	26 29	179 188				
1,1,2,2-Tetrachloroethane 1,1,2-Trichloroethane	65.890	5.0	40.00								
1,1,2,2-Tetrachloroethane 1,1,2-Trichloroethane 1,1-Dichloroethane	65.890 57.870	5.0 5.0	40.00 40.00	0	145	29	188				
1,1,1-Trichloroethane 1,1,2,2-Tetrachloroethane 1,1,2-Trichloroethane 1,1-Dichloroethane 1,1-Dichloroethene 1,1-Dichloropropene	65.890 57.870 53.510	5.0 5.0 5.0	40.00 40.00 40.00	0	145 134	29 41	188 166				

Qualifiers:

1,2,3-Trichloropropane

1,2,4-Trichlorobenzene

1,2,4-Trimethylbenzene

1,2-Dibromo-3-chloropropane

- B Analyte detected in the associated Method Blank
- ND Not Detected at the Reporting Limit
- DO Surrogate Diluted Out

Value above quantitation range

40.00

40.00

40.00

40.00

- RPD outside accepted recovery limits
 - Calculations are based on raw values
 - NEVADA | P:702.307.2659 F:702.307.2691

0

0

0

0

159

97.1

123

158

- Holding times for preparation or analysis exceeded
- Spike/Surrogate outside of limits due to matrix interference

S



5.0

5.0

5.0

10

63.660

38.840

49.000

63.170

62

41

54

44

156

145

139

171

Work Order: N049503

Yreka Carnegie Library, S1894-07-05A Project:

ANALYTICAL QC SUMMARY REPORT

TestCode: 8260SOIL

Sample ID: N049507-001CMS	SampType: MS	TestCod	de: 8260SOIL	Units: µg/Kg		Prep Da	te:		RunNo: 160	0503	
Client ID: ZZZZZZ	Batch ID: P22VS026	TestN	lo: EPA 8260 E	3		Analysis Da	te: 3/1/202	2	SeqNo: 454	16746	
Analyte	Result	PQL	SPK value	SPK Ref Val	%REC	LowLimit	HighLimit	RPD Ref Val	%RPD	RPDLimit	Qual
1,2-Dibromoethane	51.030	5.0	40.00	0	128	48	174				
1,2-Dichlorobenzene	54.680	5.0	40.00	0	137	64	130				S
1,2-Dichloroethane	49.260	5.0	40.00	0	123	52	160				
1,2-Dichloropropane	53.760	5.0	40.00	0	134	54	146				
1,3,5-Trimethylbenzene	54.720	5.0	40.00	0	137	54	138				
1,3-Dichlorobenzene	57.100	5.0	40.00	0	143	62	125				S
1,3-Dichloropropane	57.130	5.0	40.00	0	143	68	142				S
1,4-Dichlorobenzene	54.820	5.0	40.00	0	137	63	126				S
2,2-Dichloropropane	43.680	5.0	40.00	0	109	27	193				
2-Butanone	320.750	50	400.0	0	80.2	16	229				
2-Chlorotoluene	44.110	5.0	40.00	0	110	59	135				
4-Chlorotoluene	44.690	5.0	40.00	0	112	61	134				
4-Isopropyltoluene	48.090	5.0	40.00	0	120	45	137				
Benzene	53.880	5.0	40.00	0	135	56	141				
Bromobenzene	63.980	5.0	40.00	0	160	64	131				S
Bromodichloromethane	55.740	5.0	40.00	0	139	52	148				
Bromoform	49.900	5.0	40.00	0	125	54	156				
Bromomethane	56.280	5.0	40.00	0	141	28	166				
Carbon tetrachloride	47.450	5.0	40.00	0	119	45	162				
Chlorobenzene	48.130	5.0	40.00	0	120	63	128				
Chloroethane	58.380	5.0	40.00	0	146	4	182				
Chloroform	54.080	5.0	40.00	0	135	45	165				
Chloromethane	63.090	5.0	40.00	0	158	33	162				
cis-1,2-Dichloroethene	51.300	5.0	40.00	0	128	50	152				
cis-1,3-Dichloropropene	52.790	5.0	40.00	0	132	53	158				
Dibromochloromethane	64.610	5.0	40.00	0	162	59	150				S
Dibromomethane	56.260	5.0	40.00	0	141	54	155				
Dichlorodifluoromethane	52.420	5.0	40.00	0	131	28	152				
Ethylbenzene	54.190	5.0	40.00	0	135	60	132				S
Freon-113	56.120	5.0	40.00	0	140	26	181				

Qualifiers:

- B Analyte detected in the associated Method Blank
- ND Not Detected at the Reporting Limit
- DO Surrogate Diluted Out

- Value above quantitation range
- RPD outside accepted recovery limits

Calculations are based on raw values

CALIFORNIA | P:562.219.7435 F:562.219.7436

- H Holding times for preparation or analysis exceeded
- Spike/Surrogate outside of limits due to matrix interference

Work Order: N049503

Yreka Carnegie Library, S1894-07-05A Project:

ANALYTICAL QC SUMMARY REPORT

TestCode: 8260SOIL

H Holding times for preparation or analysis exceeded

Spike/Surrogate outside of limits due to matrix interference

Sample ID: N049507-001CMS	SampType: MS	TestCod	de: 8260SOIL	Units: µg/Kg		Prep Da	te:		RunNo: 160	0503	
Client ID: ZZZZZZ	Batch ID: P22VS026	TestN	lo: EPA 8260 I	3		Analysis Da	te: 3/1/202	2	SeqNo: 454	16746	
Analyte	Result	PQL	SPK value	SPK Ref Val	%REC	LowLimit	HighLimit	RPD Ref Val	%RPD	RPDLimit	Qual
Hexachlorobutadiene	25.390	5.0	40.00	0	63.5	31	142				
Isopropylbenzene	46.460	5.0	40.00	0	116	50	138				
m,p-Xylene	92.810	10	80.00	0	116	57	142				
Methylene chloride	55.810	5.0	40.00	0	140	46	154				
MTBE	76.470	5.0	40.00	0	191	52	165				S
n-Butylbenzene	33.140	5.0	40.00	0	82.8	42	152				
n-Propylbenzene	69.900	5.0	40.00	0	175	53	140				S
Naphthalene	47.220	5.0	40.00	0	118	37	158				
o-Xylene	44.300	5.0	40.00	0	111	59	130				
sec-Butylbenzene	38.710	5.0	40.00	0	96.8	48	137				
Styrene	50.040	5.0	40.00	0	125	60	133				
tert-Butylbenzene	42.840	5.0	40.00	0	107	49	139				
Tetrachloroethene	43.330	5.0	40.00	0	108	50	141				
Toluene	51.590	5.0	40.00	0	129	47	148				
trans-1,2-Dichloroethene	52.240	5.0	40.00	0	131	43	151				
Trichloroethene	53.050	5.0	40.00	0	133	25	184				
Trichlorofluoromethane	56.110	5.0	40.00	0	140	31	186				
Vinyl chloride	55.070	5.0	40.00	0	138	28	174				
Surr: 1,2-Dichloroethane-d4	57.520		50.00		115	62	165				
Surr: 4-Bromofluorobenzene	49.450		50.00		98.9	71	125				
Surr: Dibromofluoromethane	54.150		50.00		108	74	143				
Surr: Toluene-d8	50.980		50.00		102	80	120				

Sample ID: N049507-001CMSD	SampType: MSD	TestCoo	le: 8260SOIL	Units: µg/Kg		Prep Dat	e:		RunNo: 160	503	
Client ID: ZZZZZZ	Batch ID: P22VS026	TestN	lo: EPA 8260 E	3		Analysis Dat	te: 3/1/202	2	SeqNo: 454	16747	
Analyte	Result	PQL	SPK value	SPK Ref Val	%REC	LowLimit	HighLimit	RPD Ref Val	%RPD	RPDLimit	Qual
1,1,1,2-Tetrachloroethane	48.210	5.0	40.00	0	121	48	152	55.92	14.8	20	
1,1,1-Trichloroethane	50.070	5.0	40.00	0	125	42	175	49.46	1.23	20	
1,1,2,2-Tetrachloroethane	65.800	5.0	40.00	0	164	26	179	65.89	0.137	20	

Qualifiers:

- B Analyte detected in the associated Method Blank
- ND Not Detected at the Reporting Limit
- DO Surrogate Diluted Out

- Value above quantitation range
- RPD outside accepted recovery limits

Calculations are based on raw values

NEVADA | P:702.307.2659 F:702.307.2691 3151 W. Post Rd., Las Vegas, NV 89118 ELAP Cert 2676 | NV Cert NV00922 ORELAP/NELAP Cert 4046



ELAP Cert 2921 **EPA ID CA01638**

Work Order: N049503

Project: Yreka Carnegie Library, S1894-07-05A

ANALYTICAL QC SUMMARY REPORT

TestCode: 8260SOIL

Sample ID: N049507-001CMSD Client ID: ZZZZZZ	SampType: MSD Batch ID: P22VS026	TestCode: 8260SOIL Units: μg/Kg Prep Date: 1026 TestNo: EPA 8260B Analysis Date: 3/1/2022						RunNo: 160 SegNo: 454			
						·			,		
Analyte	Result	PQL	SPK value	SPK Ref Val	%REC	LowLimit	HighLimit	RPD Ref Val	%RPD	RPDLimit	Qual
1,1,2-Trichloroethane	52.630	5.0	40.00	0	132	29	188	57.87	9.48	20	
1,1-Dichloroethane	52.730	5.0	40.00	0	132	41	166	53.51	1.47	20	
1,1-Dichloroethene	51.150	5.0	40.00	0	128	36	161	53.38	4.27	20	
1,1-Dichloropropene	44.480	5.0	40.00	0	111	51	157	48.11	7.84	20	
1,2,3-Trichlorobenzene	31.180	5.0	40.00	0	78.0	41	151	35.89	14.0	20	
1,2,3-Trichloropropane	57.520	5.0	40.00	0	144	62	156	63.66	10.1	20	
1,2,4-Trichlorobenzene	32.130	5.0	40.00	0	80.3	41	145	38.84	18.9	20	
1,2,4-Trimethylbenzene	44.570	5.0	40.00	0	111	54	139	49.00	9.47	20	
1,2-Dibromo-3-chloropropane	51.280	10	40.00	0	128	44	171	63.17	20.8	20	R
1,2-Dibromoethane	48.280	5.0	40.00	0	121	48	174	51.03	5.54	20	
1,2-Dichlorobenzene	45.790	5.0	40.00	0	114	64	130	54.68	17.7	20	
1,2-Dichloroethane	50.120	5.0	40.00	0	125	52	160	49.26	1.73	20	
1,2-Dichloropropane	50.560	5.0	40.00	0	126	54	146	53.76	6.13	20	
1,3,5-Trimethylbenzene	47.290	5.0	40.00	0	118	54	138	54.72	14.6	20	
1,3-Dichlorobenzene	47.340	5.0	40.00	0	118	62	125	57.10	18.7	20	
1,3-Dichloropropane	54.360	5.0	40.00	0	136	68	142	57.13	4.97	20	
1,4-Dichlorobenzene	45.680	5.0	40.00	0	114	63	126	54.82	18.2	20	
2,2-Dichloropropane	46.270	5.0	40.00	0	116	27	193	43.68	5.76	20	
2-Butanone	343.490	50	400.0	0	85.9	16	229	320.8	6.85	20	
2-Chlorotoluene	44.750	5.0	40.00	0	112	59	135	44.11	1.44	20	
4-Chlorotoluene	45.500	5.0	40.00	0	114	61	134	44.69	1.80	20	
4-Isopropyltoluene	40.120	5.0	40.00	0	100	45	137	48.09	18.1	20	
Benzene	49.370	5.0	40.00	0	123	56	141	53.88	8.74	20	
Bromobenzene	53.440	5.0	40.00	0	134	64	131	63.98	18.0	20	S
Bromodichloromethane	50.600	5.0	40.00	0	127	52	148	55.74	9.67	20	
Bromoform	46.430	5.0	40.00	0	116	54	156	49.90	7.20	20	
Bromomethane	51.030	5.0	40.00	0	128	28	166	56.28	9.78	20	
Carbon tetrachloride	44.520	5.0	40.00	0	111	45	162	47.45	6.37	20	
Chlorobenzene	43.000	5.0	40.00	0	108	63	128	48.13	11.3	20	
Chloroethane	52.040	5.0	40.00	0	130	4	182	58.38	11.5	20	

Qualifiers:

- B Analyte detected in the associated Method Blank
- ND Not Detected at the Reporting Limit
- DO Surrogate Diluted Out

- E Value above quantitation range
- R RPD outside accepted recovery limits

Calculations are based on raw values

CALIFORNIA | P:562.219.7435 F:562.219.7436 11110 Artesia Blvd., Ste B, Cerritos, CA 90703 ELAP Cert 2921 "EPA ID CA01638

- H Holding times for preparation or analysis exceeded
- S Spike/Surrogate outside of limits due to matrix interference

Work Order: N049503

Yreka Carnegie Library, S1894-07-05A Project:

ANALYTICAL QC SUMMARY REPORT

TestCode: 8260SOIL

Sample ID: N049507-001CMSD	SampType: MSD	TestCo	de: 8260SOIL	Units: µg/Kg		RunNo: 160	0503				
Client ID: ZZZZZZ	Batch ID: P22VS026	Test	No: EPA 8260 I	3		Analysis Da	te: 3/1/202	2	SeqNo: 454	46747	
Analyte	Result	PQL	SPK value	SPK Ref Val	%REC	LowLimit	HighLimit	RPD Ref Val	%RPD	RPDLimit	Qual
Chloroform	51.160	5.0	40.00	0	128	45	165	54.08	5.55	20	
Chloromethane	58.180	5.0	40.00	0	145	33	162	63.09	8.10	20	
cis-1,2-Dichloroethene	50.390	5.0	40.00	0	126	50	152	51.30	1.79	20	
cis-1,3-Dichloropropene	46.990	5.0	40.00	0	117	53	158	52.79	11.6	20	
Dibromochloromethane	55.550	5.0	40.00	0	139	59	150	64.61	15.1	20	
Dibromomethane	54.410	5.0	40.00	0	136	54	155	56.26	3.34	20	
Dichlorodifluoromethane	57.280	5.0	40.00	0	143	28	152	52.42	8.86	20	
Ethylbenzene	45.070	5.0	40.00	0	113	60	132	54.19	18.4	20	
Freon-113	46.280	5.0	40.00	0	116	26	181	56.12	19.2	20	
Hexachlorobutadiene	21.590	5.0	40.00	0	54.0	31	142	25.39	16.2	20	
Isopropylbenzene	46.920	5.0	40.00	0	117	50	138	46.46	0.985	20	
m,p-Xylene	83.890	10	80.00	0	105	57	142	92.81	10.1	20	
Methylene chloride	56.490	5.0	40.00	0	141	46	154	55.81	1.21	20	
MTBE	64.810	5.0	40.00	0	162	52	165	76.47	16.5	20	
n-Butylbenzene	30.750	5.0	40.00	0	76.9	42	152	33.14	7.48	20	
n-Propylbenzene	49.760	5.0	40.00	0	124	53	140	69.90	33.7	20	R
Naphthalene	40.600	5.0	40.00	0	102	37	158	47.22	15.1	20	
o-Xylene	41.740	5.0	40.00	0	104	59	130	44.30	5.95	20	
sec-Butylbenzene	37.980	5.0	40.00	0	95.0	48	137	38.71	1.90	20	
Styrene	42.700	5.0	40.00	0	107	60	133	50.04	15.8	20	
tert-Butylbenzene	43.550	5.0	40.00	0	109	49	139	42.84	1.64	20	
Tetrachloroethene	42.370	5.0	40.00	0	106	50	141	43.33	2.24	20	
Toluene	44.780	5.0	40.00	0	112	47	148	51.59	14.1	20	
trans-1,2-Dichloroethene	49.210	5.0	40.00	0	123	43	151	52.24	5.97	20	
Trichloroethene	45.370	5.0	40.00	0	113	25	184	53.05	15.6	20	
Trichlorofluoromethane	49.640	5.0	40.00	0	124	31	186	56.11	12.2	20	
Vinyl chloride	52.170	5.0	40.00	0	130	28	174	55.07	5.41	20	
Surr: 1,2-Dichloroethane-d4	62.050		50.00		124	62	165		0		
Surr: 4-Bromofluorobenzene	46.290		50.00		92.6	71	125		0		
Surr: Dibromofluoromethane	56.870		50.00		114	74	143		0		

Qualifiers:

- B Analyte detected in the associated Method Blank
- ND Not Detected at the Reporting Limit
- DO Surrogate Diluted Out

- Value above quantitation range
- RPD outside accepted recovery limits

Calculations are based on raw values

CALIFORNIA | P:562.219.7435 F:562.219.7436 11110 Artesia Blvd., Ste B, Cerritos, CA 90703 ELAP Cert 2921 EPA ID CA01638

- H Holding times for preparation or analysis exceeded
- Spike/Surrogate outside of limits due to matrix interference

Work Order:

N049503

Yreka Carnegie Library, S1894-07-05A Project:

ANALYTICAL QC SUMMARY REPORT

TestCode: 8260SOIL

Sample ID: N049507-001CMSD	SampType: MSD	TestCode	TestCode: 8260SOIL Units: µg/Kg Prep Date:				te:		RunNo: 160	503	
Client ID: ZZZZZZ	Batch ID: P22VS026	TestNo	EPA 8260E	3		Analysis Da	te: 3/1/202	2	SeqNo: 454	16747	
Analyte	Result	PQL	SPK value	SPK Ref Val	%REC	LowLimit	HighLimit	RPD Ref Val	%RPD	RPDLimit	Qual
Surr: Toluene-d8	50.200		50.00		100	80	120		0		

Qualifiers:

- B Analyte detected in the associated Method Blank
- ND Not Detected at the Reporting Limit
- DO Surrogate Diluted Out

- Value above quantitation range
- RPD outside accepted recovery limits
 - Calculations are based on raw values



CALIFORNIA | P:562.219.7435 F:562.219.7436 11110 Artesia Blvd., Ste B, Cerritos, CA 90703 ELAP Cert 2921 **EPA ID CA01638**

- H Holding times for preparation or analysis exceeded
- Spike/Surrogate outside of limits due to matrix interference

Work Order:

N049503

Yreka Carnegie Library, S1894-07-05A Project:

ANALYTICAL QC SUMMARY REPORT

TestCode: HC_S_SEMI

Sample ID: MB-91561	SampType: MBLK	TestCode: HC_S_SEMI Units: mg/Kg Prep Date: 2/18/2022	RunNo: 160341
Client ID: PBS	Batch ID: 91561	TestNo: EPA 8015B(M EPA 3550B Analysis Date: 2/18/2022	SeqNo: 4610008
Analyte	Result	PQL SPK value SPK Ref Val %REC LowLimit HighLimit RPD Ref Val	%RPD RPDLimit Qual
T/R Hydrocarbons: C9-C18	ND	10	
Sample ID: MB2-91561	SampType: MBLK	TestCode: HC_S_SEMI Units: mg/Kg Prep Date: 2/18/2022	RunNo: 160341
Client ID: PBS	Batch ID: 91561	TestNo: EPA 8015B(M EPA 3550B Analysis Date: 2/18/2022	SeqNo: 4610009
Analyte	Result	PQL SPK value SPK Ref Val %REC LowLimit HighLimit RPD Ref Val	%RPD RPDLimit Qual
T/R Hydrocarbons: C9-C18	ND	10	
Sample ID: N049503-002A-DUP	SampType: DUP	TestCode: HC_S_SEMI Units: mg/Kg Prep Date: 2/18/2022	RunNo: 160341
Sample ID: N049503-002A-DUP Client ID: ZZZZZZ	SampType: DUP Batch ID: 91561	TestCode: HC_S_SEMI Units: mg/Kg Prep Date: 2/18/2022 TestNo: EPA 8015B(M EPA 3550B Analysis Date: 2/19/2022	RunNo: 160341 SeqNo: 4610013
· '	1 71		
Client ID: ZZZZZZ	Batch ID: 91561	TestNo: EPA 8015B(M EPA 3550B Analysis Date: 2/19/2022	SeqNo: 4610013
Client ID: ZZZZZZ Analyte	Batch ID: 91561 Result	TestNo: EPA 8015B(M EPA 3550B Analysis Date: 2/19/2022 PQL SPK value SPK Ref Val %REC LowLimit HighLimit RPD Ref Val	SeqNo: 4610013 %RPD RPDLimit Qual
Client ID: ZZZZZZ Analyte T/R Hydrocarbons: C9-C18	Batch ID: 91561 Result ND	TestNo: EPA 8015B(M EPA 3550B Analysis Date: 2/19/2022 PQL SPK value SPK Ref Val %REC LowLimit HighLimit RPD Ref Val 10 0	SeqNo: 4610013 %RPD RPDLimit Qual 0 0
Client ID: ZZZZZZ Analyte T/R Hydrocarbons: C9-C18 Sample ID: N049503-004A-DUP	Batch ID: 91561 Result ND SampType: DUP	TestNo: EPA 8015B(M EPA 3550B Analysis Date: 2/19/2022 PQL SPK value SPK Ref Val %REC LowLimit HighLimit RPD Ref Val 10 TestCode: HC_S_SEMI Units: mg/Kg Prep Date: 2/18/2022	SeqNo: 4610013 %RPD RPDLimit Qual 0 0 RunNo: 160341

Qualifiers:

- B Analyte detected in the associated Method Blank
- ND Not Detected at the Reporting Limit
- DO Surrogate Diluted Out

- Value above quantitation range
- RPD outside accepted recovery limits
 - Calculations are based on raw values
 - NEVADA | P:702.307.2659 F:702.307.2691
- H Holding times for preparation or analysis exceeded
- Spike/Surrogate outside of limits due to matrix interference

Work Order:

Project:

Analyte

Yreka Carnegie Library, S1894-07-05A

ANALYTICAL QC SUMMARY REPORT

TestCode: HC_S_SEMI

RPDLimit

Qual

Sample ID: MB-91583	SampType: MBLK	TestCode: HC_S_SEMI Units: mg/Kg	Prep Date: 2/21/2022	RunNo: 160368
Client ID: PBS	Batch ID: 91583	TestNo: EPA 8015B(M EPA 3550B	Analysis Date: 2/21/2022	SeqNo: 4610346
Analyte	Result	PQL SPK value SPK Ref Val	%REC LowLimit HighLimit RPD Ref Val	%RPD RPDLimit Qual
T/R Hydrocarbons: C9-C18	ND	10		
Sample ID: MB2-91583	SampType: MBLK	TestCode: HC_S_SEMI Units: mg/Kg	Prep Date: 2/21/2022	RunNo: 160368
Client ID: PBS	Batch ID: 91583	TestNo: EPA 8015B(M EPA 3550B	Analysis Date: 2/21/2022	SeqNo: 4610347

%REC

SPK value SPK Ref Val

T/R Hydrocarbons: C9-C18 ND 10

Result

PQL

Qualifiers:

- B Analyte detected in the associated Method Blank
- ND Not Detected at the Reporting Limit
- DO Surrogate Diluted Out

- RPD outside accepted recovery limits Calculations are based on raw values

 - NEVADA | P:702.307.2659 F:702.307.2691 3151 W. Post Rd., Las Vegas, NV 89118 ELAP Cert 2676 | NV Cert NV00922 ORELAP/NELAP Cert 4046
- Value above quantitation range

Spike/Surrogate outside of limits due to matrix interference

LowLimit HighLimit RPD Ref Val

H Holding times for preparation or analysis exceeded



CHAIN OF CUSTODY RECORD Page // of //

P: 702.307.2659 F: 702.3072691

California: 11060 Artesia Blvd., Ste C, Cerritos, CA 90703 P: 562.219.7435 F: 562.219.7436

www.assetlaboratories.com

Client:	·-		Report to:			Bill to:	1							_							
	Geocon Consultants, Inc	C	Nicole Hastings-	Bethel		Nic	ole Has	tings	-Be	thei			•		DD Requi	rement	1	QAI	JC	Sampe Rece	elpt Condition
Addre	3160 Gold Valley Drive	e, #800	Company: Geocon			Address:								Excel			_	_	<u> </u>		YN
Addres	Rancho Cordova, CA 9	057/2	Email:	.		_	-							Geotra Labsp		┼╬	_	QCB Trans		1. Chilled 2. Headspace	18 - 1
Phone		33142 ·· 	hastings@	<u>geoconino</u>	c.com									Others		10	_	el III	15	3. Container Inta	
Lildise	916-852 - 9118		Address:			Email to:				PO#				Specify	:			/EL IV		4. Seal Present	
Submit	Nicole Hastings-	-Rethel	-	<u> </u>		Phone:				Fax:	_	-		Global	ID:			ulatory cify Stat		5, IR number 6, Method of	13
Title:			Phone:	ax:	-	 			1							_	⊣ `			Cooling	Tre
Signati	Project Manager	1					Matrix		┸			Analys	es Red	queste	d		_			Sample Temp:	900
Signati	11-11111		Sampled By: Nicole Hasting	s-Bethel		Ground _	Sediment	1	8015B	82608	6010B						L			6.	96
Thoragh	authorize ASSET Labs to perform the	2.16.22	I attest to the validity and authenticity of with or intentionally mislebeling the sam considered fraud and may be groungs to	ple location, date or time	thet tempering of collection is	Potable 🔲	Soil	ı)	ene B	(a)	8						П	П	Cou	irier:	
-		egie Library	Signature:	Dete		NPDES _	Other	╣	Sores	帽子	Zi.I							ΙÍ	ک ₃ِ	W Can	50
Project	Number: S1894-07-0		11/1/1/1/1/1/1/	4 2.1	6.22	-	Solid -	<u>'</u>	1,0%	ding ne	8082 Cd. cr. y		-				E I	Type Type	은 Trac	king No.	
Item			100101.0	\		Surface:	 		, DRO,	1 5 1	88 80 150 18				11]]	Aroun.	container iner Type	\ \ 	807	6
No.	Laboratory Work Order No.	Sampl	e ID/Location	Date	Time	Water	Solid	Others	GRO,	A V OC	PCBs Metals (Ē	O G TE	<u> </u>	Remar	ks
_1	N049503-01	B	11-4.5 	2/16/22	858		✓		✓	1	11						E	1 T	d		
_ 2	-02		B1-7	2/16/22	910		✓		V	✓ .	11							(c	1	_	
3	-03	B1	l-19.5	2/16/22	940		✓		✓	/	11					П		\prod	П		
4	-04	В	2-4.5	2/16/22	1007		✓		 	$ \mathbf{v} $	1					П	Π	\prod	П		
5	-05	В	2-5.5	2/16/22	1012		✓		1	✓,	11			П			Π	\prod	Π		
6	-06	В	2-9.5	2/16/22	1014		√		1	7 ,	11									_	
7	-07	B2	2-22.5	2/16/22	1020		√		1	✓,	11						1	\prod			
8	-08	B	2-32	2/16/22	1025		✓		1	7,	11				1				1		
9	-09	В	3-4.5	2/16/22	1034		√		1	7,	11										
10	-10	В	3-6.0	2/16/22	1038	-	1		1	7,	11		\top	i		Ħ	##		T		-
11	-11	В	3-9.5	2/16/22	1040		-				T			+			##		+	HOL	5
12	-12	B3	3-22.5	2/16/22	1048		√		1	✓,	11	_						拠	1		
Relinquist	ed by (Signature and Printed Name)	1111		ignature and Printed Na		The same	2 9	Date / Tin	10 10 10/10		Turn	Around 1	ime (TA	(T)	 -	Specia	al Instru	iction:	—		
	J & J K 7 1 1	NideHistory a	17.22 1158 Ms	CARTIN,	Mung	vOC	1 July 1		58			A < 24			ay TAT	Me	etals	s ca	dmi	ıım	
lalupe na f	ed by (Signature and Printed Name):		Date / Time Received by (S	ignature and Printed Na	(Dig):	•	- · ·	Date / Tin		,	1 _	B = Nex								ckel, zin	c and I
1.17	ECAPETIN //	~ Clust 2	13/22 YOM	nhow K	odny	juez,	YKT	2/	19	lzz	1	C = 2 W D = 3 W				lea			,	J.(OI, 2.111	ا
telinquisi	ed by (Signature and Printed Name):			gnature and Printed Na	me):			Date 7 Tin	IE /	_	┑_	E = Ro∟			lavs	'					}
	,						2	7.38	a	4	TAT	Starts at 8 samples re	AM the	followiin	g day if						
erms				quipment Blanks are billable :								ervatives:	SELVED B	3:00	- 02,		<u></u>	ontaine	Type:	<u> </u>	
t. Regular T/	IT is 5-7 business days, surcharges will apply for ru	ords will be destroyed in 5 years upon submission of ish analysis	7. Terms are net 30								H = H		= HNO3	s-	H ₂ SO ₄	C = 4°C		= Tube		V = VOA P	= Pint
. Custom El	an 24 Hrs = 200% Next Day = 100% 2 We Of formats will be an additional 3% of the total pro	plect price.		bmitted in electronic format. I analysis. TAT and Surcharges v		Laboratrories if hard o	apy of report is ne	eded.			_		= NaOH	T =	Na2S2O3		_	= Jar	$\overline{}$		= Glass
, Aug. 1076 E	AND DESCRIPTION OF PROPERTY OF LEVEL	IV Data Packages. Surcharge applied on total proje	VI MINER	hite = Laboratory C		_					_	vSpedfy: w = Cust	mer's	Conv			M	= Metal		P≂Plastic C	= Can

Please review the checklist below. Any NO signifies non-compliance. Any non-compliance will be noted and must be understood as having an impact on the quality of the data. All tests will be performed as requested regardless of any compliance issues.

If you have any questions of	or further ir	nstruction, pleas	se contact our	Project Coo	rdinator at (702	2) 307-2659.		
Cooler Received/Opened On:	2/18/2022				Workorder:	N049503		
Rep sample Temp (Deg C):	2.9				IR Gun ID:	3		
Temp Blank:	☐ Yes	✓ No						
Carrier name:	Southwest	t Express						
Last 4 digits of Tracking No.:	8036			Packin	g Material Used:	None		
Cooling process:	✓ Ice	☐ Ice Pack	Dry Ice	Other	☐ None			
		<u>Sa</u>	ample Receir	ot Checklis	<u>st</u>			
1. Shipping container/cooler in g	ood conditio	on?			Yes 🗸	No \square	Not Present	
2. Custody seals intact, signed,	dated on shi	ippping container/	cooler?		Yes	No \square	Not Present	✓
3. Custody seals intact on samp	le bottles?				Yes	No \square	Not Present	✓
4. Chain of custody present?					Yes 🗹	No \square		
5. Sampler's name present in Co	OC?				Yes 🗸	No \square		
6. Chain of custody signed when	n relinquishe	ed and received?			Yes 🗹	No 🗌		
7. Chain of custody agrees with	sample labe	els?			Yes 🗹	No 🗌		
8. Samples in proper container/b	oottle?				Yes 🗹	No 🗌		
9. Sample containers intact?					Yes 🗸	No \square		
10. Sufficient sample volume for	indicated te	est?			Yes 🗸	No \square		
11. All samples received within h	nolding time	?			Yes 🗸	No \square		
12. Temperature of rep sample of	or Temp Bla	nk within acceptal	ole limit?		Yes 🗸	No 🗆	NA	
13. Water - VOA vials have zero	headspace	?			Yes	No 🗌	NA	✓
14. Water - pH acceptable upon					Yes	No 🗌	NA	\checkmark
Example: pH > 12 for (CN					\Box	\Box		
15. Did the bottle labels indicate	•				Yes \square	No 🗌		V
16. Were there Non-Conformand Wa	ce issues at as Client not				Yes U	No ☐ No ☐	NA NA	
Comments:								

Checklist Completed By: YR YLJ 2/18/2022

Reviewed By: 2/19/2022

WORK ORDER Summary

20-Apr-22

WorkOrder: N049503

Client ID: GEOCO02

Project: Yreka Carnegie Library, S1894-07-05A

Date Received: 2/18/2022

Comments: Metals cadmium, chromium, nickel, zinc and lead

Sample ID	Client Sample ID	Date Collected	Date Due	Matrix	Test No	Test Name	Hld	MS	Sub	Storage
N049503-001A	B1-4.5	2/16/2022 8:58:00 AM	2/25/2022	Solid	EPA 3050B	SOPREP TOTAL METALS				VS
			2/25/2022		EPA 3546	Microwave Extraction				VS
			2/25/2022		EPA 6010B	TOTAL METALS BY ICP				VS
			2/25/2022		EPA 8015B	DIESEL & MOTOR OIL RANGE ORGANICS BY GC/FID				VS
			2/25/2022		EPA 8015B	GASOLINE RANGE ORGANICS BY GC/FID				VS
			2/25/2022		EPA 8082	PCBs BY GC/ECD				VS
			2/25/2022		EPA 8260B	VOLATILE ORGANIC COMPOUNDS BY GC/MS				VS
			2/25/2022		EPA 8015B(M)	HYDROCARBON CHAIN IDENTIFICATION				VS
			2/25/2022		EPA 3550B	SHAKE-OUT METHOD: EXTRACTABLE FUELS				VS
N049503-002A	B1-7	2/16/2022 9:10:00 AM	2/25/2022		EPA 3050B	SOPREP TOTAL METALS				VS
			2/25/2022		EPA 3546	Microwave Extraction				VS
			2/25/2022		EPA 6010B	TOTAL METALS BY ICP				VS
			2/25/2022		EPA 8015B	DIESEL & MOTOR OIL RANGE ORGANICS BY GC/FID				VS
			2/25/2022		EPA 8015B	GASOLINE RANGE ORGANICS BY GC/FID				VS
			2/25/2022		EPA 8082	PCBs BY GC/ECD				VS
			2/25/2022		EPA 8260B	VOLATILE ORGANIC COMPOUNDS BY GC/MS				VS
			2/25/2022		EPA 8015B(M)	HYDROCARBON CHAIN IDENTIFICATION				VS
			2/25/2022		EPA 3550B	SHAKE-OUT METHOD: EXTRACTABLE FUELS				VS
N049503-003A	B1-19.5	2/16/2022 9:40:00 AM	2/25/2022		EPA 3050B	SOPREP TOTAL METALS				VS

QC Level: RTNE

WORK ORDER Summary

20-Apr-22

WorkOrder: N049503

Client ID: GEOCO02

Project: Yreka Carnegie Library, S1894-07-05A

Date Received: 2/18/2022

Comments: Metals cadmium, chromium, nickel, zinc and lead

Sample ID	Client Sample ID	Date Collected	Date Due	Matrix	Test No	Test Name	Hld	MS	Sub	Storage
N049503-003A	B1-19.5	2/16/2022 9:40:00 AM	2/25/2022	Solid	EPA 3546	Microwave Extraction				VS
			2/25/2022		EPA 6010B	TOTAL METALS BY ICP				VS
			2/25/2022		EPA 8015B	DIESEL & MOTOR OIL RANGE ORGANICS BY GC/FID				VS
			2/25/2022		EPA 8015B	GASOLINE RANGE ORGANICS BY GC/FID				VS
			2/25/2022		EPA 8082	PCBs BY GC/ECD				VS
			2/25/2022		EPA 8260B	VOLATILE ORGANIC COMPOUNDS BY GC/MS				VS
			2/25/2022		EPA 8015B(M)	HYDROCARBON CHAIN IDENTIFICATION				VS
			2/25/2022		EPA 3550B	SHAKE-OUT METHOD: EXTRACTABLE FUELS				VS
N049503-004A	B2-4.5	2/16/2022 10:07:00 AM	2/25/2022		EPA 3050B	SOPREP TOTAL METALS				VS
			2/25/2022		EPA 3546	Microwave Extraction				VS
			2/25/2022		EPA 6010B	TOTAL METALS BY ICP				VS
			2/25/2022		EPA 8015B	DIESEL & MOTOR OIL RANGE ORGANICS BY GC/FID				VS
			2/25/2022		EPA 8015B	GASOLINE RANGE ORGANICS BY GC/FID				VS
			2/25/2022		EPA 8082	PCBs BY GC/ECD				VS
			2/25/2022		EPA 8260B	VOLATILE ORGANIC COMPOUNDS BY GC/MS				VS
			2/25/2022		EPA 8015B(M)	HYDROCARBON CHAIN IDENTIFICATION				VS
			2/25/2022		EPA 3550B	SHAKE-OUT METHOD: EXTRACTABLE FUELS				VS
N049503-005A	B2-5.5	2/16/2022 10:12:00 AM	2/25/2022		EPA 3050B	SOPREP TOTAL METALS				VS
			2/25/2022		EPA 3546	Microwave Extraction				VS

QC Level: RTNE

WORK ORDER Summary

20-Apr-22

WorkOrder: N049503

Client ID: GEOCO02

Project: Yreka Carnegie Library, S1894-07-05A

QC Level: RTNE Date Received: 2/18/2022

Comments: Metals cadmium, chromium, nickel, zinc and lead

Sample ID	Client Sample ID	Date Collected	Date Due	Matrix	Test No	Test Name	Hld	MS	Sub	Storage
N049503-005A	B2-5.5	2/16/2022 10:12:00 AM	2/25/2022	Solid	EPA 6010B	TOTAL METALS BY ICP				VS
			2/25/2022		EPA 8015B	DIESEL & MOTOR OIL RANGE ORGANICS BY GC/FID				VS
			2/25/2022		EPA 8015B	GASOLINE RANGE ORGANICS BY GC/FID				VS
			2/25/2022		EPA 8082	PCBs BY GC/ECD				VS
			2/25/2022		EPA 8260B	VOLATILE ORGANIC COMPOUNDS BY GC/MS				VS
			2/25/2022		EPA 8015B(M)	HYDROCARBON CHAIN IDENTIFICATION				VS
			2/25/2022		EPA 3550B	SHAKE-OUT METHOD: EXTRACTABLE FUELS				VS
N049503-006A	B2-9.5	2/16/2022 10:14:00 AM	2/25/2022		EPA 3050B	SOPREP TOTAL METALS				VS
			2/25/2022		EPA 3546	Microwave Extraction				VS
			2/25/2022		EPA 6010B	TOTAL METALS BY ICP				VS
			2/25/2022		EPA 8015B	DIESEL & MOTOR OIL RANGE ORGANICS BY GC/FID				VS
			2/25/2022		EPA 8015B	GASOLINE RANGE ORGANICS BY GC/FID				VS
			2/25/2022		EPA 8082	PCBs BY GC/ECD				VS
			2/25/2022		EPA 8260B	VOLATILE ORGANIC COMPOUNDS BY GC/MS				VS
			2/25/2022		EPA 8015B(M)	HYDROCARBON CHAIN IDENTIFICATION				VS
			2/25/2022		EPA 3550B	SHAKE-OUT METHOD: EXTRACTABLE FUELS				VS
N049503-007A	B2-22.5	2/16/2022 10:20:00 AM	2/25/2022		EPA 3050B	SOPREP TOTAL METALS				VS
			2/25/2022		EPA 3546	Microwave Extraction				VS
			2/25/2022		EPA 6010B	TOTAL METALS BY ICP				VS
•										

WORK ORDER Summary

20-Apr-22

WorkOrder: N049503

Client ID: GEOCO02

Project: Yreka Carnegie Library, S1894-07-05A

Date Received: 2/18/2022

Comments: Metals cadmium, chromium, nickel, zinc and lead

Sample ID	Client Sample ID	Date Collected	Date Due	Matrix	Test No	Test Name	Hld	MS	Sub	Storage
N049503-007A	B2-22.5	2/16/2022 10:20:00 AM	2/25/2022	Solid	EPA 8015B	DIESEL & MOTOR OIL RANGE ORGANICS BY GC/FID				VS
			2/25/2022		EPA 8015B	GASOLINE RANGE ORGANICS BY GC/FID				VS
			2/25/2022		EPA 8082	PCBs BY GC/ECD				VS
			2/25/2022		EPA 8260B	VOLATILE ORGANIC COMPOUNDS BY GC/MS				VS
			2/25/2022		EPA 8015B(M)	HYDROCARBON CHAIN IDENTIFICATION				VS
			2/25/2022		EPA 3550B	SHAKE-OUT METHOD: EXTRACTABLE FUELS				VS
N049503-008A	B2-32	2/16/2022 10:25:00 AM	2/25/2022		EPA 3050B	SOPREP TOTAL METALS				VS
			2/25/2022		EPA 3546	Microwave Extraction				VS
			2/25/2022		EPA 6010B	TOTAL METALS BY ICP				VS
			2/25/2022		EPA 8015B	DIESEL & MOTOR OIL RANGE ORGANICS BY GC/FID				VS
			2/25/2022		EPA 8015B	GASOLINE RANGE ORGANICS BY GC/FID				VS
			2/25/2022		EPA 8082	PCBs BY GC/ECD				VS
			2/25/2022		EPA 8260B	VOLATILE ORGANIC COMPOUNDS BY GC/MS				VS
			2/25/2022		EPA 8015B(M)	HYDROCARBON CHAIN IDENTIFICATION				VS
			2/25/2022		EPA 3550B	SHAKE-OUT METHOD: EXTRACTABLE FUELS				VS
N049503-009A	B3-4.5	2/16/2022 10:34:00 AM	2/25/2022		EPA 3050B	SOPREP TOTAL METALS				VS
			2/25/2022		EPA 3546	Microwave Extraction				VS
			2/25/2022		EPA 6010B	TOTAL METALS BY ICP				VS
			2/25/2022		EPA 8015B	DIESEL & MOTOR OIL RANGE ORGANICS BY GC/FID				VS

QC Level: RTNE

WORK ORDER Summary

20-Apr-22

WorkOrder: N049503

Client ID: GEOCO02

Project: Yreka Carnegie Library, S1894-07-05A

QC Level: RTNE Date Received: 2/18/2022

Comments: Metals cadmium, chromium, nickel, zinc and lead

Sample ID	Client Sample ID	Date Collected	Date Due	Matrix	Test No	Test Name	Hld	MS	Sub	Storage
N049503-009A	B3-4.5	2/16/2022 10:34:00 AM	2/25/2022	Solid	EPA 8015B	GASOLINE RANGE ORGANICS BY GC/FID				VS
			2/25/2022		EPA 8082	PCBs BY GC/ECD				VS
			2/25/2022		EPA 8260B	VOLATILE ORGANIC COMPOUNDS BY GC/MS				VS
			2/25/2022		EPA 8015B(M)	HYDROCARBON CHAIN IDENTIFICATION				VS
			2/25/2022		EPA 3550B	SHAKE-OUT METHOD: EXTRACTABLE FUELS				VS
N049503-010A	B3-6.0	2/16/2022 10:38:00 AM	2/25/2022		EPA 3050B	SOPREP TOTAL METALS				VS
			2/25/2022		EPA 3546	Microwave Extraction				VS
			2/25/2022		EPA 6010B	TOTAL METALS BY ICP				VS
			2/25/2022		EPA 8015B	DIESEL & MOTOR OIL RANGE ORGANICS BY GC/FID				VS
			2/25/2022		EPA 8015B	GASOLINE RANGE ORGANICS BY GC/FID				VS
			2/25/2022		EPA 8082	PCBs BY GC/ECD				VS
			2/25/2022		EPA 8260B	VOLATILE ORGANIC COMPOUNDS BY GC/MS				VS
			2/25/2022		EPA 8015B(M)	HYDROCARBON CHAIN IDENTIFICATION				VS
			2/25/2022		EPA 3550B	SHAKE-OUT METHOD: EXTRACTABLE FUELS				VS
N049503-011A	B3-9.5	2/16/2022 10:40:00 AM								VS
N049503-012A	B3-22.5	2/16/2022 10:48:00 AM	2/25/2022		EPA 3050B	SOPREP TOTAL METALS				VS
			2/25/2022		EPA 3546	Microwave Extraction				VS
			2/25/2022		EPA 6010B	TOTAL METALS BY ICP				VS
			2/25/2022		EPA 8015B	DIESEL & MOTOR OIL RANGE ORGANICS BY GC/FID				VS

WORK ORDER Summary

20-Apr-22

WorkOrder: N049503

Client ID: GEOCO02

Project: Yreka Carnegie Library, S1894-07-05A

QC Level: RTNE Date Received: 2/18/2022

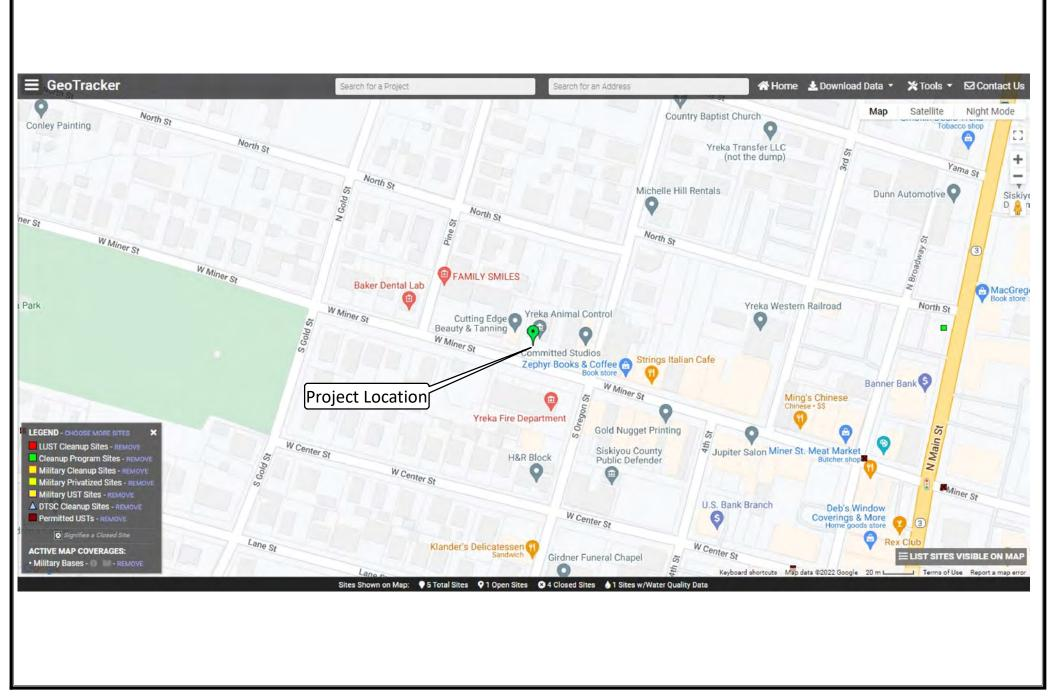
Comments: Metals cadmium, chromium, nickel, zinc and lead

Sample ID	Client Sample ID	Date Collected	Date Due	Matrix	Test No	Test Name	Hld	MS	Sub Storage
N049503-012A	B3-22.5	2/16/2022 10:48:00 AM	2/25/2022	Solid	EPA 8015B	GASOLINE RANGE ORGANICS BY GC/FID			US VS
			2/25/2022		EPA 8082	PCBs BY GC/ECD			□ VS
			2/25/2022		EPA 8260B	VOLATILE ORGANIC COMPOUNDS BY GC/MS			U VS
			2/25/2022		EPA 8015B(M)	HYDROCARBON CHAIN IDENTIFICATION			□ VS
			2/25/2022		EPA 3550B	SHAKE-OUT METHOD: EXTRACTABLE FUELS			US VS
N049503-013A	FOLDER	2/25/2022	2/25/2022		Folder	Folder			LAB
			2/25/2022		Folder	Folder			LAB

Shipper's Name and Address ADVANCED TECHNOLOG LABORATORIES 3151 W POST RD LAS VEGAS, NV 89118 US +1 (702) 307-2659	·	Shipper's Account 74299 - 1		526710 Copies 1, 2	swi and 3 of this Air W	Southwest Cargo acargo.com (800) 533-1222 aybill are originals and have the same validity.	D ———			
Consignee's Name and Addre ADVANCED TECHNOLOG LABORATORIES 3151 W POST RD LAS VEGAS, NV 89118 US +1 (702) 307-2659 Issuing Carrier's Agent Name	unt Number	It is agreed that the goods described herein are accepted in apparent good order and condition (except at noted) for carriage subject to Southwest Afrilines' Contract of Carriage which is www.swaczno.com any location where air waybills are available. Shipper's attention is drawn to the torms of the cor which includes, among other things; (1) Limits on Carriers' liability for loss, damage, or del goods, including tragile or perishable goods; (2) Claim restrictions, including time within w shippers or consignees must file a claim or bring an action against the carrier for its acts or omiss or those of its agents; (3) Right of the carrier to change the terms of the contract; (4) Rules a refusal to carry; and (5) Rights of the carrier and limitatione, concerning delay or failure to per service, including schedule changes, rerouting, substitution of an alternate carrier or aircra means of carriage including road unless specific contrary instructions are given hereon by shi and shipper agrees the shipment may be carried via Intermediate stopping places the carrier of appropriates. Shipper may increase liability limits by declaring a higher value for carriage and paying a supplemental charge if required.								
Agent's IATA Code Airport of Departure (Addr. of SACRAMENTO	ing	1	Accounting Information Billed on 02/17/2022 15:38 PST SWA ACCOUNT 74299 Service Level -							
To By First Carrier LAS SOUTHWEST AIR	INES	To E	Ву То Ву	Currency CHC	PPD COLL PPD	ther Declared Value for Carriage Declared Value for Cu				
Airport of Destination LAS	Airport of Destination Flight Data For Carrier			+						
	N -	Charges	ible Rate		Total	SCI Nature and Quantity of Goods				
Pieces Weight ib	Commodity Item No.	y Weigt		rge	Total	(Inc. Dimensions or Volume)				
1 24 L N	0000	College College	As Agree		*****	SOILWATER/AIR SAMPLES DIMS IN INCHES: 1 = 17 X 15 X 12				
	Charge	Collect	Other Charges a		<u>-</u>					
Valuatio	MYC 0.00 Sc	CC 0.00								
Total Other Ch	Shipper certifies that the particulars on the face hereof are correct and that Insofar as any part of the consignment contains dangerous goods, such part is properly described by name and is in proper condition for carriage by air according to the applicable Dangerous Goods Regulations. I consent that									
Total Other Charges Due Carrier			this shipment shall be subject to search by the Carrier. MARLON CARTIN							
				Signature of Shipper or his Agent						
Total Prepaid ******* Currency Conversion Rates	in Dest Currency	02/17/2022 15: 		SMi		Agent				
For Carriers Use only at Destination		at Destination	Total Collect	Charges			526 - 71048036			

Attachment I

Hazardous Material Sites



Sources: CA State Water Resources Control Board 2022.

Attachment J

National Register of Historic Places Nomination Form

NPS Form 10-900 (Rev. 8-86)

United States Department of the Interior National Park Service

NATIONAL REGISTER OF HISTORIC PLACES REGISTRATION FORM

OMB No. 1024-0018



NATIONAL REGISTER

1. Name of Property	•	
historic name: Yreka Carnegie Library other name/site number: Yreka Police Depar	tment	
2. Location		
street & number: 412 W. Miner Street		
city/town: Yrekastate: CA county: Siskiyou		publication: NA vicinity:NA zip code:96097
3. Classification		
Ownership of Property: Public/Local		
Number of contributing resources previously Register:0 Name of related multiple property listing:		

USDI/NPS NRHP Registration Form Yreka	
4. State/Federal Agency Certification	
As the designated authority under the of 1986, as amended, I hereby certify request for determination of eligibili standards for registering properties i Historic Places and meets the procedur set forth in 36 CFR Part 60. In my op does not meet the National Regist sheet. Signature of certifying official	that this x nomination ty meets the documentation the National Register of al and professional requirements inion, the property x meets er Criteria. See continuation
California Office of Historic Preserva In my opinion, the property meets Register criteria See continuati Signature of commenting or other office	does not meet the National on sheet.
State or Federal agency and bureau	
5. National Park Service Certification	notered in the
I, hereby certify that this property i entered in the National Register See continuation sheet. determined eligible for the National Register See continuation sheet. determined not eligible for the National Register removed from the National Register	Selows Jyne 3/26/9
other (explain):	_
	Signature of Keeper Date of Action
6. Function or Use	
Historic: Education	
Current : Government	Sub: Correctional Facility

USDI/NPS NRHP Registration Form Yreka Carnegie Lik	
7. Description	
Architectural Classification:	
Classical Revival	
The second secon	
Other Description:	
Materials: foundation concrete roof asphalt walls concrete other	
Describe present and historic physical appearance. sheet.	_X_ See continuation
8. Statement of Significance	
Certifying official has considered the significance relation to other properties: locally Applicable National Register Criteria: A & C Criteria Considerations (Exceptions): _NA Areas of Significance: Social History Architecture	
1 1 1 1 1 1 1 1 1 1 1 1 1 1 1 1 1 1 1	
Period(s) of Significance: 1915-1942	
Significant Dates : _NA_	
Significant Person(s): NA	
Cultural Affiliation: _NA	1
Architect/Builder: Weeks, William, architect Peterson & Wilson, builder	

State significance of property, and justify criteria, criteria considerations, and areas and periods of significance noted above.

X See continuation sheet.

NPS Form 10-900-a (86-86)

OMB Approval No. 1024-0018

United States Department of the Interior National Park Service

NATIONAL REGISTER OF HISTORIC PLACES CONTINUATION SHEET

Section number	r_	7	Yreka	Carnegie	Library	Page	5
==========	===	=======					

The Yreka Carnegie Library is an example of Classical Revival styling with the central element recessed and not breaking the roofline. Constructed of concrete, it is a small building, one story over a basement airspace. Above a projecting cornice a low parapet surrounds the building and rises slightly above the central element, providing space to frame the word "Library." The entrance is recessed under a simple half-round arch with keystone design and the arch is in turn recessed with a rectangular frame. The door itself is wood framed glass under a half-round transom, many-paned with diagonals. A solid panel between door and transom identifies in small letters the current occupant of the building, "Police Dept." Low, wide steps lead to the door, and within, a few additional steps lead to the main rooms. On each side of the entrance is a small wrought iron lamp fixture and a wide window, with wider central section and narrower side panels divided once horizon-Above all is a transom with clathri design. A simple sill is shaped slightly at each end. Two small rectangular recessed basement windows are centered below each large window. A 1979 addition to the rear is not visible from the front and the integrity of the building appears to have been maintained.

NATIONAL REGISTER OF HISTORIC PLACES CONTINUATION SHEET

Section	number	_8	Yreka	Carnegie	Library	Page	6
						1490	

The Yreka Carnegie Library meets the National Register registration requirements set forth in the Multiple Property nomination "California Carnegie Libraries".

The Yreka Carnegie is the most northerly in California, beyond Eureka and Ferndale on the coast, and Alturas in the northeastern corner of the state, all still standing. Few municipalities existed between these and the next tier further south: Redding, no longer standing; Willits, Ukiah, and Lakeport to the west; Nevada City and Grass Valley in the Sierra foothills, and the many Carnegies which still dot the Sacramento Valley from Corning south.

Yreka's interest in libraries dates from 1855 according to a San Francisco newspaper report on agitation for a joint stock library. Probably no formal steps were taken. In 1857 a "ladies library" was formed which differed from Sierra gold country "saloon substitute" libraries in that it was intended to fill the void left for the women and children of the community in the absence of the miners. This may have been the nucleus of the 1910 Yreka Improvement Club library, initial project of the newly organized group, which became the Yreka Public Library after the passage of Ordinance No. 68 in June, 1910. The city requested Carnegie funding, and purchased a lot for \$1000, with the aid of the Improvement Club. Promise of \$8000 was given in March, 1913. W.H. Weeks designed the building, modified after the first bids were all Peterson & Wilson of San Francisco won the contract, only to suffer financial reverses, and C.L. Noel completed the building. With the contribution of \$400 from the Improvement Club for furnishings, the building opened to the public on October 20, 1915. After 1970, consolidation of city and county libraries at a new location, the police department moved into the Carnegie building. In 1980, with the requirement for more space, an addition was added to the rear of the building.

Although the Carnegie Library was Yreka's only library until 1970, the period of significance has been ended at 1942, fifty years ago, because of the absence of exceptional significance.

USDI/NPS NRHP Registration Form Yreka Carnegie Library Page 4
9. Major Bibliographical References
X See continuation sheet.
Previous documentation on file (NPS):
_ preliminary determination of individual listing (36 CFR 67) has been requested previously listed in the National Register _ previously determined eligible by the National Register _ designated a National Historic Landmark _ recorded by Historic American Buildings Survey # recorded by Historic American Engineering Record #
Primary Location of Additional Data:
x State historic preservation office _ Other state agency _ Federal agency _ Local government _ University _ Other Specify Repository:
======================================
Acreage of Property: Less than one acre
UTM References: Zone Easting Northing Zone Easting Northing
A 10 530100 4619940 B
See continuation sheet.
Verbal Boundary Description: Assessor's Parcel #53-352-100, County of Siskiyou
Boundary Justification: This is the lot historically associated with the property.
11. Form Prepared By
Name/Title: Mary Lou Smith
Organization:City of Yreka Date:June 30, 1991
Street & Number: 701 Fourth Street Telephone: (916) 842-4386
City or Town: Yreka State: CA_ ZIP: 96097

NATIONAL REGISTER OF HISTORIC PLACES CONTINUATION SHEET

Section number _9__ Yreka Carnegie Library____ Page 7

References used:

Bobinski, Goerge S., <u>Carnegie Libraries: Their History and Impact on American Public Library Development</u>. Chicago: American Library Association, 1969.

Held, Ray, <u>Public Libraries in California</u>, 1849-1878. Berkeley: University of California Press, 1963.

Kortum, Lucy, "California Carnegie Libraries" Multiple Property National Register nomination, 1990.

Lewis, Betty, collection: "Carnegie Library," Siskiyou County Public Library, 719 Fourth Street, Yreka 96097, 1985, 4 pages.

Mussmann, Victoria Kline, "Women and the Founding of Social Libraries in California, 1859-1910." Ph.D. dissertation, University of Southern California, 1982.

National Register of Historic Places Continuation Sheet

Section number	Page
----------------	------

California Carnegie Libraries MPS Date Listed Substantive Review COVER Substantive Review Colusa Carnegie Library East San Jose Carnegie Library Exeter Public Library Ferndale Public Library Lincoln Public Library Lompoc Public Library 7. Nevada City Free Public Library Patterson Branch Library Upland Public Library 10. Yolo Branch Library antered in the National Registre 11. Grass Valley Public Library intered in the 12. Garfield Park Branch Library Vational Registre . in the Sational Register 13. Hollister Carnegie Library intered in the 14. Yreka Carnegie Library Mational Register autored li bis 15. Willits Carnegie Library National Register intered in the 16. Turlock Carnegie Library National Register

UNITED STATES DEPARTMENT OF THE INTERIOR NATIONAL PARK SERVICE

NATIONAL REGISTER OF HISTORIC PLACES EVALUATION/RETURN SHEET

REQUESTED ACTION: NOMINA	IION			
PROPERTY Yreka Carnegie	Library			
NAME:	nini di j			
MULTIPLE California Carr NAME:	negie Lib			
STATE & COUNTY: CALIFORN	IA, Siski	you		
DATE RECEIVED: 2/25, DATE OF 16TH DAY: 3/26, DATE OF WEEKLY LIST:			PENDING LIST: 45TH DAY:	
REFERENCE NUMBER: 920002	70			
NOMINATOR: STATE				
REASONS FOR REVIEW:				1 (0)110 (1)
APPEAL: N DATA PROBLEM:	N LANDS	CAPE: N	LESS THAN 50 Y	EARS: N
OTHER: N PDIL:	N PERIO	D: N	PROGRAM UNAPPR	OVED: N
REQUEST: N SAMPLE:	N SLR D	RAFT: N	NATIONAL:	N
COMMENT WAIVER: N		/	mint acces เพยา	DIS DESIREDA.
ACCEPTRETURN	REJEC	T 3/2	6/92 DATE	tional Register
ABSTRACT/SUMMARY COMMENTS	:	/	to a sile a way a say and	0.0
			1275	IV ST N. STEEL

DOCUMENTATION see attached comments Y/N see attached SLR Y/N

CLASSIFICATION	The second second	TAP IT I	S 11 400 140
count	resource type		
STATE/FEDERAL	AGENCY CERTIFICAT	ION	
FUNCTION			MINOR SMOTTERS GATE TOO
historic	current		ROPERTY FEELA CATHELL WEST
DESCRIPTION	19	earnoull sharn	utrieus californis Ca
architectur materials descriptive	al classification text		
SIGNIFICANCE			ATE OF PERKAY LISTS
Period A	reas of Significa	nceCheck and ju	stify below Managed
Specific dates	Bı	uilder/Architect	
	ignificance (in or		
clarityapplicablejustificatirelating sicontextrelationshi	S' CE MAIL AND A	ed resource significance	
BIBLIOGRAPHY			
GEOGRAPHICAL D	ATA		
acreage UTMs	verbal boundary just	ary description tification	
ACCOMPANYING D	OCUMENTATION/PRESI	ENTATION	
sketch maps	USGS maps	photographs	presentation
OTHER COMMENTS			
Questions conc	erning this nomina	ation may be dire	ected to
		Phone	- 12 - 17 A
Signed	Har likely white a	e Javania Da	te us san Moray wanung



OFFICE OF HISTORIC PRESERVATION

DEPARTMENT OF PARKS AND RECREATION

P.O. BOX 942896 SACRAMENTO 94296-0001 (916) 445-8006 FAX: (916) 322-6377

February 14, 1992





NATIONAL REGISTER

Mr. Jerry Rogers, Keeper
National Register of Historic Places
National Park Service
U.S. Department of the Interior
P.O. Box 37127
Washington, D.C. 20013-7127

Dear Mr. Rogers:

Subject: Nomination to the National Register of Historic Places
YREKA CARNEGIE LIBRARY

We are submitting the above stated property for nomination to the National Register of Historic Places. The Property is located at 412 W. Miner Street, Yreka, California 96097.


Sincerely,

Steade R. Craigo, A.I.A., Acting State Historic Preservation Officer

Enclosures

Attachment K
Multiple Property Listing

National Register of Historic Places Multiple Property Documentation Form



NATIONAL REGISTER

This form is for use in documenting multiple property groups relating to one or several historic contexts. See instructions in *Guidelines for Completing National Register Forms* (National Register Bulletin 16). Complete each item by marking "x" in the appropriate box or by entering the requested information. For additional space use continuation sheets (Form 10-900-a). Type all entries.

A. Name of Multiple Property Listing	
CALIFORNIA CARNEGIE LIBRARIES	
B. Associated Historic Contexts	
Carnegie Library Development in California and the Ar It Produced, 1899-1921	rchitecture
C. Geographical Data	
Boundaries, the State of California	
·	
	See continuation sheet
D. Certification	
As the designated authority under the National Historic Preservation Act of documentation form meets the National Register documentation standards a related properties consistent with the National Register criteria. This submis requirements set forth in 36 CFR Part 60 and the Secretary of the Interior's	and sets forth requirements for the listing of sistence sion meets the procedural and professional
X fathyn Graltin	10 - 22 - 90
Signature of certifying official	Date
State or Federal agency and bureau	
I, hereby, certify that this multiple property documentation form has been a	oproved by the National Register as a basis
for evaluating related properties for listing in the National Register.	· · ·
Cutouille Glee	
Signature of the Keeper of the National Register	Dale

National Register of Historic Places Continuation Sheet

CALIFORNIA CARNEGIE LI	BRARIES	
Section numberE	Page	

E. <u>Statement of Historic Context</u>: Carnegie Library Development in California and the Architecture it Produced, 1899-1921

In the same year that gold was discovered in California, the nation's first legislation permitting tax support for a free public library was passed in Massachusetts; in 1850 in England the Public Libraries Act allowed cities with over 10,000 population to levy a tax in support of libraries. The evolving concept of free public libraries was not merely transplanted to the new settlements in the West, however. Rather, two centuries of New England library development were replicated in California over a period of about twenty-five years, beginning with the establishment of social libraries and reading rooms in many of the new communities of the state. In 1878 California passed enabling legislation for tax supported free public libraries. Typically, however, even the new municipal libraries were housed in temporary and inadequate storefronts, upstairs lodge rooms, and city hall basements. When, in the closing years of the nineteenth century, Andrew Carnegie initiated his most widely known philanthropy, providing funds to cities and towns for the construction of library buildings, California communities were ready to join older communities across the nation in the quest for buildings for their libraries. Terms of Carnegie building grants required that communities provide the land for the library building and a prescribed level of tax support.

California library historian Ray Held chose the year 1917 to close his record of "the rise of the public library in California" primarily because America's involvement in World War I slowed the growth of the public library movement, and also because it was the year of the sudden death of James Gillis, eminent California library leader whose accomplishment in initiating a statewide system of county libraries was recognized throughout the nation. "The year thus marked the end of an era in the evolution of the California public library." Additionally, during the war years the Carnegie Corporation deferred grant applicants. After the war the Corporation redirected its library efforts and no further building grants were offered, although it was not until 1921 that the last of the previously funded library buildings was completed. In 1919, when all but six of the California Carnegie buildings were planned or completed, approximately 84% of California's public libraries were in Carnegie buildings. The case can be made that by providing the library building—frequently a distinguished civic building—and by energizing a constituency to generate taxes and other funds for the library, the Carnegie program created a high level of popular and civic commitment to free public libraries that persists after more than half a century.

1. History of Public Libraries in California, 1849-1922

In his definitive studies of California public library history before the first World War, Ray Held identifies two major periods: 1849 to 1877, and 1878 to 1917. During the first period, many of the state's new communities sought to solidify their American status and accommodate

National Register of Historic Places Continuation Sheet

Section num	ber E	Page	2
CALIFORNIA	CARNEGIE	LIBRARIES	, •

the personal or group cultural needs of a growing population, by the initiation of small libraries. Social libraries were most often formed from the sharing of the private library of an individual or group. They were termed membership libraries when a fee was charged; when the fee was substantial, as in a more specialized or scholarly library, the term "proprietary" or "subscription" library was used. Lodges, women's improvement clubs, temperance organizations, and library associations of like minded individuals figured prominently in the establishment of early social libraries, typically run by a volunteer and located in a rented or donated room.

The Rogers Act of 1878 enabled incorporated cities and towns to levy a tax to maintain free public libraries and reading rooms, and to acquire property and erect buildings for that purpose. Of special importance to towns and cities with already established social libraries was its provision that municipalities could accept the property of a previously established library and allow the donor library to name half of the trustees of the new municipal library. The Rogers Act thus provided an incentive for library associations, lodges, and other groups, to donate their collections as the nucleus of the new public library, and provided stability and continuity to independently established small libraries. It was upon the foundation of municipal ownership of libraries that the Carnegie program was later to be predicated.

a. Social libraries, 1849-1878

The first social libraries were initiated in 1849 in Monterey and in several mining communities. The Monterey Library Association was organized by the Reverend Samuel Willey, who upon his arrival from New England deplored the lack of Protestant churches, schools, and libraries, and set about to provide all three.³ In the mining towns too, new arrivals felt the need for news, a supply of reading material, and symbols of home. Even though the latter were mostly short-lived endeavors, similar libraries and reading rooms appeared and reappeared in many parts of the state when there were sudden spurts of population. Other early libraries were in San Francisco; the three River towns of Sacramento, Marysville, and Stockton; towns surrounding San Francisco Bay as far north as Santa Rosa; and in the south at Santa Barbara and San Diego.

Particularly notable was San Francisco's 1851 Mercantile Library. Like its English and New England counterparts it was organized for and by the merchant class, with the goals of providing a meeting place away from temptation for its many young men, and to promote culture and learning. A number of other libraries were soon formed in San Francisco with similar goals and directed at various populations, including the 1853 Athenaeum, organized by and for "Negroes," and the 1854 YMCA which provided the only free reading room in San Francisco. The Odd Fellows library, for members and families, and the Mechanics Institute, incorporated by

National Register of Historic Places Continuation Sheet

CALIFORNIA	CARNEGIE LIB	RARIES	
Section num	nber <u>E</u>	Page3_	

craftsmen, began in 1855. Even the largest and most secure of these experienced the problems typical of all social libraries: lack of adequate space, temporary locations, and unstable financing.

Marysville's library became a municipal agency in 1858 without benefit of permissive state legislation, and it too continued to exist in various temporary rented quarters, including the city hall.⁵ San Jose, Oakland, Vallejo, Benicia, Napa, Petaluma, and Sebastopol soon began libraries, as did coastal cities such as Watsonville and Los Angeles.

Not all of the libraries formed in the early period were the direct antecedents of later libraries in the same community. The particular significance of the early reading rooms and subscription libraries is found in the social history of the individual town. Notable among the groups who initiated many of the early community libraries were the Odd Fellows, temperance groups, and women's groups seeking either to improve their own cultural climate or to alleviate a community problem.

After 1865, the number of social libraries began to increase significantly. State legislation passed in 1863, enabling certain types of groups to incorporate, had begun to be used by libraries, increasing their stability. Also, the period following the Civil War saw economic and population growth in the state as a whole, though library activity in the mining communities slackened. In San Francisco in 1868 the Mercantile Library built its own building, as did the Sacramento Library Association in 1871; such instances were rare, however, and the debt incurred contributed to their later financial problems. Libraries were formed in the Sacramento Valley at Colusa, Woodland and Davis, and at San Rafael, Tomales, San Mateo, Woodside, and Alameda; in the North Coast communities of Mendocino and Arcata; along the Central Coast in Santa Cruz, Hollister, Gilroy, Pescadero, Salinas, and San Luis Obispo; and in the South at Ventura.

b. The Rogers Act of 1878

By the 1870's libraries in the larger cities were experiencing not only perennial financial problems and the inadequacy of temporary housing, but, to the degree that they were successful and their collections grew, they found they needed additional space. Library leaders began to consider the advantages of using the tax base of the municipality to fund their libraries. Previous library legislation had been limited to establishment and support of the State Law Library, authorization of certain types of fund raising, and permission to incorporate. In 1874 the legislature passed a law specific to Los Angeles, authorizing \$15,000 in bonds for the purpose of buying property and erecting a library building, although it did not specify that the library need be free. For various reasons the city did not act under its provisions.6

National Register of Historic Places Continuation Sheet

Section numl	oer <u> </u>	Page	4
CALIFORNIA	CARNEGI	E LIBRARIES	;

In San Francisco, Andrew Hallidie, an immigrant Scotsman who had established the first factory to manufacture wire rope to move cable cars, had become president of the Mechanics Institute in 1868. Like fellow immigrant Scotsman Andrew Carnegie, he was a firm believer in the educational value of libraries, particularly as a means to reduce the temptation to young men of drinking and gambling. He also believed in the necessity for a well-stocked reference library. Among the many ways by which he attempted to expand the Mechanics Institute library and increase its public availability and influence were reduction of fees from \$5 to \$1, building the endowment, and opening the library to visitors. He may have attended the first meeting of the American Library Association, in Philadelphia in 1876, and did in that year visit major libraries in the east. When he became convinced that the answer lay in a free public library, he resigned from the Mechanics Institute presidency to work to campaign for public libraries, "with State Senator George H. Rogers serving as chief spokesman." After the Rogers Bill became law, Hallidie served on the board of trustees of the San Francisco Public Library.

Less is known of the commitment to libraries of San Mateo legislator Rogers, who had earlier represented the foothill community of Columbia, and San Francisco, in the legislature. In 1877 he introduced Senate Bill Number 1, "An Act to establish and maintain free public libraries and reading rooms." Originally intended as special legislation for San Francisco, it was expanded to enable incorporated cities and towns to levy a tax, not to exceed one mill on the dollar, to maintain free public libraries and reading rooms, to acquire property, and to erect buildings to house the libraries. Cities and towns other than San Francisco would be permitted to accept the property of another library and let that library name half of the trustees of the new municipal library. Although two years later it was revised in order to conform to the 1879 constitution, the Rogers Act was a major turning point for libraries in California and its effect was profound. The foundation for municipal libraries was laid. All towns did not take immediate advantage of its provisions; social libraries continued in many towns and new ones were formed. However, as a result of the Rogers Act the context of expectations was significantly altered.

c. Municipal and social libraries 1878-1917

The first city to form a municipal library under the Rogers Act was Eureka, which had not previously established a library. Also using the new law in its first year were Los Angeles, Oakland, Ventura, and Petaluma. Together with Marysville, which had already formed a municipal library without benefit of Rogers, there were by the end of 1878 six municipal libraries in California. San Francisco itself, prohibited by the Rogers Act from taking over any of the existing libraries in the city, took longer to become established.8

Generally, the library-supporting municipalities were the largest cities. All eight cities shown by the 1880 census as having a population of more than 5000 had tax supported libraries by 1885. These were San Francisco, Oakland, Sacramento, San Jose, Los Angeles,

National Register of Historic Places Continuation Sheet

Section numb	er <u>E</u>	Page _	5
CALIFORNIA C	ARNEGIE	LIBRARIES	

Stockton, Vallejo, and Alameda. Eight of the ten cities with populations of between 2500 and 5000 in 1880 had libraries by 1885: Marysville, Santa Cruz, Napa, Santa Rosa, Santa Barbara, Petaluma, Eureka, and San Diego. The exceptions were Nevada City and Chico, both of which had earlier libraries but were without libraries at that time.

Although the 1878 legislation marked the beginning of widespread municipal support of libraries, in terms of housing the library collection, it meant only that the city paid the rent, or that the library was moved to a corner of City Hall. In Santa Rosa, the library was allocated space in City Hall just above the fire department where horses were stabled; the odor was said to be as objectionable as the frequent ringing of the fire bell; fortunately, after two years the city built a new fire station. A few more cities did erect separate buildings: San Pedro's first library building dates from 1888, Santa Barbara's from 1892, and Escondido's from 1894. Each of these communities later applied for and received Carnegie funding. With the help of a bequest, Stockton built a city library, and when in 1891 another philanthropist provided additional funds, a new and larger one was built and named for its benefactor. Carnegie funding was never sought.

Library historians Jesse Shera and Sidney Ditzion have identified ten causal factors of successful library development nationwide. As refined by Lewis Stieg, and applied to the first generation of municipal libraries in California, these factors were: the existence of a previous social library, favorable library legislation, economic stability, urban population, universal public education, scholarship and historical research, self improvement, religious and humanitarian groups, local pride, and leadership.⁹

More recently, California library historian Ray Held has applied Stieg's factors to social libraries in California before 1878, based on his own later comprehensive gathering of data for that period. He found that all the factors were to some degree important, especially where applied to a particular library; however, he found that certain factors in combination were particularly significant, whereas other factors had much less effect on pre-1878 library development. 10

Held concluded that in California before 1878 there would be a library when there was a congruence of the forces of pride in community; the desire for the self-benefit to be derived from a center for books and reading; individual and, more especially, group leadership; and most important of all, "moralistic or uplift drive." If those forces were strong enough, the library would be sustained.

On the other hand, Held found that scholarship and research were far less significant in early library formation than perhaps they had been in the East. This was true in spite of the fact that there were specialized collections such as law libraries, the scientific collection of the Mechanics Institute (especially under Hallidie), and Bancroft's collection. The latter, though

National Register of Historic Places Continuation Sheet

CALIFORNIA CARNEGIE LIE	BRARIES
Section numberE	Page6

available to the public, was not considered a public library. Held also felt that legal status was a less significant causal factor; he contended that its lack had not stopped the initiation of libraries, and it had been provided as the need arose. The population and economic wealth of the community were helpful but many libraries thrived with far less than others. He found the effect of schools in relation to libraries to be indirect.

In considering the period after 1878, Held found that population of a certain size and density, and the existence of a previous subscription library, were the best indicators that there would be a municipal library. Social libraries continued to be formed, but in the context of a variety of new legalized options. Population also correlated closely with library collection size as reported by the U.S. Bureau of Education in 1885; an exception was Los Angeles with a very small collection. 11

Studying the income and services of California libraries in the period between 1900 and 1917, Held noted that libraries began to offer more services and longer hours. There were more children's rooms, books were selected in a more scholarly fashion, and many libraries developed special collections. Larger libraries instituted branches, outreach programs, and public relations. But in the case of both large and small libraries he found the the most profound change was the advantage of a having a library building, and this came about primarily due to Carnegie funding.

Held noted that in California, as in the rest of the nation, in the last decade of the century there was an increase in both wealth and social concern, as well as growth of established urban areas and formation of new municipalities. 12 Southern California expanded with the incorporation of many new small communities. Between 1882 and 1894, library numbers jumped from four to eleven in Southern California. In the same period, the number of libraries in the greater Bay Area increased from eight to ten, and in the Sacramento Valley from three to five.

This surge in library development was matched and then exceeded in the next few years, especially in many smaller towns that were exhibiting rapid growth. In Southern California between 1894 and 1903, fourteen libraries were established, seven in towns that had populations of less than one thousand at the previous census. Population increases of 30% to 50% were not uncommon; Long Beach was exceptional with a population increase from 2,252 to 17,809 between 1900 and 1910. During the same years, communities in the southern part of the San Joaquin Valley, and many in the Sacramento Valley, demonstrated significant growth in population and numbers of libraries. With the development of water delivery systems to the Imperial Valley, several new communities were established and libraries were incorporated in the two largest almost immediately. 13

Municipal libraries and branches were meeting the needs of the urban population, and formed the basis for the growing professionalism in librarianship, but township libraries and

NPS Form 10-900-a (8-86) OMB Approval No. 1024-0018

United States Department of the Interior National Park Service

National Register of Historic Places Continuation Sheet

CALIFORNIA CARNEGIE LIE	BRARIES	
Section numberE	Page7	

travelling libraries, designed to serve the rural population, were not proving as successful, providing insufficient services and proving too diverse to administer. Legislation passed in 1909 permitted the formation of library districts, and after 1911 a library could be established within an existing high school district. District libraries and county libraries accounted for most new libraries established after 1910 in unincorporated communities. An intensive effort to organize county libraries grew out of the efforts of James Gillis, State Librarian from 1899 to 1917, to bring State Library services to remote areas.

Although county libraries had been established by the legislature in 1850 as document repositories in each county seat, they existed in name only. Gillis' answer to the need for equal library service in rural areas was to expand the county library concept, with branches as needed, administered by the Board of Supervisors and backed by the resources of the State Library. Permissive legislation was passed in 1909 and revised in 1911. Teams of "library organizers" travelled throughout the state, county by county, enlisting the support of women's clubs, Farm Bureaus, parents and teachers, and the Supervisors themselves. Many of the new county libraries flourished, but a few counties have never formed a county library and instead contract for service with an adjacent county. The record of the travels and encounters of county library organizers Harriet Eddy and May Henshall provide a remarkable insight into California library development in the first two decades of the century. 14

2. Andrew Carnegie and Library Philanthropy, 1886-1917

Philanthropy began to be a significant factor in library development in the last half of the nineteenth century. Earlier philanthropy had most often involved the gift or bequest of books from a private library, or initiating or enhancing a university, social, or municipal library. The Harvard Library, Boston's first public library, and numerous New England town libraries exemplified this private benefaction. Public library enabling legislation usually provided for the acceptance of such gifts. In the years following the Civil War, philanthropy became increasingly important and also more controversial. With the rise of the great industrial fortunes there was not only more concentrated wealth, but there were more poor. Library benefaction was viewed by some as reflecting the democratic belief in education, and by others as an attempt at social control. 15

Major philanthropic gifts of John Jacob Astor and James Lenox were eventually combined with Samuel Tilden's to form the basis of the New York City library system. Enoch Pratt's Baltimore library philanthropy was specifically cited by Andrew Carnegie as his own model, demonstrating that "the best means of benefiting the community is to place within its reach the ladders upon which the aspiring can rise." One of the major legacies of Carnegie's library program was its encouragement to other potential benefactors throughout the nation. Carnegie became the symbol of library philanthropy.

National Register of Historic Places Continuation Sheet

a. Andrew Carnegie and buildings for libraries.

Andrew Carnegle, Scotch Immigrant and self-educated millionaire industrialist, had already endowed several libraries by 1889 when he wrote "Wealth;" it became more widely read after its republication in 1900 as the title chapter of the more widely read The Gospel of Wealth and Other Essays. In it he advocated disposal of "surplus wealth" by attending to its distribution while alive. Libraries exemplified Carnegie's own self-help concepts; "The fundamental advantage of a library is that it gives nothing for nothing. Youths must acquire knowledge themselves." This philosophy is said to have developed from his own youth when a private library was made available on Saturdays to the young working men of his community. In 1900 Carnegie sold his steel holdings to what would become U.S. Steel and began his philanthropy in earnest; the program was administered through the Carnegie Corporation after 1911. Of the Carnegie philanthropies, libraries were a proportionately small part but are probably the best known.

The library building itself became the focus for Carnegie funding, again as an aspect of the concept of self-help. Many communities had established social libraries or municipal libraries but continued to be handicapped by the vagaries of volunteer staffing and the difficulty of securing adequate housing for the books. Even under city management, there was a tendency to locate the collection in temporarily available, often inconvenient quarters.

Carnegie's earliest library philanthropy was more representative of the paternalistic philanthropy of the newly wealthy in the last quarter of the century. Typically, a home town or principal residence of the donor received a library, not requested by the recipient, fully endowed by the donor on a site selected by him, and dedicated with elaborate ceremony in his honor. The first Carnegie library gift was to his native Dunfermline, Scotland, in 1881. Between 1886 and 1896 he endowed several libraries in Pennsylvania, in what he later termed his "retail" period of library philanthropy.

By contrast to the more usual style of philanthropy, in the "wholesale" period beginning in 1898, Carnegie provided all or substantially all of the funds needed for a building, at the request of the community. The community was required to provide a specified level of tax support for the book collection, staffing, and building maintenance, and to provide a site; selection of the site was left to the community. Later, Carnegie did reserve the right to approve plans.

There was considerable contemporary criticism of the Carnegie program. Some members of the emerging profession of librarianship believed it inevitable that small libraries would be inadequately staffed and lacking in literary and informational resources. Some believed that



National Register of Historic Places Continuation Sheet

Section nu	umber _	E	Page	9
CALIFORNI.	A CARNE	GIE LI	BRARIES	

the public library movement was expanding too rapidly, propelled more by Carnegie's personal conviction than from public demand; others, including cities with strong labor movements, were critical of the source of the Carnegie money. These views appeared in article and speeches, in satire and cartoons. 18

Little or no architectural precedent existed for the small community library building. Typically, outside of the large cities, few architects designed more than one. However, some architects became Carnegie specialists, such as Patton and Miller of Chicago, who designed more than one hundred Carnegie libraries for midwestern towns and colleges. 19 In California William Weeks designed twenty—one Carnegie libraries. Large civic buildings were the frequent model and community pride led cities to demand library buildings as extravagant as their neighbors'. During most of the Carnegie period the style of the buildings was directly influenced by the 1893 Chicago Columbian Exhibition and the City Beautiful movement, where Daniel Burnham had re—introduced classical design; it was spread by subsequent exhibitions at Buffalo and St. Louis, and later San Francisco. The earlier Greek Revival had been "so widely popular that it entered the vernacular." Carnegie funding of library buildings in many small and medium sized cities in the period immediately following the exposition contributed to a similar proliferation of the classical revival style.

A request for a Carnegie grant was as simple as a letter to Andrew Carnegie, New York, New York. The answer would come from James Bertram, hired by Carnegie to be his private secretary in 1897 when his library and church organ philanthropies had attracted sufficient attention to need personal supervision. Bertram soon had devised a questionnaire designed to elicit information about the town's population, its existing library if any, and its finances. The questionnaire carried a clear implication that the response should come from a city official, and subsequent correspondence was usually carried on at that level. Upon the receipt of an adequately prepared questionnaire, an offer would be made, with the amount based on population, and accompanied by the stipulation that the city must provide the site for the library and commit itself to an annual amount equal to 10% of the grant for maintenance of the library.

Over time there were some changes in the process. Bertram required that the city pass a resolution to verify that the land acquisition had been completed and that the tax had been voted. After 1907 Bertram required that all building plans be submitted for approval. In 1911, after consultation with library and architectural leaders, Bertram devised and sent to all applicants his "Notes on the Erection of Library Bildings."* The "Notes" suggested ways of achieving the primary purpose of the building design, "to obtain for the money the utmost amount of effectiv

*Note: The word "bilding" is an example of the simplified spelling, introduced to Carnegie by Melvil Dewey, originator of the Dewey decimal system of book classification and first president of the American Library Association.

National Register of Historic Places Continuation Sheet

Section num	ber <u>E</u>	Page .	10
CALIFORNIA	CARNEGIE	LIBRARIES	

accommodation, consistent with good taste in bilding," offered six efficient library floor plans designed for different shaped lots, and, in passing, provided an example of simplified spelling used in all of the Carnegie correspondence. Bertram stressed one story and basement as most practical, and he insisted on a large well-lighted reading area, with high windows to leave wall space for shelving. Fireplaces were discouraged, not because of fire danger but because they occupied too much space; the building could be heated more practicably from the basement. Architectural style was not specified, nor were communities asked to use the name "Carnegie" on the building.

Only after Bertram's final approval was the treasurer of the Carnegie Corporation authorized to release funds, usually in increments of a few thousand dollars on certification of completed work. In later years, cities were required to indicate by resolution, prior to release of any funds, their understanding that the grant was to cover the completed building ready to function as a library. They were also asked to send a photograph of the completed building.

Bertram insisted that all communication be by letter; personal interviews were rare. The Carnegie Corporation files, arranged alphabetically by city and now on microfilm, provide a fairly complete record of transactions. Unfortunately the original correspondence was then destroyed, and the microfilm of the fragile old letters, and of the thin carbon copies of Bertram's replies, is very difficult to read. Each file usually contains one letter from each of the respondents representing each stage outlined above, plus as many additional letters as it took for the city to correctly supply the requested information, or to ask for and usually be denied extra funds, or to achieve plan acceptance. In rare cases there is even a thank you letter.

Less rarely, a series of later letters will ask about appropriate future building use or the city's rights in regard to building alteration or disposal. Earlier in the program the response was that the building had been given for a library, and other use was a breach of faith. Later, communities were told that the building was theirs to use, sell, or destroy, but that it was the because it was long overlooked, custom in such cases to affix a plaque to the new building identifying the Carnegie history. The files contain no plans; they were returned to the cities. There are no photographs in the files and their fate is less clear; however, correspondence indicates that relatively few cities complied with this request once the building was complete.

In 1916 the Carnegie Corporation Board of Trustees commissioned an independent evaluation of the library program, resulting in the Johnson Report, which noted the important accomplishments of the program but advocated that in the future more funds should be provided for library service and less for buildings. The Board shelved the report, but two years later stopped accepting requests for building grants. In response to inquiries, Bertram cited the war as the reason for the interruption of funding; after the war it was simply not resumed. Subsequent Carnegie Corporation library funding focused on substantial contributions to the

National Register of Historic Places Continuation Sheet

Section numl	ber	<u> </u>	Page	11
CALIFORNIA	CARI	NEGIE	LIBRARIES	5

American Library Association, the Library of Congress, library schools, academic library programs, and studies and conferences in the United States and the United Kingdom.

Controversy over the value of Carnegie's contribution has not entirely abated. Writing in 1968 about the Wisconsin Carnegies, Macleod criticized Carnegie for providing library buildings only, without attempting to influence library policy in areas such as minimum standards in the hiring of librarians or in book selection. He contended that most cities just accepted the building without any sustained commitment to improve library service, and concluded that the course of library development would not have been much different without the Carnegie philanthropy. In a review of the Macleod book, Bobinski asserted that his extensive study of Carnegie libraries nationwide had documented the program's direct impact on public libraries by helping speed their development and growth; indirectly the Carnegie philanthropy stimulated other library benefaction, and the terms requiring adequate city tax for library maintenance led to a more general acceptance of the principle of government funding for public libraries.²¹

b. Carnegie libraries in California

As previously noted, a few California libraries had constructed their own buildings before the beginning of the Carnegie program, including the San Francisco Mercantile Library, Sacramento and Oakland library associations, and libraries in San Pedro, Santa Barbara, and Escondido. However, by 1917, according to Held's studies, a "very large majority" of California public libraries were in their own library buildings. Most of those libraries had survived the years as struggling social libraries, followed by additional years as tax supported city libraries, moving from temporary rooms in a lodge hall to the not always more secure room set aside in City Hall. Approximately one—fourth were new libraries, formed with the expectation of a gift building to launch the project. Philanthropy thus offered security to and stimulated the expension of the public library.22

Between 1886 and 1917 Carnegie donated over \$41 million for 1,679 library buildings in 1,412 communities in the United States. He funded another 830 library buildings were constructed in Canada, the British Isles, South Africa, Rhodesia, India, Mauritius, Australia, New Zealand, and Fiji.

The first Carnegie grants to libraries in California were made in 1899. San Diego was offered \$60,000 in July of that year, followed by Oakland (\$50,000 in Augustf) and Alameda (\$35,000 in October.) The next offer was to Fresno in 1901, and thereafter in every year until 1917 at least one California community learned that its request for a Carnegie library had been approved. Although applications were not accepted after 1917, some buildings were not completed until as late as 1921. In the fewer than twenty years between 1899 and 1917, Carnegie funding contributed to the construction of 142 library buildings in 121 communities



National Register of Historic Places Continuation Sheet

Section number	er <u> </u>	Page	12
CALIFORNIA CA	ARNEGIE	LIBRARIES	

in California, second only to Indiana's 164 buildings in 155 communities. In total funds allocated, California ranked fourth among the states with \$2,776,987. When this figure is applied to the population, California was eleventh, with \$48.9 per 100 population. ²³

The grant amounts listed for San Diego, Oakland and Alameda suggest a higher expenditure per library than came to be the case. In general, earlier libraries were granted larger amounts, though there were exceptions. The smallest grant for a municipal library was \$5000 to Biggs in 1906; In 1914, Sacramento received \$100,000, the highest sum allocated for one California Carnegie.* San Diego's \$60,000 was the second highest. Of the fourteen libraries funded before 1903, only one received \$10,000 and the average allocation for the other thirteen was \$32,000. Beginning in 1903, the sum of \$10,000 appears more frequently, and by the end of the program fifty-six libraries had been granted that amount, with funding for the remaining libraries divided approximately equally above and below.

The majority of the library grants went to small cities; in the larger cities, branch libraries were emphasized.** The largest grant, \$750,000, went to San Francisco, half designated for construction of the main library and half for construction of seven branch libraries. Oakland received \$50,000 toward construction of its main library and, later, \$140,000 for four branches, and Santa Cruz and Santa Monica received additional grants for branch libraries long after construction of main their libraries. Los Angeles received \$190,000 for six branches. Some Carnegie cities "disappeared" and their libraries became branches. East San Jose was a city for only five years before annexation to San Jose, during which time it constructed its Carnegie library. East San Diego also constructed its Carnegie prior to annexation to San Diego. Eagle Rock, Hollywood, San Pedro, and Watts, all cities when their Carnegies were built, were later annexed to Los Angeles and their libraries all became branches of the larger city system.

Additional funds were occasionally granted, especially in the earlier years, for expansion and earthquake repair, but almost never to meet any unexpectedly high costs. Sometimes communities themselves provided extra funds to construct a grander library, or to complete the library as planned even though costs had exceeded original estimates. These variables, not always reported in consistent fashion, lend a degree of uncertainty to statements of the cost of a given library.

Later, smaller grants often went to new towns, or to smaller towns which had previously hesitated to undertake the commitment required for a Carnegie grant, but which later found the

*The exceptional example of San Francisco, funded with its branches, is discussed elsewhere.

**The number of branch libraries in California corresponds fairly closely with the number nationwide. In California, the 142 public libraries were built in 122 cities; 148 of the Carnegies were branches. This compares with a national figure of 168 if New York City's sixty six branches are counted, 128 if they are not.

National Register of Historic Places Continuation Sheet

CALIFO	RNIA C	ARNEGIE	LIBRARIES	S
Section	numbe	er E	_ Page	13

way opened by California legislation permitting library formation within high school districts and special districts. Also, some smaller cities applied for Carnegie grants through the county library system and were established as branch libraries. The three smallest grants, \$2500 each, were for branch libraries in what were in 1915 very small communities in Contra Costa County: Antioch, Concord, and Walnut Creek. Of thirteen grants for \$5000 or less, all to small towns or branch libraries, all but three were granted after 1913.

Site selection, left to the discretion of the towns as an aspect of their obligation to provide the site itself, was sometimes a source of controversy. In most towns with an antecedent social or municipal library located in a retail, civic, or fraternal building, a site in or near the downtown was easily decided upon. San Anselmo, Eureka, Orass Valley, and Hollister are examples. Some town, alternatively, created a "library park," as in Livermore, Exeter, and Orland. A site was sometimes donated or sold at less than market value; frequently, fund raising to meet the partial or full price would dominate the newspaper social pages for months. However, the newspaper, as well as trustee minutes, and sometimes even the Carnegie correspondence, also reveal disputes focused on the motives of the donor of a site, or a debate between rival sites. In the case of branch libraries, decisions even more political, involving decisions between rival factions and neighborhoods. Bertram rarely entered those controversies, the exceptions occasioned by a site, usually a gift, too far from a population center. Van Slyck explores these issues in two chapters entitled "The Beacon in the Slums" and "A Temple in the Park."25 Her example for the former was Oakland and the role of developers in site advocacy. Ultimately two branches were located in established working class neighborhoods, and two in outlying, sparsely settled, new middle-class neighborhoods.

Siting problems highlighted some of the basic divisions about the purpose of the library.* To "help people to help themselves," it needed to be located near those who needed help, including new immigrant populations. In the large cities, many of the most energetic proponents of public libraries, for themselves and for others, were relocating in newly developing residential areas. The cost of lots for branches in large cities posed a substantial problem. San Francisco built its first branch in the just developing Richmond district on a large city-owned lot, and its second in

*Enunciated in the 1852 report of the first Boston Library Board of Trustees was the concept of the free public library as providing people with the means to formulate their political ideas independently. To that end, the most popular works of fiction were to be provided to attract readers to the library, and the library should be located where fully accessible to all. It accommodated the goal of assimilation of immigrants, and was seen as a counter to "dangerous" forces seeking to organize working classes, and so is seen by some as an exercise in social control. ²⁶ Also enunciated in the Boston statement, but then as now occupying a secondary role, was the public library as a resource for scholars. The relative emphasis given to meeting the needs of the several library user populations is still the subject of date.

National Register of Historic Places Continuation Sheet

Section numb	er <u> </u>	Page	14
CALIFORNIA (CARNEGIE	LIBRARIES	

its most populous district, the Mission, paying \$12,000 for property 117'x60'. Like Oakland, San Francisco divided its Carnegies, albeit somewhat unequally, between its oldest and most populous areas (Mission and Noe Yalley), an area of predominantly Italian and other foreign populations (North Beach, now Chinatown), and its wealthier and newer areas (Golden Gate Yalley, Presidio, Richmond, and Sunset).

Geographical locations were diverse, ranging from Alturas, Yreka, Eureka, and Ferndale in the north, to Calexico at the Mexican border. There were clusters, especially near Los Angeles and around San Francisco Bay, but Carnegies were located in thirty-eight of the fifty counties. There were twenty-one in Los Angeles County, ten in Alameda County, eight in San Francisco County, six in Tulare County. Seven counties had five Carnegie libraries and twelve counties had just one. California counties in which no Carnegie was built were Amador, Calaveras, Del Norte, El Dorado, Inyo, Kern, Lassen, Mariposa, Sierra, Sutter, Tuolumne, and Yuba. In Yuba County, Marysville was the only incorporated city during the period of Carnegie philanthropy and already had its own building. In Kern County, the only city besides Bakersfield was Tehachipi with a population of just 385. There was no incorporated town in Calaveras County and in each of the other counties there was just one incorporated town, very small.

c. Carnegie-funded academic libraries in California

In addition to public library buildings, Carnegie funded more than one hundred college and university libraries. Carnegie library contributions to educational institutions began as early as 1900 with funding of a \$32,000 library building at Grove City College in Pennsylvania, and a \$20,000 building at Tuskegee Institute in Alabama. Most building grants were given between 1900 and 1906, though a few were granted as late as 1915, and in several cases funding that had begun earlier was continued into the 1920's. The number of educational institutions which received grants for library development, mostly for books, exceeded the number receiving library buildings, but the \$4.2 million for buildings was almost double the total given for library development. In California, Carnegie funded library buildings at Pomona College and at Mills College.24

Pomona College was offered \$40,000 in 1905, on the condition that the college raise another \$40,000 in new endowment to provide for its maintenance. After a successful fundraising campaign, the cornerstone was laid in 1906. The design by F.P. Burnham called for reinforced concrete. The collapse of a reinforced concrete hotel in Long Beach resulted in last minute revision of specifications; the substantial added cost of the building was borne by the college. The library opened in 1908 and served as a library until 1953 when the interior was remodelled to house the departments of economics, government, sociology, education, and oriental affairs; additional interior remodelling and exterior repair took place in 1968.

National Register of Historic Places Continuation Sheet

Section number	F	Page	15
Occilon number		. , agc <u> </u>	

The early days of the pre-Carnegie Pomona College library were similar to those of many California community libraries. The nucleus of the collection was the 1889 gift of a personal library, and reading room space was provided in the YWCA alcove of one of the college buildings. Subsequently the collection was moved twice, occupying space in classroom buildings until completion of the Carnegie.

The college was asked to provide the same information as were towns; because there was no municipality they emphasized their endowment and the solid character of the college trustees, "that body being composed of some of the strongest business men in Southern California." Carnegie and Bertram may also have been persuaded by the fact that the college library was open to the residents of Claremont, which at the time of application was unincorporated. Also, the proposed Carnegie location was a public park donated by the town to the college "on condition that the college library be free for the town and no other building be placed on it."27

Mills College was granted \$20,000 in 1905, and the Margaret Carnegie Library was dedicated November 17, 1906, its original dedication date of May 5, 1906 having been postponed because of the earthquake. The building was named for the daughter of Andrew Carnegie. Designed by Julia Morgan, it was the only California Carnegie building designed by by that noted architect. The senior gift of the Class of 1906 was the Panthenon frieze surrounding the wall of the vestibule. Located on a prominent campus site between the administration building and the camponile, the building still serves as college library, although considerably expanded by addition of a separate wing.

d. "Non-Carnegie" libraries: Other Philanthropists, and Towns that did not build Carnegies.

Local library philanthropists predated Carnegie in California, although Carnegie's early library giving elsewhere may have influenced the donors' decisions. In Stockton, two separate benefactors, in 1883 and 1891, left money for a library building. The Smiley brothers of Redlands were active sponsors of their library even before donating land and funds for a building completed in 1898; in 1906 they contributed additional funds for a new wing. The family of Truxton Beale in Bakersfield donated a library in his honor in 1899. Some gifts more contemporary with Carnegie's California library benefaction were in Marysville, Napa, Oroville, Red Bluff, and Modesto. Red Bluff and Modesto both applied for and were offered Carnegie funding, but it was declined presumably when the local philanthropy materialized. Oroville later applied for Carnegie funding and it was granted.

Other larger cities which did not apply for Carnegie funding include Pasadena and Santa Clara. The library association together with the city funded the Pasadena library before 1900. In Santa Clara, the matter of starting a library or applying for a Carnegie grant was the subject of

National Register of Historic Places Continuation Sheet

Section	numb	er E	Page	16
CALIFO	RNIA	CARNEGI	E LIBRARIES	S

debate over a period of years, with the newspapers listing names and amounts as other cities received grants. It was estimated that Santa Clara would be eligible for \$10,000. In response, the President of the Board of Trustees wrote in his 1902-1903 report:

The Library proposition crops up yearly. It is not considered the proper caper by the Board of Trustees to invite Mr. Carnegie to invest his money in a library building in Santa Clara when the Town possesses no books to fill the shelves. . But the physical impossibility of raising the amount of money per annum which Mr. Carnegie demands, when the provisions of our charter do not allow us to levy a tax in excess of three cents for library purposes, presents itself. . .At last year's assessment basis, we could ask Mr. Carnegie for an appropriation of less than \$4,500...an amount entirely inadequate.²⁸

A short while later, the Santa Clara News published a telegram purportly from Carnegie:

Editor News, Santa Clara, Cal.--I regret that you are unable to raise \$1000 per annum for maintenance of library. I fully realize the great hardship it would be for your people were their taxes to be raised ever so little while the prune market is so very dull. I would gladly endow the library were it not that this would cause jealousy in the other places where I have established libraries. I have been spending sleepless nights trying to think of some way in which the library could be maintained without being any or much expense to your citizens. Will not some public spirited business man perform the duties of Town Treasurer without the salary, leaving the \$800 to go towards the support of the library. If there is any one in your town looking for a job, he might be appointed librarian and receive the \$800 for his services. If he had any spare time he could act as Town Treasurer also (gratis). This would leave but \$200 to be raised, which amount might be raised by a high license on the telegraph and telephone companies and on dogs. Rather than my plans should be frustrated, if you cannot find anyone willing to act as Librarian and Treasurer I would be willing to undertake the arduous task myself if you you can find some place for us to live until the new hotel is built.29